

Greenhouses

and Greenhouse Supplies





greenhouse Megastore.com



Rion, Riga, Sunshine, Victorian, B.C. Greenhouses, Janssens, Snap-Glas, English Classic, Flowerhouse, and more... Pots, flats, containers, soil, fertilizer, heating, cooling, benches, irrigation, misting, shade cloth, and more...



The People Who Know Greenhouses™

Returns - 100% Guarantee

You may return new, unopened items shipped from IGC's warehouse within 30 days of delivery for a full refund.

About Us

Since 1993, International Greenhouse Company has offered a wide range of commercial quality horticultural products and supplies at the lowest prices for hobby, commercial and institutional growers. When you buy from the GreenhouseMEGAstore, you can be assured of our commitment to:

Quality Products - We are pleased to offer only the highest quality horticultural products and supplies.

Value - Low overhead allows us to offer the best possible pricing.

Service - You will be pleasantly surprised to find a real "live" person answering your call.

Knowledge - For many of our competitors, greenhouses are nothing more than a side line in addition to hot tubs, gazebos and other outdoor living products. When you purchase a greenhouse, equipment or supplies from IGC, you have partnered with *the people who know greenhouses*™.

Payment Options











We accept Visa, Mastercard, Discover and American Express. We also accept payment through PayPal, company checks, personal checks and money orders. Sorry, no COD's.

We can provide **financing** to qualified customers and business customers on orders over \$1500.

We will accept **Purchase Orders** from government agencies and non-profit learning institutions such as Colleges, Universities and local School Districts. The order must be an official Purchase Order issued by the purchasing department.

Gift Certificates - Great gift idea. We can deliver by mail or email.

Table of Contents

- 3 Commercial Greenhouses
- 15 Hobby Greenhouses
- 29 Coverings
- 33 Cooling Equipment
- 35 Heating Equipment
- 37 Equipment
- 42 Containers
- 46 Supplies

Ordering Options

Order online 24-7

www.greenhousemegastore.com

Order by phone

1-888-281-9337 (Toll Free)

Mon - Fri, 7:00 am to 5:00 pm Central Time

Information

Fax: 1-217-443-0611 **Email:** help@igcusa.com

Corporate Office:

1644 Georgetown Road Danville, IL 61832 USA

Catalog Pricing - All prices in this catalog are subject to change without notice.

Commercial Greenhouses



IGC Will Help You Plan

A lot goes into planning a commercial greenhouse. Choosing the site, style, size, covering, heating and cooling systems is just the beginning. Designing the greenhouse to suit your needs requires careful thought. Obtaining approvals and funding may take patience and persistence. And when you have to watch every penny, it can all be quite a balancing act.

We Understand Budget

We appreciate how tight a budget can be. IGC will work with you to get the most out of every penny. In the design phase, we will suggest every way to save money without compromising functionality.

User-Friendly Design

A well-designed commercial green-house accommodates the needs of the business or institution it is made for. We design our structures to fit your specific needs. For example, by choosing the right equipment, IGC's experienced team can partition the greenhouse for multiple uses. Replicate different types of climates in different areas of the greenhouse.

Turnkey Installation

Building a greenhouse requires the coordination of many experts to prepare the site, build the structure, install the plumbing and electrical, and put in the fixtures. By hiring IGC for the complete installation, you'll actually save money. Most of our customers save at least 10% by taking advantage of our turnkey service and avoid a lot of headaches, too.

Fixed Construction Price

Construction is always based on a fixed-price contract. You're never hit with unwelcome surprises on the final invoice. If you want to add anything along the way, we'll make sure we have your approval on cost.

Responsive Service

From design through construction, we're here to support you. IGC will assist you in assessing your needs depending on geographical location, intended uses, number of structures, crop sizes, and more. Our turnkey experience is beneficial in guiding you through the entire process. Whether you only purchase structures and accessories or a full turnkey package, IGC is there for you.

This brochure shows our most popular structures. To find out how we can help you with your specific needs, we invite you to give us a call at 888-281-9337 or visit us online at www.igcusa.com.

There are three ways we can help you right away:

[1] Go to www.igcusa.com and click on the Quick Quote button to receive an email quote. Or call 1-888-281-9337 and request a sales representative to help you with a commercial structure.

With a few simple questions, we can help you determine which greenhouse best fits your intended uses and budget. And we can show how to cut costs in ways you might not have considered.

Once we determine your needs, we will supply you with a quote that includes the cost of the greenhouse with or without construction.

Completed Projects:

- >>> Concordia Resort
 St. John, Virgin Islands
- Nissan Technical Center
 Stanfield, Arizona
- >> City Of Ulysses Ulysses, Kansas
- >> City Of Wasilla Wasilla, Alaska
- Nocky Mountain Native Plants
 Rifle, Colorado
- >> Agro Land & Cattle Co. Upton, Kentucky
- ▶ Rocky Ridge Organic Farms Rocky Ridge, Utah
- >> California State Prison Corcoran, Ca
- **▶ PLUS more...** for references contact us at 1-888-281-9337

Order online 24-7

or call toll-free

1-888-281-9337

for a sales representative

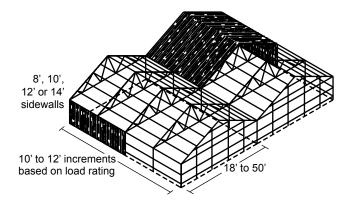
M-F 7am to 5pm central

Gable Series



Conley's Gable Series

The Conley's Gable Series greenhouse is available in multiple sizes and can be covered with polyethylene or rigid coverings. The galvanized steel frame features rollformed trusses and purlins for superior structural integrity. This greenhouse can be easily adapted to add a head house for storage or shipping. Perfect for all kinds of commercial, growing, or retail applications.



All Conley's greenhouses feature rollformed steel. Each truss assembly is made from one rollformed component, no splices required, between peak to gutter connection.

This greenhouse is engineered in accordance with Uniform Building Codes for almost any wind or snow load ratings. Stamped engineered plans can be provided at an extra cost. All galvanized steel frame insures maximum strength and life. Lexan polycarbonate covering is UV resistant with a 10 year discoloration warranty.

This structure is available in several sizes and can be equipped to meet your growing needs. A sample package price is shown. For custom quotes call 1-888-281-9337 or use the Quick Quote form in the Commercial Greenhouse section on our website.







Conley's Gable Series Features

► Widths: 18' to 50' Length: 24' to 300'

Sidewalls: 8', 10', 12', or 14'

- Superior rollformed steel trusses & purlins. All framing members pre-punched and pre-cut. | Condensate control features are built in.
- Optional coverings: polyethylene film, single layer corrugated, or multi-wall polycarbonate
- ➤ Equipment available to fully automate this structure

Gable Series Package



- 24' x 48' steel frame
- 8mm hi-clarity twin wall polycarbonate covering
- (1) 6' x 6'8" double door and (1) 3' x 6'8" single door
- (2) galvanized steel exhaust fans with slope-wall housing, guard & shutter
- (3) motorized inlet shutters
- (1) Growmate automated greenhouse controller with two stages of heating and three stages of cooling
- (1) Modine PDP gas fired unit heater natural gas or propane
- (2) horizontal air flow fans
- Assembly instructions and wiring diagram

Model Name	Model #	Dimensions	Price
Gable Series Package	CG-TP-SN	W 24' x L 48' with 8' Sidewalls	\$21,500

Arch Series



Conley's Gothic Arch Series

Conley's Gothic Arch Series greenhouse is available in multiple sizes and is ready to be finished with polyethylene or rigid coverings. Conley's rollformed galvanized steel frame, trusses and purlins for superior structural integrity. The gothic arched roof is attractive and effective for shedding heavy snow loads.

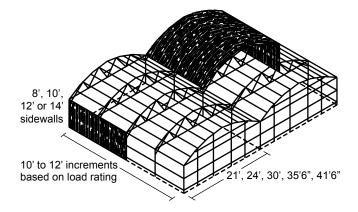






Conley's Arch Series Features

- Widths: from 21' to 41' 6" Length: 24' to 300' Sidewalls: 8', 10', 12', or 14'
- Superior rollformed steel trusses & purlins. All framing members pre-punched and pre-cut. Condensate control features are built in.
- Optional coverings: polyethylene film, single layer corrugated, or multi-wall polycarbonate
- ➤ Equipment available to fully automate this structure



All Conley's greenhouses feature rollformed steel. Each truss assembly is made from one rollformed component, no splices required, between peak to gutter connection.

This greenhouse is engineered in accordance with Uniform Building Codes for almost any wind or snow load ratings. Stamped engineered plans can be provided at an extra cost. All galvanized steel frame insures maximum strength and life. Lexan polycarbonate covering is UV resistant with a 10 year discoloration warranty.

This structure is available in several sizes and can be equipped to meet your growing needs. A sample package price is shown. For custom quotes call 1-888-281-9337 or use the Quick Quote form in the Commercial Greenhouse section on our website.

Arch Series Package



- 24' x 48' steel frame
- 8mm hi-clarity twin wall polycarbonate covering
- (1) 6' x 6'8" double door and (1) 3' x 6'8" single door
- (2) galvanized steel exhaust fans with slope-wall housing, guard & shutter
- (3) motorized inlet shutters
- (1) Growmate automated greenhouse controller with two stages of heating and three stages of cooling
- (2) Modine PDP gas fired unit heater *natural gas or* propane
- (2) horizontal air flow fans
- Assembly instructions and wiring diagram

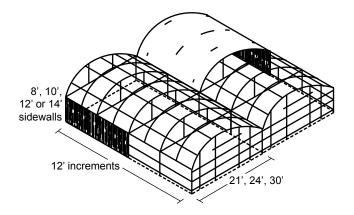
Model Name	Model #	Dimensions	Price
Arch Series Package	CG-TP-SN	W 24' x L 48' with 8' Sidewalls	\$21,500

Super Star Series



Conley's Super Star Series

The Conley's Super Star greenhouse is an inexpensive, light loaded poly greenhouse that is specifically designed for large scale production. The Super Star is available in multiple sizes and ready to be finished with all polyethylene or a combination of poly and rigid coverings.



All Conley's greenhouses feature rollformed steel. Each truss assembly is made from one rollformed component, no splices required, between peak to gutter connection.

This greenhouse is engineered in accordance with Uniform Building Codes for almost any wind or snow load ratings. Stamped engineered plans can be provided at an extra cost. All galvanized steel frame insures maximum strength and life. greenhouses with a combination covering of polyethylene film and corrugated polycarbonate.

This structure is available in several sizes and can be equipped to meet your growing needs. For prices call 1-888-281-9337 or visit the Commercial Greenhouse section on our website where you can view fixed prices or use our online Quick Quote form.





Conley's Super Star Series Features

- Widths: 10 lb load: 21' or 30' 20-30 lb load: 24' Length: 24' to 300' Sidewalls: 8', 10', 12', or 14'
- Superior rollformed steel trusses & purlins. All framing members pre-punched and pre-cut. Condensate control features are built in.
- Optional coverings: polyethylene film, single layer corrugated, or multi-wall polycarbonate
- ➤ Equipment available to fully automate this structure

Why buy a Super Star?

Conley's Super Star Series greenhouse is the best choice when you need something more than your average cold frame. The Super Star can be designed with up to 14' high sidewalls and can be gutter-connected to create a huge, inexpensive growing area. But that's not all. The Super Star greenhouse can be engineered to meet very specific load specifications. It really is the "superstar" of all cold frames and will outshine anything else you can find in its class.

Commercial Greenhouse

Assembly Options

- **1.** Use IGC's experienced greenhouse construction team to assemble the greenhouse and install all working components.
- **2.** Use a local contractor to erect the structure. Components supplied are pre-cut and drilled. Step-by-step installation instructions are included. IGC provides online and telephone support to answer any questions you may have.
- **3.** A combination of (1) and (2). IGC can begin the project by setting the column posts and your contractor can complete the rest of the structure with IGC supervision.

For information on how best to plan your greenhouse assembly and construction prices, call us toll-free at 1-888-281-9337.

Ranger Series



Conley's Ranger Series

The Conley's Ranger Series greenhouse has a 30' wide galvanized steel frame with rollformed trusses and purlins for superior structural integrity. It is available in multiple lengths and can be covered with polyethylene or rigid coverings. Standard sidewalls are 4' tall with a 14' tall gothic arched roof.

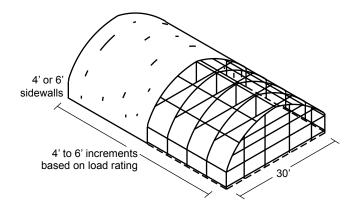


Conley's Ranger Series Features

- ► Width: 30' Length: 24' to 300' Sidewall Height: 4' or 6'
- Superior rollformed steel trusses & purlins.
 All framing members pre-punched and pre-cut.
 Condensate control features are built in.



- Optional coverings: polyethylene film, single layer corrugated, or multi-wall polycarbonate
- ➤ Equipment available to fully automate this structure



All Conley's greenhouses feature rollformed steel. Each truss assembly is made from one rollformed component, no splices required, between peak to gutter connection.

This greenhouse is engineered in accordance with Uniform Building Codes for almost any wind or snow load ratings. Stamped engineered plans can be provided at an extra cost. All galvanized steel frame insures maximum strength and life. Lexan polycarbonate covering is UV resistant with a 10 year discoloration warranty.

This structure is available in several sizes and can be equipped to meet your growing needs. A sample package price is shown. For custom quotes call 1-888-281-9337 or use the Quick Quote form in the Commercial Greenhouse section on our website.

Ranger Series Package



- 30' x 48' steel frame with 4' sidewalls
- 8mm hi-clarity twin wall polycarbonate covering
- (1) 3' x 6'8" single door
- (2) galvanized steel exhaust fans with slope-wall housing, guard & shutter
- (3) motorized inlet shutters
- (1) heating thermostat and (1) two stage cooling stat
- (1) Modine PD200 gas fired unit heater natural gas or propane
- (2) horizontal air flow fans
- Assembly instructions and wiring diagram

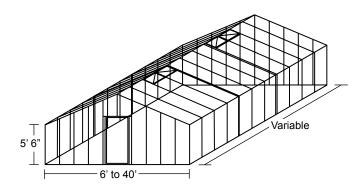
Model Name	Model #	Dimensions	Price
Northern Starter Package	CGH-SPN	W 30' x L 48' with 4' Sidewalls	\$19,995

Glass Greenhouse



Glass Greenhouse

IGC's Glass Greenhouses feature heavy duty aluminum frames with panels of 1/8" clear tempered glass. These sturdy, long-lasting greenhouses build easily on a foundation or existing slab. Aluminum extrusions have a baked-on enamel finish to match existing architecture. The drawing shown features only one of our many models. Multiple sizes and styles are available.



IGC glass greenhouses are also available with a curved eave and can be made to build on a knee-wall or glass to ground. Available in bronze, green or white. All IGC Glass Greenhouses are engineered to meet 80 mph wind and 30 pound live load per the UBC Building Code. For an additional expense, your structure can be designed to meet any building code requirements for live and/or wind load. Call IGC customer service for pricing on any custom requirements.

This structure is available in several sizes and can be equipped to meet your growing needs. A sample package price is shown. For custom quotes call 1-888-281-9337 or use the Quick Quote form in the Commercial Greenhouse section on our website.







Freestanding Glass Features

- ➤ Width: 6' to 40' Length: Variable
- ▶ Extruded aluminum mill finish frame. 5/12 (23 degree) roof slope. All framing members pre-drilled and pre-cut. Steel fasteners used at all connections. Baked-on powder-coated enamel in green, bronze or white finish.
- ▶ 1/8" (3mm) tempered glazing to ground or on a knee-wall. Double glass available.
- ➤ Equipment available to fully automate this structure



Available with Curved Eave



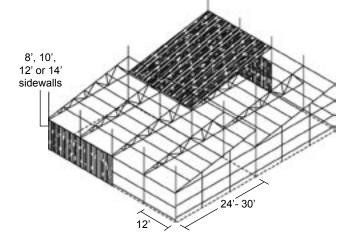
Glass greenhouses from International Greenhouse Company are structurally designed and engineered on a per project basis. Our glass structures can also be designed with a curved-eave and optional covering choices. Double glass panels are also available or even multi-wall polycarbonate for these load-rated aluminum frame structures. All our glass greenhouses can be built ground-to-ground or on a knee-wall. Includes pre-cut and drilled components with assembly instructions.

Free Air Series



Conley's Free Air Series

Conley's Free Air Series greenhouse features a strong rollformed galvanized steel frame that is designed for optional roll up walls with retractable overhead shade systems. This greenhouse is made to utilize natural ventilation to its maximum potential. You can get extended columns for the overhead shade system.



All Conley's greenhouses feature rollformed steel. Each truss assembly is made from one rollformed component, no splices required, between peak to gutter connection.

This greenhouse is engineered to meet a standard 10 lb live load at 70 mph or 110 mph wind (exposure "B") per the international building code. Stamped engineered plans can be provided at an extra cost. All galvanized steel frame insures maximum strength and life. Optional shade system and roll-up curtains available for all sizes.

This structure is available in several sizes and can be equipped to meet your growing needs. For prices call 1-888-281-9337 or visit the Commercial Greenhouse section on our website where you can view fixed prices or use our online Quick Quote form.





Conley's Free Air Series Features

- Widths: from 24' to 30' Length: 24' to 300' Sidewalls: 8', 10', 12', or 14'
- Superior rollformed steel trusses and purlins. All framing members pre-punched and pre-cut. Condensate control features are built in
- Cover with polyethylene or polycarbonate
- ➤ Equipment available to fully automate this structure

Why buy a Free Air?

Conley's Free Air Series 4000 has a proven track record for consistently harnessing "natural ventilation" to its maximum potential even in "hard to grow in" warm weather climates. Optional roll up walls and retractable overhead shade systems can be fully automated to provide hands off operation when you most need it. The optional shade structure features a heavyduty rack & pinion system with an internal limit and secondary safety switches. The roll-up curtain system includes an aluminum drive shaft for extended service.

Commercial Greenhouse

Assembly Options

- **1.** Use IGC's experienced greenhouse construction team to assemble the greenhouse and install all working components.
- **2.** Use a local contractor to erect the structure. Components supplied are pre-cut and drilled. Step-by-step installation instructions are included. IGC provides online and telephone support to answer any questions you may have.
- **3.** A combination of (1) and (2). IGC can begin the project by setting the column posts and your contractor can complete the rest of the structure with IGC supervision.

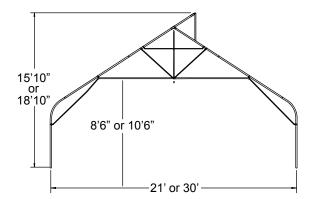
For information on how best to plan your greenhouse assembly and construction prices, call us toll-free at 1-888-281-9337.

Ventmaster Series

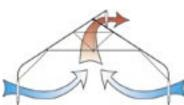


Ventmaster Series

With the integrated Poly-Vent® natural ventilation system on both sidewalls and ridge vent, the XA-Series will provide your plants with all the fresh air they need. Built tough with heavy-duty galvanized steel tubing, the XA-Series is available in 21' or 30' widths as either freestanding or gutter connected. Customize with covering of your choice.



The Ventmaster Series features thermostatically controlled Poly-Vent ridge and side vents for maximum ventilation. Poly-Vent XA-210/300 Series Greenhouses are engineered



to meet 70 mph wind and 10 pound live load per the UBC Building Code. Call IGC customer service for pricing on any custom requirements.

This structure is available in several sizes and can be equipped to meet your growing needs. A sample package price is shown. For custom quotes call 1-888-281-9337 or use the Quick Quote form in the Commercial Greenhouse section on our website.







Ventmaster Series Features

- ➤ Freestanding or gutter connected greenhouse features sturdy 2" - 14 ga. galvanized steel frame
- ▶ 30 Series Width: 21' Length: 18' + 6' sections 40 Series - Width: 30' Length: 24' + 4' sections
- Thermostatically controlled side ventilation along both sidewalls and ridge vent
- Choice of coverings

Ventmaster 30 Package



- 30' x 48' 2" o.d. 14 gauge galvanized steel frame
- Poly-Vent III side vents with 2-stage thermostats
- Poly-Vent II ridge vents with 2-stage thermostats
- Structured sheeting under side ventilation
- Double poly roof and end walls with inflation kit
- Wiggle-Wire poly fastener system
- Two 3'-0" x 6'-8" sliding or swinging doors
- Components supplied pre-cut and drilled for easy bolt together assembly.
- Installation instructions included.

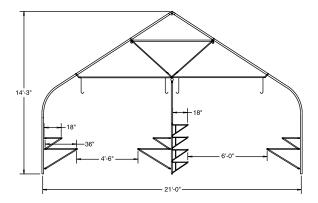
Model Name	Model #	Dimensions	Price
Ventmaster-30 Package	CG-XA3048P	W 30' x L 48'x H 18'10"	\$10,995

Retail-Mart Series



Retail-Mart Series

The Retail Mart is a heavy-duty, galvanized steel greenhouse that contains built-in side and center benching brackets to hold plants and supplies. Each bay also includes four runs of hanging basket purlins. These high capacity built-in displays provide more benching area than standard block & plank with plenty of room to walk between.



The Retail Mart is designed to easily erect multiple, gutter connected units to make it ideal for future expansion. All Retail-Mart Greenhouses are engineered to meet 70 mph wind and 10 pound live load per the UBC Building Code. For an additional expense, your structure can be designed to meet any building code requirements for live and/or wind load. Call IGC customer service for pricing on any custom requirements.

This structure is available in several sizes and can be equipped to meet your growing needs. For prices call 1-888-281-9337 or visit the Commercial Greenhouse section on our website where you can view fixed prices or use our online Quick Quote form.







Retail-Mart Series Features

- ▶ Freestanding greenhouse with built-in benches
- ➤ Width: 21'x Length: starts at 18' with 6' increments
- Sturdy galvanized steel frame with 8mm twin wall polycarbonate on roof, sidewalls & endwalls
- Integrated display benching system; integrated hanging basket purlins; and slideside ventilation along both sidewalls

Retail-Mart Package



- 2" o.d. 14 gauge galvanized steel frame
- 8mm hi-clarity twin wall polycarbonate covering
- Integrated display bench system
- Integrated hanging basket purlins
- Slide-side ventilation
- Choice of hold down system, ground stakes or concrete anchor bolts
- Choice of double sliding or swinging doors
- Components supplied pre-cut and drilled for easy bolt together assembly. Installation instructions included.

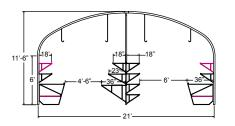
Model Name	Model #	Dimensions	Price
Retail-Mart Package	CG-TP-SM-212410	W 21' x L 24'x H 14'3"	\$9,975

Garden-Mart Series



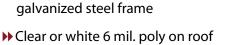
Garden-Mart Series

The Garden-Mart greenhouse is designed to be a modular, lowcost, and movable sales building for added spring plant sales. Our most popular selling model has been engineered for superior strength, easy future expansion and simplified set-up. Choose options to suit your specific needs.









and endwalls with polycarbonate

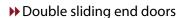
>> Sturdy modular, 2" o.d. 14 gauge

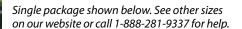
Garden-Mart Greenhouse

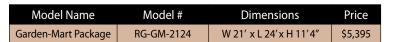
▶ Width: 21'x Length: from 24'-96' in 6' increments



▶ Integrated display benching system; integrated hanging basket purlins; and slide-side ventilation on polycarbonate sidewalls








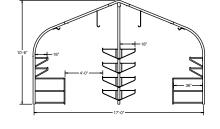
sidewalls

Bench-Mart Series



Bench-Mart Series

The Bench-Mart is a modular, galvanized steel/poly greenhouse that contains built-in side and center benching brackets to hold plants and supplies. Each bay also includes four runs of hanging basket purlins. It doesn't require a foundation making it easy to move and is the ideal seasonal structure.



Bench-Mart Greenhouse



Sturdy modular, 1.66" o.d. 16

▶ Width: 17'x Length: from

24'-96' in 6' increments



gauge galvanized steel frame Clear or white 6 mil. poly on roof and endwalls with polycarbonate



▶ Integrated display benching system; integrated hanging basket purlins; and slide-side ventilation on polycarbonate sidewalls



Double sliding end doors

Single package shown below. See other sizes on our website or call 1-888-281-9337 for help.

Model Name Model #		Dimensions	Price
Bench-Mart Package	RG-BM-1724	W 17' x L 24'x H 10'6"	\$5,701

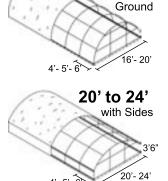
sidewalls

Conley's Cold Frames



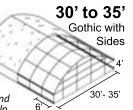
Conley's Cold Frames

All Conley's cold frame structures feature rugged commercial steel frames that include arches, purlins, bracing, hardware and instructions. Widths are standard and lengths are variable with either 6' or 4' centers. Conley's cold frames are designed for single poly or double poly roof covering. Endwall structures and covering material are optional. Build or purchase your own end walls or choose a cold frame package that includes everything you need.



16' to 20'

Ground to



Prices shown with 6' centers. Available with 4' centers and other sizes. Visit our website or call 1-888-281-9337 for help.

Model Name	Model #	Dimensions	Price
16'x 24' G to G	CF-16-624	W16' x L36' - grd to grd - 6' cntrs	\$336
16' x 36' G to G	CF-16-636	W16' x L36' - grd to grd - 6' cntrs	\$468
20' x 24' G to G	CF-20-624	W20' x L24' - grd to grd - 6' cntrs	\$431
20' x 36' G to G	CF-20-636	W20' x L36' - grd to grd - 6' cntrs	\$605
20' x 48' G to G	CF-20-648	W20' x L48' - grd to grd - 6' cntrs	\$779
20'x 36' sidewalls	CF-203-636	W20' x L36' - 3'6" sides - 6' centers	\$843
20'x 48' sidewalls	CF-203-648	W20' x L48' - 3'6" sides - 6' centers	\$1082
24'x 36' sidewalls	CF-243-636	W24' x L36' - 3'6" sides - 6' centers	\$901
24'x 48' sidewalls	CF-243-648	W24' x L48' - 3'6" sides - 6' centers	\$1202
24'x 60' sidewalls	CF-243-660	W24' x L60' - 3'6" sides - 6' centers	\$1468
30'x 36' sidewalls	CF-303-636	W30' x L36' - 3'6" sides - 6' centers	\$2011
30'x 48' sidewalls	CF-303-648	W30' x L48' - 3'6" sides - 6' centers	\$2582
30'x 60' sidewalls	CF-303-660	W30' x L60' - 3'6" sides - 6' centers	\$3035
30'x 72' sidewalls	CF-303-672	W30' x L72' - 3'6" sides - 6' centers	\$3585
35'x 48' sidewalls	CF-353-648	W35' x L48' - 3'6" sides - 6' centers	\$2638
35'x 60' sidewalls	CF-353-660	W35' x L60' - 3'6" sides - 6' centers	\$3221
35'x 72' sidewalls	CF-353-672	W35' x L72' - 3'6" sides - 6' centers	\$3804
35'x 96' sidewalls	CF-353-696	W35' x L96' - 3'6" sides - 6' centers	\$4970



Ground-to-Ground Cold Frame

- Width: 16' or 20'→ Height: 7'6" or 10'
- → Arches: (2) piece arch, 5" rollform galvanized steel. 6' or 4' center to center
- → (1) run 5" rollform galvanized steel under peak. (2 to 4) runs 3" rollform under arch



Cold Frames with Sidewalls

- → Width: 20' or 24'
- ▶ Height: 8'6" or 9'
- ➤ Arches: (2) piece arch, 5" rollform galvanized steel. 6' or 4' center to center
- → (1) run 5" rollform galvanized steel under peak. (2) runs 3" rollform under arch



Cold Frames with Gothic Arch

- → Width: 16′, 20′, 24′, 30′, or 35′
- → Height: 7'6" or 10'
- → Arches: (2) piece arch, 5" rollform galvanized steel. 6' or 4' center to center
- → (1) run 5" rollform galvanized steel under peak. (2 to 4) runs 3" rollform under arch

Conley's Cold Frame Package



Our Conley's Cold Frame Packages come equipped with everything you need to create an ideal growing environment. Complete with assembly instructions and electrical wiring diagram showing details of all equipment connections.

- Galvanized steel structure 20'x 36' or 20'x 48'
- Poly covering for roof & sidewalls Polycarbonate endwalls
- (1) Inflator fan with mounting bracket and 3' hose
- Complete Aluminum Tube Lock fastening system for poly
- (1) 3' x 6'-8" storm door
- (2) Exhaust Fans and (3) Motorized Inlet Shutters
- (1) Heating Thermostat and (1) Two Stage Cooling Stat
- (1) Modine HD100 High Efficiency Unit Heater (NG or LP)

Model Name	Model #	Dimensions	Price
20 x 36 Cold-Frame Package	CF-360-PKG	W 20' x L 36'x H 8'6"	\$5,850
20 x 48 Cold-Frame Package	CF-480-PKG	W 20' x L 48'x H 8'6"	\$6,195

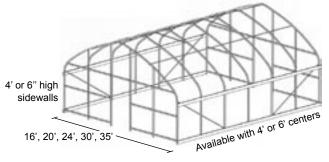
Windjammer Cold Frames





Windjammer Cold Frames

The Windjammer is the only 16' to 35' wide cold frame on the market offering either 4' or 6' sidewalls. This galvanized steel structure offers basic protection for crops and plants and is designed for single or double poly roof covering. Frame price includes arches, purlins, bracing, hardware and instructions.



Prices shown with 4' sidewalls and 6' centers (6' sidewalls, 4' centers, and additional sizes ava					
Model Name	Model #	Dimensions	Price		
16' x 36' Windjammer	CF-WJ16-636	W16' x L36' - 4'sw - 6' centers	\$1265		
16' x 48' Windjammer	CF-WJ16-648	W16' x L48' - 4'sw - 6' centers	\$1585		
20' x 36' Windjammer	CF-WJ20-636	W20' x L36' - 4'sw - 6' centers	\$1385		
20' x 48' Windjammer	CF-WJ20-648	W20' x L48' - 4'sw - 6' centers	\$1740		
20' x 60' Windjammer	CF-WJ20-660	W20' x L60' - 4'sw - 6' centers	\$2099		
24' x 36' Windjammer	CF-WJ24-636	W24' x L36' - 4'sw - 6' centers	\$1486		
24' x 48' Windjammer	CF-WJ24-648	W24' x L48' - 4'sw - 6' centers	\$1835		
24' x 60' Windjammer	CF-WJ24-660	W24' x L60' - 4'sw - 6' centers	\$2185		
30' x 36' Windjammer	CF-WJ30-636	W30' x L36' - 4'sw - 6' centers	\$1676		
30' x 48' Windjammer	CF-WJ30-648	W30' x L48' - 4'sw - 6' centers	\$2120		
30' x 60' Windjammer	CF-WJ30-660	W30' x L60' - 4'sw - 6' centers	\$2563		
30' x 72' Windjammer	CF-WJ30-672	W30' x L72' - 4'sw - 6' centers	\$2999		
35' x 48' Windjammer	CF-WJ35-646	W35' x L48' - 4'sw - 6' centers	\$2755		
35' x 60' Windjammer	CF-WJ35-660	W35' x L60' - 4'sw - 6' centers	\$3296		
35' x 72' Windjammer	CF-WJ35-672	W35' x L72' - 4'sw - 6' centers	\$3840		
35' x 96' Windjammer	CF-WJ35-696	W35' x L96' - 4'sw - 6' centers	\$4705		



Freestanding Windjammer Features

>> Width: 16', 20', 24', 30', 35' Length: 36', 48', 60', 72', 84', or 96' with any width




- >> Sidewall: 4' (standard) or 6' (optional)
- Arch: (3) piece arch, 2" square galvanized steel



- Purlins: (1) run under peak. (2) runs under arch
- >> Each model is designed for single poly or double poly roof covering and includes pre-cut and punched components for easy bolt-together assembly.
- ▶ Optional roll-down sidewalls







Hobby Greenhouses from IGC

GREENHOUSE	NAME	PRICE	BASE	FRAME	COVERING	ASSEMBLY	WARRANTY
	Victorian Glass Greenhouse	\$\$\$\$	6" high foundation frame included	Painted Aluminum	Tempered glass or optional polycarbonate	Moderate	15 yrs
	Cape Cod Glass Greenhouse	\$\$\$\$	Concrete Slab	Painted Aluminum	Tempered glass or optional polycarbonate	Moderate	Frame Lifetime Covering 10 yrs
	Traditional Glass Greenhouse	\$\$\$\$	Concrete Slab	Painted Aluminum	Tempered glass or optional polycarbonate	Moderate	Frame Lifetime Covering 10 yrs
	Orangerie Glass Greenhouse	\$\$\$\$	Concrete Slab	Painted Aluminum	4mm tempered glass	Moderate	Frame 15 yrs
	Pacific Glass Greenhouse	\$\$\$\$	Concrete Slab	Painted Aluminum	Tempered glass or optional polycarbonate	Moderate	Frame Lifetime Covering 10 yrs
	Garden Grower Greenhouse	\$\$\$	Concrete Slab	Roll-formed Steel	6 mm polycarbonate	Difficult	Frame 15 yrs Covering 10 yrs
	Cross Country Greenhouse	\$\$\$	4x4 Treated Wood or Concrete Slab	Painted Aluminum	6 mm polycarbonate	Moderate	Frame Lifetime Covering 10 yrs
	Riga Greenhouse	\$\$\$	Optional Aluminum Base slides onto frame	Aluminum	8 mm Polycarb on sidewalls 10 mm Polycarb on endwalls	Moderate	Frame 15 yrs Covering 10 yrs
	Rion 40 Greenhouse	\$\$\$	4x4 Treated Wood or Resin Base Kit	Durable Plastic Resin	4 mm Polycarbonate	Easy	Frame 7 yrs Cover 10 yrs
	Sunshine Garden House	\$\$ - \$\$\$	Included	Redwood	4.5 mm Polycarbonate	Moderate	Frame 5 yrs Cover 10 yrs
	Enthusiast Greenhouse	\$\$	Included	Aluminum and ABS Resin Combo	Clear-As-Glass Snap-Glas Polycarbonate	Easy	5 yrs
	Silverline/ Greenline Greenhouse	\$\$	Included	Aluminum	Clear-As-Glass Snap-Glas Polycarbonate	Easy	Frame 7 yrs Cover 5 yrs
	Mini-Pro Greenhouse	\$\$	Included	Aluminum and ABS Resin Combo	Clear-As-Glass Snap-Glas Polycarbonate	Easy	15 yrs
	Rhino Greenhouse	\$\$\$\$	Included	Heavy-duty aluminum frame	4mm toughened glass	Easy	Frame 25 yrs
	EasyGrow/ EasyGrow Plus Greenhouse	\$\$	Included	Heavy Gauge Extruded Aluminum	4mm Twinwall Polycarbonate	Easy	Frame 5 yrs Cover 10 yrs

^{\$ =} under \$500 \$\$ = \$500-\$2000 \$\$\$ = \$2000-\$4000 \$\$\$\$ = \$4000 and above

Best Price Guarantee!

Buy Hobby Greenhouse Kits From The People Who Know Greenhouses.

International Greenhouse Company guarantees the lowest online dealer price for all our hobby greenhouses and accessories. Since we buy in large quantities, we pass these savings along to our customers.

How To Order:

Call a Sales Representative toll-free:

1-888-281-9337

or order direct from our store:

GreenhouseMegaStore.com

Mention the code *FCF08* to get the best price or enter this code online when you place your order.

Customer Service

When you purchase a hobby greenhouse from us, you get more than a great price. IGC provides FREE online and telephone support for every hobby greenhouse kit we sell.

Doesn't it make sense to buy your hobby greenhouse kit from the experts instead of from amateurs?

Buy Direct from our store:

www.greenhousemegastore.com

You will find the greenhouses shown in this chart and more. If you have questions, call an IGC sales representative at

1-888-281-9337

^{*}All prices in this catalog are subject to change without notice.

Victorian Hobby Greenhouses





Victorian Greenhouse Kit

Imported from Belgium, the luxurious Victorian Greenhouse provides a first-class quality, glass greenhouse environment while adding old fashion European style and beauty to your backyard. This premium greenhouse features thick aluminum profiles and 4mm tempered glass for superb durability, integrated base, stainless steel bolts and nuts, draft strips on the door, rubber seals on the windows, a drain (40 mm cross-section), condensation gutters on the inside of the gutter profile, misting system, shelves, interior shade system, one sliding door, two to four roof vents, and extra tall 6'7" sidewalls.

Model Name	Model #	Dimensions	Color	Price
Victorian	HG-VI 0710	W 7′ 9″ x L10′2″ x H 8′ 6″	Green	\$5,995
Victorian	HG-VI 1015	W 10′ 2″ x L15′ x H 9′	Green	\$7,995





Junior Victorian Greenhouse Kit

The Junior Victorian Greenhouse also adds significant old fashion English style and beauty to your backyard in a smaller, more economical package. Features include thick black aluminum profiles and 4mm tempered glass for superb durability, integrated base, stainless steel bolts and nuts, draft strips on the door, rubber seals on the windows, a drain (40 mm cross-section), condensation gutters on the inside of the gutter profile, shelves, interior shade system, one sliding door, two automatic roof vents, and 5'0" sidewalls.

Model Name	Model #	Dimensions	Color	Price
Victorian	HG-VIJ 0710	W 7′ 9″ x L10′2″ x H 8′ 2″	Green	\$4,835
Victorian	HG-VIJ 0712	W 10' 2" x L12'6" x H 8' 2"	Green	\$5,255





Orangerie Greenhouse Kit

The unique "T" shape of this high quality glass structure will make the Orangerie greenhouse the center point of any garden. This 10'3" deep x 12'6" wide greenhouse offers the highest quality, thick black aluminum profiles and 4mm tempered glass for superb durability. The Orangerie also features an integrated base, stainless steel bolts and nuts, draft strips on the door, rubber seals on the windows, a drain (40 mm cross-section), condensation gutters on the inside of the gutter profile, shelves, interior shade system, one sliding door, two automatic roof vents, and 5'0" sidewalls.

Orange HG-ORJ W12'6" x L10'3" x H 8'2" Black	\$6,695



Pacific Glass Greenhouse Kit

Walk into a year-round growing space in an attractive curved glass hobby greenhouse. BC's Pride of the Pacific series features a beautiful curved, heavy duty aluminum frame in powder coated white or green. Pre-fabricated parts make assembly easy.

Pacific Greenhouses come standard with a single door that measures 32" wide x 76" tall with adjustable glass and screen for ventilation. Optional double doors available. Each greenhouse includes from one to twelve automatic vents depending on the size you order. Includes a lifetime warranty on the frame.

All Pacific Greenhouse lengths are extendable in 2' increments to allow for future expansion. Easy to understand step-by-step assembly instructions and video are included with every structure.

FEATURES INCLUDE:

Complete frame - pre-fabricated, heavy-duty aluminum structure - white, green, or bronze

Glazing - Flat glass is single thick tempered safety glass

Roof Vent - Automatic Roof Vents (number varies by bldg size)*

Door - Premium glass/screen, lockable door with sliding panel for ventilation

Warranty - Lifetime warranty on frame

Installation Instructions - Complete step-by-step video and written instructions

OPTIONAL:



Decorative Aluminum Cresting for any of our BC Greenhouses is sold by the lineal foot and will be painted to match the color of your greenhouse.

Name	Model #	Dimensions	Color	Price
Pacific	HG-BCPC 0608G	W 6′ 2.75″ x L 8′ 4″ x H 7′ 2.25″	Gr/Br	\$4,895
Pacific	HG-BCPC 0608W	W 6′ 2.75″ x L 8′ 4″ x H 7′ 2.25″	White	\$4,595
Pacific	HG-BCPC 0610G	W 6' 2.75" x L 10' 4.5" x H 7' 2.25"	Gr/Br	\$5,685
Pacific	HG-BCPC 0610W	W 6′ 2.75″ x L 10′ 4.5″ x H 7′ 2.25″	White	\$5,350
Pacific	HG-BCPC 0612G	W 6′ 2.75″ x L 12′ 5″ x H 7′ 2.25″	Gr/Br	\$6,220
Pacific	HG-BCPC 0612W	W 6′ 2.75″ x L 12′ 5″ x H 7′ 2.25″	White	\$5,830
Pacific	HG-BCPC 0810G	W 8' 3.25" x L 10' 4.5" x H 7' 7.625"	Gr/Br	\$6,540
Pacific	HG-BCPC 0810W	W 8' 3.25" x L 10' 4.5" x H 7' 7.625"	White	\$6,175
Pacific	HG-BCPC 0812G	W 8′ 3.25″ x L 12′ 5″ x H 7′ 7.625″	Gr/Br	\$6,820
Pacific	HG-BCPC 0812W	W 8′ 3.25″ x L 12′ 5″ x H 7′ 7.625″	White	\$6,440
Pacific	HG-BCPC 0814G	W 8' 3.25" x L 14' 5.5" x H 7' 7.625"	Gr/Br	\$7,490
Pacific	HG-BCPC 0814W	W 8' 3.25" x L 14' 5.5" x H 7' 7.625"	White	\$7,050
Pacific	HG-BCPC 0816W	W 10′ 3.75″ x L 12′ 5″ x H 8.875′	White	\$8,495
Pacific	HG-BCPC 1012G	W 10′ 3.75″ x L 12′ 5″ x H 8.875′	Gr/Br	\$7,240
Pacific	HG-BCPC 1012W	W 10′ 3.75″ x L 14′ 5″ x H 8.875′	White	\$6,795
Pacific	HG-BCPC 1014G	W 10′ 3.75″ x L 14′ 5″ x H 8.875′	Gr/Br	\$8,295
Pacific	HG-BCPC 1014W	W 10′ 3.75″ x L 16′ 6″ x H 8.875′	White	\$7,790
Pacific	HG-BCPC 1016G	W 10′ 3.75″ x L 16′ 6″ x H 8.875′	Gr/Br	\$9,465
Pacific	HG-BCPC 1016W	W 10′3.75″ x L 18′6″ x H 8.875′	White	\$8,875
Pacific	HG-BCPC 1018G	W 10′ 3.75″ x L 18′ 6″ x H 8.875′	Gr/Br	\$10,095
Pacific	HG-BCPC 1018W	W 12' 4.25" x L 14' 5" x H 8' 6.125"	White	\$9,485
Pacific	HG-BCPC 1214W	W 12' 4.25" x L 16' 6" x H 8' 6.125"	White	\$8,895
Pacific	HG-BCPC 1216W	W 12′ 4.25″ x L 18′6″ x H 8′ 6.125″	White	\$9,495
Pacific	HG-BCPC 1218W	W 12' 4.25" x L 20' 7" x H 8' 6.125"	White	\$10,195
Pacific	HG-BCPC 1220W	W 12' 4.25" x L 22' 7" x H 8' 6.125"	White	\$10,795
Pacific	HG-BCPC 1222W	W 14′7.75″ x L16′ 6″ x H 8′ 11.375″	White	\$11,995
Pacific	HG-BCPC 1416W	W 14' 7.75" x L18' 6" x H 8' 11.375"	White	\$10,830
Pacific	HG-BCPC 1418W	W 14'7.75" x L20'7" x H 8'11.375"	White	\$11,495
Pacific	HG-BCPC 1420W	W 14'7.75" x L24'8" x H 8'11.375"	White	\$12,190
Pacific	HG-BCPC 1424W	W 16′ 5.25″ x L 18′ 6″ x H 9′ 4.625″	White	\$14,565
Pacific	HG-BCPC 1618W	W 16' 5.25" x L 20' 7" x H 9' 4.625"	White	\$12,325
Pacific	HG-BCPC 1620W	W 16′ 5.25″ x L 24′ 8″ x H 9′ 4.625″	White	\$13,080
Pacific	HG-BCPC 1624W	W 16′ 5.25″ x L 28′ 9″ x H 9′ 4.625″	White	\$15,745

*Gr = Green, Br = Bronze







The unique style of a Cape Cod design adds character to any landscape setting. These architecturally pleasing greenhouses have a 45° pitch roof with 5′ 6″ sidewalls maximizing interior height for tall greenhouse plants. Cape Cods come standard with tempered glass covering, but durable polycarbonate covering is also available for the same price.

Cape Cod greenhouses come standard with a single door, 32" wide x 76" tall with adjustable glass and screen for ventilation. Optional double doors available. Each greenhouse includes from two to four vents depending on the size you order.

All Cape Cods lengths are extendable in 2' increments to allow for future expansion. Easy to understand step-by-step assembly instructions and video are included with every structure.

FEATURES INCLUDE:

Complete frame - pre-fabricated, heavy-duty aluminum structure - white, green, or bronze

Glazing - 3mm tempered glass or 6mm polycarbonate

Roof Vent - Automatic Roof Vents (number varies by bldg size)*

Door - Premium glass/screen, lockable door with sliding panel for ventilation

Warranty - Lifetime warranty on frame

Installation Instructions - Complete step-by-step video and written instructions

OPTIONAL:



Decorative Aluminum Cresting for any of our BC Greenhouses is sold by the lineal foot and will be painted to match the color of your greenhouse.



Name	Model #	Dimensions	Color	Price
Cape Cod	HG-BCCC 0606G	W 6′7″x L 6′7″x H 9′2″	Gr/Br	\$4,152
Cape Cod	HG-BCCC 0606W	W 6′7″x L 6′7″x H 9′2″	White	\$3,957
Cape Cod	HG-BCCC 0608G	W 6′ 7″ x L 8′ 7.5″ x H 9′ 2″	Gr/Br	\$4,359
Cape Cod	HG-BCCC 0608W	W 6′ 7″ x L 8′ 7.5″ x H 9′ 2″	White	\$4,147
Cape Cod	HG-BCCC 0810G	W 8' 7.5" x L 10' 8" x H 10' 2.125"	Gr/Br	\$5,815
Cape Cod	HG-BCCC 0810W	W 8' 7.5" x L 10' 8" x H 10' 2.125"	White	\$5,533
Cape Cod	HG-BCCC 0812G	W 8' 7.5" x L 12' 8" x H 11' 2.125"	Gr/Br	\$5,550
Cape Cod	HG-BCCC 0812W	W 8' 7.5" x L 12' 8" x H 11' 2.125"	White	\$5,295
Cape Cod	HG-BCCC 1012G	W10'8" x L12'8.5" x H11'2.375"	Gr/Br	\$6,875
Cape Cod	HG-BCCC 1012W	W10'8" x L12'8.5" x H11'2.375"	White	\$6,545
Cape Cod	HG-BCCC 1016G	W10'8" x L16'9.5" x H11'2.375"	Gr/Br	\$8,935
Cape Cod	HG-BCCC 1016W	W10'8" x L16'9.5" x H11'2.375"	White	\$8,495
Cape Cod	HG-BCCC 1216G	W12' 8.5" x L16' 9.5" x H12' 2.5"	White	\$9,095
Cape Cod	HG-BCCC 1216W	W12′ 8.5″ x L16′ 9.5″ x H12′ 2.5″	Gr/Br	\$9,495
Cape Cod	HG-BCCC 1220G	W12' 8.5" x L20' 10.5" x H12' 2.5"	White	\$11,595
Cape Cod	HG-BCCC 1220W	W12' 8.5" x L20' 10.5" x H12' 2.5"	Gr/Br	\$10,995
Cape Cod	HG-BCCC 1416W	W14' 9" x L16' 9.5" x H13' 2.625"	White	\$11,565
Cape Cod	HG-BCCC 1416G	W14′ 9″ x L 16′ 9.5″ x H13′ 2.625″	Gr/Br	\$12,645
Cape Cod	HG-BCCC 1420W	W14′ 9″ x L20′10.5″ x H13′2.625″	White	\$12,740
Cape Cod	HG-BCCC 1620G	W16' 9.5" x L20'10.5" x H14'2.75"	Gr/Br	\$14,920
Cape Cod	HG-BCCC 1620W	W16'9.5" x L20'10.5" x H14'2.75"	White	\$14,260

*Gr = Green, Br = Bronze





Traditional Glass Greenhouse Kit

As featured on ABC's Extreme Makeover Home Edition and the Hollywood hit movie *Transformers*, this popular Traditional Glass Greenhouse design provides maximum natural light for year-round gardening. Sizes vary from a small backyard, garden model to a structure that would work well in a small nursery.

The Traditional Glass Greenhouse features an attractive heavy aluminum frame, glass covering, and 5' 6" sidewalls with a roof slope of 24 degrees. Structurally it can carry a 30 lb. snow load and winds of 80 miles per hour. Choose from white, green *(or bronze)* baked-enamel finish. Optional double pane glass is available.

Traditional Greenhouses come standard with a single door, 32" wide x 76" tall with adjustable glass and screen for ventilation and two to six automatic vents depending on the size you order.

FEATURES INCLUDE:

Complete frame - pre-fabricated, heavy-duty aluminum structure - white, green, or bronze

Glazing - 3mm tempered glass or 6mm polycarbonate

Roof Vent - Automatic Roof Vents (number varies by bldg size)*

Door - Premium glass/screen, lockable door with sliding panel for ventilation

Warranty - Lifetime warranty on frame

Installation Instructions - Complete step-by-step video and written instructions

OPTIONAL:



Decorative Aluminum Cresting for any of our BC Greenhouses is sold by the lineal foot and will be painted to match the color of your greenhouse.

Name	Model #	Dimensions	Color	Price
Trad.	HG-BCTS 0810G	W 8' 7" x L 10' 8" x H 7' 8.25"	Gr/Br	\$5,085
Trad.	HG-BCTS 0810W	W 8'7" x L 10'8" x H 7'8.25"	White	\$4,795
Trad.	HG-BCTS 0812G	W 8′ 7″ x L 12′ 8″ x H 7′ 8.25″	Gr/Br	\$4,695
Trad.	HG-BCTS 0812W	W 8'7" x L 12'8" x H 7'8.25"	White	\$4,445
Trad.	HG-BCTS 0814G	W 8′ 7″ x L 14′ 8″ x H 7′ 8.25″	Gr/Br	\$5,695
Trad.	HG-BCTS 0814W	W 8'7" x L 14'8" x H 7'8.25"	White	\$5,375
Trad.	HG-BCTS 0816G	W 8′ 7″ x L 16′ 8″ x H 7′ 8.25″	Gr/Br	\$6,995
Trad.	HG-BCTS 0816W	W 8' 7" x L 16' 8" x H 7' 8.25"	White	\$6,615
Trad.	HG-BCTS 1010G	W 10′8″ x L 10′8″ x H 8′1.5″	Gr/Br	\$5,520
Trad.	HG-BCTS 1010W	W 10'8" x L 10'8" x H 8'1.5"	White	\$5,195
Trad.	HG-BCTS 1012G	W 10′8″ x L 12′8″ x H 8′1.5″	Gr/Br	\$5,740
Trad.	HG-BCTS 1012W	W 10' 8" x L 12' 8" x H 8' 1.5"	White	\$5,395
Trad.	HG-BCTS 1014G	W 10′ 8″ x L 14′ 9″ x H 8′ 1.5″	Gr/Br	\$6,695
Trad.	HG-BCTS 1014W	W 10′ 8″ x L 14′ 9″ x H 8′ 1.5″	White	\$6,295
Trad.	HG-BCTS 1016G	W 10′ 8″ x L 16′ 9″ x H 8′ 1.5″	Gr/Br	\$7,595
Trad.	HG-BCTS 1016W	W 10′ 8″ x L 16′ 9″ x H 8′ 1.5″	White	\$7,175
Trad.	HG-BCTS 1018G	W 10′ 8″ x L 18′ 10″ x H 8′ 1.5″	Gr/Br	\$8,065
Trad.	HG-BCTS 1018W	W 10' 8" x L 18' 10" x H 8' 1.5"	White	\$7,590
Trad.	HG-BCTS 1020G	W 10′ 8″ x L 20′ 10″ x H 8′ 1.5″	Gr/Br	\$8,495
Trad.	HG-BCTS 1020W	W 10' 8" x L 20' 10" x H 8' 1.5"	White	\$7,995
Trad.	HG-BCTS 1208G	W 12′ 8.5″ x L 8′ 7.5″ x H 8′ 6.75″	Gr/Br	\$6,685
Trad.	HG-BCTS 1210G	W 12′ 8.5″ x L 10′ 8″ x H 8′ 6.75″	Gr/Br	\$6,995
Trad.	HG-BCTS 1212G	W 12′ 8.5″ x L 12′ 8″ x H 8′ 6.75″	Gr/Br	\$7,295
Trad.	HG-BCTS 1212W	W 12′ 8.5″ x L 12′ 8″ x H 8′ 6.75″	White	\$6,895
Trad.	HG-BCTS 1216G	W 12′ 8.5″ x L 16′ 9″ x H 8′ 6.75″	Gr/Br	\$7,845
Trad.	HG-BCTS 1216W	W 12′ 8.5″ x L 16′ 9″ x H 8′ 6.75″	White	\$7,495
Trad.	HG-BCTS 1218G	W 12' 8.5" x L 18' 10" x H 8' 6.75"	Gr/Br	\$9,095
Trad.	HG-BCTS 1218W	W 12' 8.5" x L 18' 10" x H 8' 6.75"	White	\$8,590
Trad.	HG-BCTS 1220G	W 12' 8.5" x L 20' 10" x H 8' 6.75"	Gr/Br	\$9,635
Trad.	HG-BCTS 1220W	W 12' 8.5" x L 20' 10" x H 8' 6.75"	White	\$9,085
Trad.	HG-BCTS 1224G	W 12' 8.5" x L 24' 11" x H 8' 6.75"	Gr/Br	\$11,495
Trad.	HG-BCTS 1224W	W 12' 8.5" x L 24' 11" x H 8' 6.75"	White	\$10,850
Trad.	HG-BCTS 1414G	W 14′ 9″ x L 14′ 9″ x H 9′	Gr/Br	\$9,295
Trad.	HG-BCTS 1414W	W 14′ 9″ x L 14′ 9″ x H 9′	White	\$8,795
Trad.	HG-BCTS 1416G	W 14′ 9″ x L 16′ 9″ x H 9′	Gr/Br	\$9,850
Trad.	HG-BCTS 1416W	W 14′ 9″ x L 16 9″ x H 9′	White	\$9,330
Trad.	HG-BCTS 1420G	W 14′ 9″ x L 20′ 10″ x H 9′	Gr/Br	\$10,845
Trad.	HG-BCTS 1420W	W 14′ 9″ x L 20′ 10″ x H 9′	White	\$10,245
Trad.	HG-BCTS 1424G	W 14′ 9″ x L 24′ 11″ x H 9′	Gr/Br	\$12,795
Trad.	HG-BCTS 1424W	W 14′ 9″ x L 24′ 11″ x H 9′	White	\$11,995
Trad.	HG-BCTS 1616G	W 16′ 9.5″ x L 16′ 9″ x H 9′ 5.25″	Gr/Br	\$10,935
Trad.	HG-BCTS 1616W	W 16′ 9.5″ x L 16′ 9″ x H 9′ 5.25″	White	\$10,260
Trad.	HG-BCTS 1620G	W 16' 9.5" x L 20' 10" x H 9' 5.25"	Gr/Br	\$11,895
Trad.	HG-BCTS 1620W	W 16' 9.5" x L 20' 10" x H 9' 5.25"	White	\$11,250
Trad.	HG-BCTS 1624G	W 16′ 9.5″ x L 24′ 11″ x H 9′ 5.25″	Gr/Br	\$14,180
Trad.	HG-BCTS 1624W	W 16′ 9.5″ x L 24′ 11″ x H 9′ 5.25″	White	\$13,380

*Gr = Green, Br = Bronze



Cross Country Greenhouse Kit

The Cross Country is designed to withstand almost every weather condition. Features include a green, bronze or white heavy duty aluminum structure, 6mm twin-wall polycarbonate covering, extra high 5' 6" sidewalls for side shelving, roof bars designed to carry large hanging baskets, double wide greenhouse individual roof vents for proper ventilation, and a premium storm door with adjustable screened sliding window.

This greenhouse offers the widest selection of sizes than any other kit on the market. All lengths are extendable in 2' increments for future expansion. Cross Country Hobby Greenhouses come standard with a single door, 32" wide x 76" tall with adjustable glass and screen for ventilation. Each greenhouse includes from one to three automatic vents depending on the size you order.

FEATURES INCLUDE:

Complete frame - pre-fabricated, heavy-duty aluminum structure - white, green, or bronze

Glazing - Pre-cut 6mm twin wall polycarbonate panels

Roof Vent - Automatic Roof Vents (number varies by bldg size)*

Door - Premium glass/screen, lockable door with sliding panel for ventilation

Warranty - Lifetime warranty on frame, 10 year on covering

Installation Instructions - Complete step-by-step video and written instructions

OPTIONAL:



The Cross Country Greenhouse is also available in a beautiful Curved Eave model for the same price as the Straight Eave. Also, a Decorative Cresting is available for the both models.

Name	Model #	Dimensions	Color	Price
Cross	HG-CCG 0608G	W 6' 2.75" x L 8' 4.75" x H 7' 2.25"	Gr/Br	\$3,472
Cross	HG-CCG 0608W	W 6' 2.75" x L 8' 4.75" x H 7' 2.25"	White	\$3,225
Cross	HG-CCG 0610G	W 6' 2.75" x L 10' 5.25" x H 7' 2.25"	Gr/Br	\$3,965
Cross	HG-CCG 0610W	W 6' 2.75" x L 10' 5.25" x H 7' 2.25"	White	\$3,685
Cross	HG-CCG 0612G	W 6' 2.75" x L 12' 5.25" x H 7' 2.25"	Gr/Br	\$4,335
Cross	HG-CCG 0612W	W 6' 2.75" x L 12' 5.25" x H 7' 2.25"	White	\$3,995
Cross	HG-CCG 0616G	W 6' 2.75" x L 16' 6.75" x H 7' 2.25"	Gr/Br	\$5,965
Cross	HG-CCG 0616W	W 6' 2.75" x L 16' 6.75" x H 7' 2.25"	White	\$5,560
Cross	HG-CCG 0810G	W 8′ 3.25″ x L 10′ 5.25″ x H 7′ 7.625″	Gr/Br	\$4,350
Cross	HG-CCG 0810W	W 8′ 3.25″ x L 10′ 5.25″ x H 7′ 7.625″	White	\$4,065
Cross	HG-CCG 0812G	W 8' 3.25" x L 12' 5.75" x H 7' 7.625"	Gr/Br	\$3,870
Cross	HG-CCG 0812W	W 8′ 3.25″ x L 12′ 5.75″ x H 7′ 7.625″	White	\$3,725
Cross	HG-CCG 0814G	W 8′ 3.25″ x L 14′ 6.25″ x H 7′ 7.625″	Gr/Br	\$4,875
Cross	HG-CCG 0814W	W 8′ 3.25″ x L 14′ 6.25″ x H 7′ 7.625″	White	\$4,550
Cross	HG-CCG 0816G	W 8' 3.25" x L 16' 6.75" x H 7' 7.625"	Gr/Br	\$6,175
Cross	HG-CCG 0816W	W 8' 3.25" x L 16' 6.75" x H 7' 7.625"	White	\$5,795
Cross	HG-CCG 0820G	W 8' 3.25" x L 20' 7.75" x H 7' 7.625"	Gr/Br	\$6,940
Cross	HG-CCG 0820W	W 8' 3.25" x L 20' 7.75" x H 7' 7.625"	White	\$6,495
Cross	HG-CCG 1012G	W 10′3.75″ x L 12′5.75″ x H 8′.875″	Gr/Br	\$5,275
Cross	HG-CCG 1012W	W 10′3.75″ x L 12′5.75″ x H 8′.875″	White	\$4,935
Cross	HG-CCG 1016G	W 10′ 3.75″ x L 16′ 6.75″ x H 8′ .875″	Gr/Br	\$7,095
Cross	HG-CCG 1016W	W 10′ 3.75″ x L 16′ 6.75″ x H 8′ .875″	White	\$6,635
Cross	HG-CCG 1020G	W 10′ 3.75″ x L 20′ 7.75″ x H 8′ .875″	Gr/Br	\$7,965
Cross	HG-CCG 1020W	W 10′ 3.75″ x L 20′ 7.75″ x H 8′ .875″	White	\$7,440
Cross	HG-CCG 1024G	W 10′ 3.75″ x L 24′ 8.75″ x H 8′ .875″	Gr/Br	\$9,790
Cross	HG-CCG 1216G	W12′ 4.25″ x L16′ 6.75″ x H8′6.125″	Gr/Br	\$6,870
Cross	HG-CCG 1216W	W12' 4.25" x L16' 6.75" x H8'6.125"	White	\$6,470
Cross	HG-CCG 1220G	W12' 4.25" x L20' 7.75" x H8'6.125"	Gr/Br	\$8,770
Cross	HG-CCG 1220W	W12' 4.25" x L20' 7.75" x H8'6.125"	White	\$8,225
Cross	HG-CCG 1224G	W12' 4.25" x L24' 8.25" x H8'6.125"	Gr/Br	\$10,750
Cross	HG-CCG 1224W	W12' 4.25" x L24' 8.25" x H8'6.125"	White	\$9,995
Cross	HG-CCG 1226G	W12' 4.25" x L26' 9.25" x H8'6.125"	Gr/Br	\$11,225
Cross	HG-CCG 1416G	W14' 4.75" x L16'6.75" x H8' 11.375"	Gr/Br	\$5,490
Cross	HG-CCG 1416W	W14' 4.75" x L16'6.75" x H8' 11.375"	White	\$7,970
Cross	HG-CCG 1420G	W14' 4.75" x L20'7.75" x H8' 11.375"	Gr/Br	\$9,395
Cross	HG-CCG 1420W	W14' 4.75" x L20'7.75" x H8' 11.375"	White	\$8,810
Cross	HG-CCG 1424G	W14' 4.75" x L24'8.75" x H8' 11.375"	Gr/Br	\$11,495
Cross	HG-CCG 1424W	W14' 4.75" x L24'8.75" x H8' 11.375"	White	\$10,775
Cross	HG-CCG 1428G	W14' 4.75" x L28'9.75" x H8' 11.375"	Gr/Br	\$12,420
Cross	HG-CCG 1618G	W16' 5.25" x L18' 7.25" x H9' 4.875"	Gr/Br	\$9,825
Cross	HG-CCG 1618W	W16' 5.25" x L18' 7.25" x H9' 4.875"	White	\$9,195
Cross	HG-CCG 1620G	W16' 5.25" x L20' 7.75" x H9' 4.875"	Gr/Br	\$9,750
Cross	HG-CCG 1620W	W16' 5.25" x L20' 7.75" x H9' 4.875"	White	\$9,095
Cross	HG-CCG 1624G	W16' 5.25" x L24' 8.75" x H9' 4.875"	Gr/Br	\$12,450
Cross	HG-CCG 1624W	W16' 5.25" x L24' 8.75" x H9' 4.875"	White	\$11,650
Cross	HG-CCG 1628G	W16' 5.25" x L28' 9.75" x H9' 4.875"	Gr/Br	\$13,440
	pen Rr = Rronze			ional sizes

*Gr = Green, Br = Bronze

Riga Hobby Greenhouses



Riga Hobby Greenhouse Kit

The German engineered Riga greenhouse is one of our most attractive and well made hobby greenhouses. It features an attractive "onion-shaped" rustproof, extruded aluminum frame, heavy 8mm twin wall polycarbonate covering on the sidewalls to roof and 10mm on the endwalls (the heaviest offered on any hobby greenhouse). The unique "channel" design of the aluminum components allows for simple "slide and fit" assembly. The Riga starts at 7'9" wide x 3 lengths with larger models available.

Name	Model #	Dimensions	Price
Riga	HG-RG 7807	W 7′ 9″ x L 7′ x H 7′	\$2,598
Riga	HG-RG 7810	W 7′9″ x L 10′6″ x H 7′	\$3,099
Riga	HG-RG 7814	W 7′9″ x L 14′ x H 7′	\$3,898



Riga Garden Greenhouse Kit

- → 40" x 24" roof vents w/automatic openers; 30" x 42" gable end window; 30" wide dutch door
- ▶ Pre-cut 8mm and 10mm twin-wall polycarbonate panels



Riga Deluxe Greenhouse Kit

- ▶ (2) 40" x 24" roof vents w/automatic openers; 30" x 42" gable end window; 30" wide dutch door
- ▶ Pre-cut 8mm and 10mm twin-wall polycarbonate panels



Riga Grand Greenhouse Kit

- ► (4) 40" x 24" roof vents w/automatic openers; 30" x 42" gable end window; 30" wide dutch door
- ▶ Pre-cut 8mm and 10mm twin-wall polycarbonate panels



Riga XL Greenhouse Kit

- → (4) 37.5" x 39.5" roof vents w/automatic openers; full size rear window; (2) extra wide 37.5" w x 74" h dutch doors
- ▶ Pre-cut 8mm and 10mm twin-wall polycarbonate panels

Name	Model #	Dimensions	Price
Riga Garden	HG-RG-CLX	W 9′ 8″ x L 10′6″ x H 7′	\$3,399
Riga Deluxe	HG-RG-DLX	W 9′8″ x L 14′ x H 7′	\$4,299
Riga Grand	HG-RG-GRD	W 9′ 8″ x L 17′2″ x H 7′	\$4,898
Riga XL	HG-RG-XL	W 14′ 2″ x L 19′ 2″ x H 10′	\$9,035

Riga Accessories



Riga Base Kit

Heavy-duty 6" tall aluminum base slides directly onto Riga Greenhouse frame creating a space that can be filled with sand, pea gravel or concrete.



Hanging Bench/Shelf

Each bench kit includes (1) 14" deep top shelf and (1) 25" deep regular shelf with polycarbonate bench tops to fit along one side of your Riga.



Adjustable Hooks

Hang plants, fans, or any other items in your Riga. Each hook easily slides into the extruded aluminum channel of the Riga frame. Includes 5 per kit.



Riga Shade Cloth Kit

Fabricated from 50% ALUMINET Shade Cloth with heavy-duty reinforcing tape sewn along all four edges and brass grommets installed every 2'.

Name	Model #	Description	Price
Base Kit	HG-RGBA 7807	7′ 8″ x 7′	\$320
Base Kit	HG-RGBA 7810	7′8″ x 10′6″	\$360
Base Kit	HG-RGBA 7814	7′ 8″ x 14′	\$430
Base Kit	HG-RGBA 9810	9′ 8″ x 10′ 6″	\$395
Base Kit	HG-RGBA 9814	9′ 8″ x 14′	\$550
Base Kit	HG-RGBA 9817	9′ 8″ x 17′	\$595
Bench Kit	HG-RGB 7807	(1) D 14" x L 7' & (1) D 25" x L 7'	\$335
Bench Kit	HG-RGB 7810	(1) D 14" x L 10' & (1) D 25" x L 10'	\$450
Bench Kit	HG-RGB 7814	(1) D 14" x L 14' & (1) D 25" x L 14'	\$610
Bench Kit	HG-RGB 9817	(1) D 14" x L 17' & (1) D 25" x L 17'	\$785
Hooks	HG-RGH	5 hooks per order	\$15
Shade Cloth	SC-RG-77	W 7′8″ x L 7′	\$60
Shade Cloth	SC-RG-910	W 9'8" x L 10'6"	\$115
Shade Cloth	SC-RG-1420	W 14' x L 20'	\$170

Additional sizes of Shade Cloth Kits are available at greenhousemegastore.com

Garden Grower Steel Greenhouse



Garden Grower Greenhouse

The Garden Grower offers true commercial greenhouse quality at an affordable price. Features include 6mm twinwall polycarbonate covering and attractive rounded eaves for easy snow shedding. The strength and durability of it's galvanized steel frame means that the Garden Grower is engineered to meet 70 mph wind and 10 pound live load. This is one of the few hobby greenhouses in the market that can be provided with engineered plans stamped to meet almost any required load rating.

This kit is perfect for the serious hobbyist or small nursery business. It includes everything required for complete installation. Builds on your foundation or existing slab and is available in widths from 9′, 12′, 18′, or 24′. Prices include complete frame, 6mm polycarbonate twin-wall covering, and (1) 3′ x 6′-8″ storm door. We also offer a package that includes automatic heating, cooling, and ventilation. Roof vent(s) are optional and can be ordered separately. The Garden Grower greenhouse includes complete assembly instructions, but requires more building experience than our other hobby kits.

Model Name	Model #	Structure Dimensions	Price
Garden Grower	HG-GG 0912	W 9' x L 12' x H 9'	\$4,595
Garden Grower	HG-GG 0918	W 9' x L 18' x H 9'	\$5,490
Garden Grower	HG-GG 1212	W 12' x L 12' x H 10'	\$4,995
Garden Grower	HG-GG 1218	W 12' x L 18' x H 10'	\$6,150
Garden Grower	HG-GG 1224	W 12' x L 24' x H 10'	\$6,985
Garden Grower	HG-GG 1818	W 18' x L 18' x H 10.5'	\$7,140
Garden Grower	HG-GG 1824	W 12' x L 24' x H 10.5'	\$8,459
Garden Grower Package	HG-GGK 0912	W 9' x L 12' x H 9'	\$5,395
Garden Grower Package	HG-GGK 0918	W 9' x L 18' x H 9'	\$6,858
Garden Grower Package	HG-GGK 1212	W 12' x L 12' x H 10'	\$6,450
Garden Grower Package	HG-GGK 1218	W 12' x L 18' x H 10'	\$7,695
Garden Grower Package	HG-GGK 1224	W 12' x L 24' x H 10'	\$8,850
Garden Grower Package	HG-GGK 1818	W 18' x L 18' x H 10.5'	\$9,060
Garden Grower Package	HG-GGK 1824	W 12' x L 24' x H 10.5'	\$10,340

The Garden Grower Greenhouse is also available in a package that includes a complete heating and cooling system.



Heater and Thermostat

- ➤ Modine Hot Dawg Heater features attractive low profile design with standard power exhaust
- ➤ Durable thermostat is corrosion proof with polycarbonate thermoplastic construction and stainless steel capillary sensor.



Cooling System

- ➤ Outdoor air is drawn in through (1-2) motorized shutter(s) and hot air is exhausted through (1-2) motorized shutter fan(s).
- The 2-stage T109 series Heat/Cool Thermostat is intended for the control of heating or cooling (ventilation) in greenhouses.



Air Circulation

- ➤ Our HAF fan allows for more air flow and a much wider air pattern in your greenhouse. This maximizes heat distribution and humidity control by mixing the air, from ceiling to floor.
- → (1-2) horizontal air flow fans included with package depending on size of Garden Grower greenhouse

Garden Grower Accessories



Automatic Roof Vent

Each 16" x 72" vent is automatically controlled by a piston containing a heat sensitive fluid that expands (and opens the vent) as the temperature rises.

Name	Model #	Description	Price
Auto Vent	HG-RV 1672	W 16" x L 72"	\$798



Garden Grower Shade Cloth Kit

Custom fit for Garden Grower Greenhouses

Name	Model #	Description	Price
Shade Cloth	SC-HG50-912	9' x 12'	\$135
Shade Cloth	SC-HG50-918	9' x 18'	\$159
Shade Cloth	SC-HG50-1212	12' x 12'	\$165
Shade Cloth	SC-HG50-1818	18' x 18'	\$237
Shade Cloth	SC-HG50-1824	18' x 24'	\$251

Additional sizes of Shade Cloth Kits are available at greenhousemegastore.com

Natural Wood Greenhouses



Sunshine Gardenhouse Kits

The Sunshine Gardenhouse is constructed of beautiful and long lasting redwood, a renewable resource. Durable 4.5mm twin wall polycarbonate panels are UV treated and have a high impact resistance. The wood frame and polycarbonate panels are shipped in pre-assembled sections making assembly easy. Each style includes a pre-hung dutch door and large roof vent(s) with automatic vent opener(s).

The base is made of a recycled plastic simulated wood that allows you to build your GardenHouse directly on the ground and not worry about the base rotting over time. Finally, strong zinc-plated metal connecting brackets join the sections of your Sunshine Greenhouse together for long lasting durability.



Sunshine Mini Gardenhouse Kit

- → Width: 6'; Length: 4'
- → Height: 8'6"
- ▶ 1 Roof Vent w/Automatic Opener; 1 Base Vent; 28"Wide Dutch Door
- ▶ 4.5mm twin-wall polycarbonate in easy to build pre-assembled panels

Model #	Description	Price
HG-SG4-406	W 6' x L4' x H 8'6"	\$1,275



Sunshine 6' Wide Gardenhouse Kit

- **>>** Width: 6'; Length: 8' or 12'
- ▶ Height: 8' 6"
- ▶ 1 Roof Vent w/Automatic Opener; 1 Base Vent; 28" Wide Dutch Door
- ▶ 4.5mm twin-wall polycarbonate in easy to build pre-assembled panels

Model #	Dimensions	Price
HG-SG6-608	W 6' x L8' x H 8'6"	\$1,763
HG-SG6-612	W 6' x L12' x H 8'6"	\$2,351



Sunshine 8' Wide Gardenhouse Kit

- Width: 8'; Length: 12' or 16'
- ▶ Height: 8'6"
- ▶ 1 Roof Vent w/Automatic Opener; 1 Base Vent; 28" Wide Dutch Door
- ▶ 4.5mm twin-wall polycarbonate in easy to build pre-assembled panels

Model #	Dimensions	Price
HG-SG8-812	W 8' x L12' x H 8'6"	\$2,939
HG-SG8-816	W 8' x L16' x H 8'6"	\$3,918

Sunshine Accessories



Sunshine Gardenhouse Anchor Kit Each kit includes four easy-to-install 1/2 inch dia. x 16 inch re-bar ribbed steel stakes and two cold galvanized anchor base plates.



Sunshine Gardenhouse Bench Kit Matching redwood benches that run the full length of the Sunshine Garden House. Up to 4 benches can be used in each model.



Sunshine Gardenstarter Kit

This miniature greenhouse provides the perfect environment for plant growth. Four standard flats fit in the 4'x 2' bed of the GardenStarter.



Sunshine Patio Gardenhouse

This 4'x 6' mini lean-to patio garden is great for gardeners with limited space, featuring a door on each side and vent with automatic opener.

Name	Model #	Description	Price
Anchor Kit	HG-SGA	(4) 5" dia. x 16" stakes	\$30
Bench Kit	HG-SGB 0421	21" wide x 4' long	\$59
Bench Kit	HG-SGB 0421	21" wide x 8' long	\$97
Bench Kit	HG-SGB 0421	21" wide x 12' long	\$162
Bench Kit	HG-SGB 0421	31" wide x 12' long	\$215
Bench Kit	HG-SGB 0421	31" wide x 16' long	\$293
Gardenstarter	HG-SG-CF	4'W x 2'D x 16"H	\$140
Patio Gardenhouse	HG-SGP	4′W x 37.5′D x 72″H	\$784

Rion Hobby Greenhouses



Rion Greenhouse Kits

The Rion greenhouse is constructed of attractive UV protected PVC profiles, high impact plastic connectors and 4mm twin wall polycarbonate panels for covering. Polycarbonate covering comes with a 10 year warranty against discoloration. Although made of PVC, the Rion greenhouse is extremely durable with the roof tested to hold an incredible 1,100 pounds of snow!

Innovative PUSH & FIT Rion Connectors enable you to build it yourself, thus saving time and money. All except the largest models can usually be assembled by two or more people in a single weekend. Easy to understand step by step assembly instructions and video are included with every structure - best of all, no tools are needed!

Models listed below:

Model Name	Model #	Dimensions	Price
Traditional	HG-RI-40C 044	W 8′ 6″ x L 8′ 6″ x H 6′ 10″	\$1,905
Traditional	HG-RI-40C 046	W 8′6″ x L 12′7″ x H 6′10″	\$2,440
Traditional	HG-RI-40C 048	W 8′6″ x L 16′8″ x H 6′10″	\$2,985
Traditional	HG-RI-40C 410	W 8′6″ x L 20′9″ x H 6′10″	\$3,525
Traditional	HG-RI-40C 412	W 8' 6" x L 24' 10" x H 6' 10"	\$4,070
Green Giant	HG-RI-GG 044	W 8′ 6″ x L 8′ 6″ x H 8′	\$3,040
Green Giant	HG-RI-GG 046	W 8′ 6″ x L 12′ 6″ x H 8′	\$4,005
Green Giant	HG-RI-GG 048	W 8′ 6″ x L 16′ 6″ x H 8′	\$4,970
Green Giant	HG-RI-GG 410	W 8′ 6″ x L 20′ 6″ x H 8′	\$5,930
Green Giant	HG-RI-GG 412	W 8′ 6″ x L 24′ 6″ x H 8′	\$6,905
Prestige	HG-RI-PR 044	W 8′ 6″ x L 8′ 6″ x H 8′	\$3,175
Prestige	HG-RI-PR 046	W 8′ 6″ x L 12′ 6″ x H 8′	\$4,195
Prestige	HG-RI-PR 048	W 8′ 6″ x L 16′ 6″ x H 8′	\$5,205
Prestige	HG-RI-PR 410	W 8′ 6″ x L 20′ 6″ x H 8′	\$6,210
Prestige	HG-RI-PR 412	W 8′ 6″ x L 24′ 6″ x H 8′	\$7,150
Sun Lounge	HG-RI-SL	W 6' x L 8' x H 7' 11"	\$2,350



Rion Traditional Package

- ➤ Roof Vent(s) w/Automatic Opener; Window Louvre; Aluminet Shade Cloth Kit
- ▶ Pre-cut 4mm twin-wall polycarbonate panels



Rion Green Giant Series

- ➤ Extremely sturdy green PVC plastic frame snaps together easily with a small tool included in kit
- ▶ Pre-cut 4mm twin-wall on roof and 6mm polycarbonate panels on sides



Rion Prestige Series

- ➤ Extremely sturdy green PVC plastic frame snaps together easily with a small tool included in kit
- ▶ Pre-cut 4mm twin-wall on roof and Clear-As-Glass side panels



Rion Sun Lounge

- → Clear as glass acrylic covering
- **▶** Durable PVC frame
- **>>** Base included
- **▶** Roof vent

EasyGrow Greenhouses



EasyGrow Greenhouse

- Heavy gauge extruded aluminum frame slides together easily and fastens with bolts
- ▶ Pre-cut 4mm twin-wall polycarbonate panels

Name	Model #	Description	Price
EasyGrow	HG-RIEG	W 6' x L 8' x H 7' 2"	\$895



EasyGrow Plus Greenhouse

- ➤ Same features as the EasyGrow and more
- **▶** Extra-wide double doors
- >> Extra automated roof vent

Name	Model #	Description	Price
EasyGrow Plus	HG-RIEG-08-88	W 8' x L 8' x H 7' 6"	\$1,195
EasyGrow Plus	HG-RIEG-08-810	W 8' x L 10' x H 7' 6"	\$1,395
EasyGrow Plus	HG-RIEG-08-812	W 8' x L 12' x 7' 6"	\$1,799

Rhino Greenhouses



Rhino Greenhouse

Imported from England, the 8' wide and 10' wide Rhino's are not your typical run of the mill greenhouse. Rhinos are designed to be different, offering a degree of elegance, strength and safety not found in other greenhouses in the market today. Heavyduty painted aluminum frame and tempered glass panels will last for generations.

FEATURES INCLUDE:

Complete frame - Green heavy-duty aluminum frame

Glazing - Durable 4mm toughened glass

Roof Vent - (2) triple sized automated roof vents

Side Vent - 8' wide - (2) 7 blade louvre windows / 10' wide - (4) 7 blade louvre windows

Door - 4' wide double sliding


Warranty - 25 years on frame

Included Accessories - (2) hanging basket rails; gutters and downpipes; glazing beads with squeegee fin



Strength

The ability of a greenhouse to withstand high winds is dependent upon the strength of the frame. The Rhino Greenhouse comes with a 25 year frame guarantee because we are confident in it's strength. Robust (heavy 3mm "T" section) braces are fitted to every ridge and eave bar. Rhino's are glazed with 4mm toughened glass. They are also fitted with a heavy duty glazing bar at the rear. To take it one step further, the nuts and bolts are made from High Tensile Aluminum which have twice the strength of standard nuts and bolts found in most aluminum greenhouses.



Glazing Bead

The unique Rhino Glazing Bead firmly grips the edge of the glass, locking it tightly in place. The glass cannot be blown or sucked out of the frame, pushing on the glass only locks the beads more tightly into the frame.

Name	Model #	Dimensions	Color	Price
Rhino	HG-RH-0810	W 8′ 4″ x L 10′ 4″ x H 8′ 4″	Green	\$3,995
Rhino	HG-RH-0812	W 8' 4" x L 12' 4" x H 8' 4"	Green	\$4,595
Rhino	HG-RH-0814	W 8′ 4″ x L 14′ 4″ x H 8′ 4″	Green	\$4,995
Rhino	HG-RH-1010	W 10′4″ x L 10′4″ x H 8′4″	Green	\$4,995
Rhino	HG-RH-1012	W 10′4″x L 12′4″x H 8′4″	Green	\$5495

Rhino Accessories

Simple Shade

Do away with cumbersome exterior shade kits! Simple Shade is a 2' wide high quality exterior roller blind made from rust proof aluminium, with attractive green shade fabric designed especially for horticultural use. This unique system is very simple to operate without detracting from the beauty of your greenhouse.

Note: a total of 12' rollers are needed to completely cover the roof of our $8' \times 12'$ Rhino greenhouse.





Model #	Description	Price
SC-RHSS	2′ Wide	\$95

Snap-Glas Hobby Greenhouses



Silverline Greenhouse Kit

The "Apex" roof design of this 6' wide x 8' long classic greenhouse provides plenty of head room and space for your plants. Durable aluminum frame is rust-proof with an English style sliding door and a large roof vent. Attractive "Snap Glas" polycarbonate combines the high impact resistance and UV protection of polycarbonate with the clarity of glass. Only requires about 4-5 hours to assemble!

Model Name	Model #	Dimensions	Color	Price
Silverline	HG-SI	W 6' 3" x L 8' 3" x H 6' 7"	Silver	\$649



Greenline Greenhouse Kit

Just like the Silverline, only with an attractive green powder coated rust proof aluminum frame. The glass like clarity single layer polycarbonate Snap-Glas covering offers high impact resistance and 100% UV protection. Features include 6' w x 8' I dimensions, sliding door and roof window while only requiring about 4-5 hours to assemble!

Model Name	Model #	Dimensions	Color	Price
Greenline	HG-GL	W 6′3″x L 8′3″x H 6′7″	Green	\$799

Snap-Glas is as clear as glass, but it features 100% UV protection and is virtually unbreakable.



Enthusiast Greenhouse Kit

This attractive 6' wide x 8' long hobby greenhouse features Snap-Glas polycarbonate glazing panels. Snap-Glas is as clear as glass, but it features 100% UV protection and is virtually unbreakable. The high density plastic frame is strong enough to handle snow in the winter while being extremely easy to put together. The Enthusiast features 2 roof vents, 1 window louvre, and hinged door.

Model Name	Model #	Dimensions	Color	Price
Enthusiast	HG-EN-0608	W 6' x L 8' x H 6' 6"	Green	\$899



Mini Pro Greenhouse Kit

The Mini Pro also features Snap-Glas clear as glass polycarbonate. Features include 8 half-panel roof vents, 2 air intake vents, 2 hinged doors, aluminum frame components and a complete galvanized steel base kit. Precut and easy to assemble, the base and ground stakes give you an easy and attractive way to secure your greenhouse.

Model Name	Model #	Dimensions	Color	Price
Mini Pro	HG-EN-0810	W 8' x L 8' 10" x H 7'	Silver	\$1,699

FlowerHouse Greenhouses

FREE SHIPPING on these greenhouses



Flowerhouse Kits

FlowerHouse greenhouses set up in seconds with no tools required and are available in a variety of sizes. All models are constructed with the incredibly durable Gro-Tec material which is UV resistant, 100% waterproof and features rip stop protection. Features include zippered doors and windows with built-in screens, shade covers, convenient hose or power cord access, ground stakes, fiber poles, and carrying case.



28" high x 2' wide x 2' deep HG-FHPH 120 3.5' high x 3' wide x 3' deep HG-FHPH 139 HG-FHPH 146 56" high x 4' wide x 4' deep



SeedHouse Jr. SeedHouse 26" hiah 30" wide x 30" deep HG-FHSD 110



3'high 4' wide x 4' deep HG-FHSD 100



StarterHouse 3'hiah 8' wide x 4' deep HG-FHSH



RowHouse 1'hiah 12' wide x 2' deep **HG-FHRH**



SpringHouse 6-1/2' high 6' wide x 6' deep **HG-FHSP**



HotHouse 7-1/2' high 6' wide x 6' deep HG-FHHH



DreamHouse 6-1/2' high 8' wide x 8' deep HG-FHDH



FarmHouse 8' high 9' wide x 9' deep HG-FHFH



OrchidHouse 7' hiah 6' wide x 6' deep HG-FHOH



BloomHouse 8' hiah 7' wide x 7' deep HG-FHBH



DomeHouse 10' hiah 15' diameter HG-FHDO



Conservatory 10' hiah 9' diameter **HG-FHCV**

To order all Flowerhouses, refer to the chart below:

To order all riotrerilouses, refer to the chart below						
Model Name	Model #	Dimensions	Price			
PlantHouse	HG-FHPH 120	28" high x 2' wide x 2' deep	\$37			
PlantHouse	HG-FHPH 139	3.5' high x 3' wide x 3' deep	\$60			
PlantHouse	HG-FHPH 146	56" high x 4' wide x 4' deep	\$89			
SeedHouse Jr.	HG-FHSD 110	26" high x 30" wide x 30" deep	\$42			
SeedHouse	HG-FHSD 100	3' high x 4' wide x 4' deep	\$69			
StarterHouse	HG-FHSH	3' high x 8' wide x 4' deep	\$105			
RowHouse	HG-FHRH	1′ high x 12′ wide x 2′ deep	\$87			
SpringHouse	HG-FHSP	6-1/2' high x 6' wide x 6' deep	\$192			
HotHouse	HG-FHHH	7-1/2' high x 6' wide x 6' deep	\$233			
DreamHouse	HG-FHDH	6-1/2' high x 8' wide x 8' deep	\$295			
FarmHouse	HG-FHFH	8' high x 9' wide x 9' deep	\$375			
OrchidHouse	HG-FHOH	7' high x 6' wide x 6' deep	\$220			
BloomHouse	HG-FHBH	8' high x 7' wide x 7' deep	\$218			
DomeHouse	HG-FHDO	10' high x 15' diameter	\$540			
Conservatory	HG-FHCV	10' high x 9' diameter	\$431			

Easy2Build Poly Greenhouse



Easy2Build Greenhouse

>> Width: 6'; Height: 7' 2"

▶ Length: 8'

→ Heavy gauge extruded aluminum frame slides together easily and fastens with bolts

→ High clarity, three year rated greenhouse film

The Easy-2-Build requires only a Phillips screwdriver, pliers and around two hours to assemble. Patented EasyLock polyethylene locking system means that the greenhouse cover is easily replaced in less than an hour every 3rd year.

Model Name	Model #	Dimensions	Price
Easy2Build	HG-EB 608	W 6' x L 8' x H 7' 2"	\$589
Easy2Build	HG-EB 610	W 6' x L10' x H 7' 2"	\$629

Lean-To Greenhouses



Traditional Lean-To Kits

Add grace and beauty to your home with a beautiful Traditional Series Lean-to Glass Greenhouse. Sturdy aluminum frame and tempered safety glass offers year round durability for almost any location. Prices include automated roof vents, lockable door and shipping to any location in North America (except Alaska).

- >> Heavy-duty engineered aluminum frame with painted finish
- ▶ Storm door with locking latch and tempered glass windows
- > Up to 6 automated roof vents depending on size
- ▶ Lifetime warranty on frame, 10 year on coverings
- ▶ All stainless steel hardware needed to build the greenhouse
- → Green or Bronze color available for an additional cost

To order a Lean-To on this page, refer to the chart below:

Name	Model #	Dimensions	Color	Price
Traditional	HG-BCTL 0812W	Width 8' 5" x Length 12' 8"	White	\$4,995
Traditional	HG-BCTL 1012W	Width 10' 5" x Length 12' 8"	White	\$5,640
Traditional	HG-BCTL 1220W	Width 12'6" x Length 20'10"	White	\$9,695
Traditional	HG-BCTL 1420W	Width 14'6" x Length 20'10"	White	\$10,570
Pacific	HG-BCPL 0812W	Width 8' 3" x Length 12' 5"	White	\$5,570
Pacific	HG-BCPL 1012W	Width 10' 3" x Length 12' 5"	White	\$6,675
Pacific	HG-BCPL 1216W	Width 12' 4" x Length 16' 6"	White	\$9,995
Pacific	HG-BCPL 1418W	Width 14' 4" x Length 18' 6"	White	\$10,995
CC Curved	HG-CCG 0612W	Width 6' 3" x Length 12' 6"	White	\$3,695
CC Curved	HG-CCG 0812W	Width 8' 3" x Length 12' 6"	White	\$4,270
CC Curved	HG-CCG 1012W	Width 10' 4" x Length 12' 6"	White	\$5,160
CC Curved	HG-CCG 1220W	Width 12' 4" x Length 20' 8"	White	\$8,895
CC Straight	HG-CCGS 0812W	Width 6' 3" x Length 12' 6"	White	\$4,270
CC Straight	HG-CCGS 1012W	Width 8' 3" x Length 12' 6"	White	\$5,160
CC Straight	HG-CCGS 1220W	Width 10' 4" x Length 12' 6"	White	\$7,175
CC Straight	HG-CCGS 1420W	Width 12' 4" x Length 20' 8"	White	\$8,815
Sunshine	HG-SGLT-48	D 4' 3" x L 8' x H 7' 3-1/2"	Wood	\$1,175



Pride-of-the-Pacific Lean-To Kit

- → Pre-fabricated, green or white heavy-duty aluminum frame
- ⇒ Single thick glass with curved eave
- → Automatic Roof Vents
- ▶ Premium glass/screen, lockable door with sliding panel for ventilation



Cross Country Curved Lean-To Kit

- ▶ Pre-fabricated, green or white heavy-duty aluminum frame
- ▶6mm twin-wall polycarbonate
- **▶** Automatic Roof Vents
- ▶ Premium glass/screen, lockable door with sliding panel for ventilation



Cross Country Straight Lean-To Kit

It's the same greenhouse as the curved-eave Cross Country except with straight eaves. Both Lean-To's include an aluminum capping system which ensures the panels will stay on the greenhouse in high winds. The standard height of the side walls is 5'6", giving ample room inside for tall gardeners and hanging baskets.

Sunshine Lean-To Gardenhouse



Sunshine Lean-To Kit

- Width: 8'; Depth: 4' 3"
- → Height: 7'3-1/2" at house sloping to 5'6-1/2"
- → (2) hinged doors, one on each side of lean-to
- ▶ Pre-cut 4mm twin-wall polycarbonate panels
- ⇒ 5 year warranty

Brighten up your patio or deck with this beautiful minigreenhouse. Made from redwood, this lean-to style structure is designed to attach to a smooth vertical wall (owner is responsible for selecting flashing and fasteners appropriate for the existing wall type). The lean-to has two doors, one at each end. Includes shatter-proof 4mm polycarbonate panels. Shipping Weight: 191 lbs.

HG-SGLT-48 *Redwood Lean-To Greenhouse Kit* \$1,175

Shade Cloth

Constructed of high density polyethylene, the tough lockstitch design of this knitted material resists rips, tears and fraying while reducing wind speed and heat build up.

Colored Shade Cloth



Model #	Color	Density	6′	12′
SC-GR60	Green	60%	\$0.98	\$2.00
SC-SMB	Smoke Blue	75%	\$1.74	\$3.50
SC-TAN	Saddle Tan	75%	\$1.80	\$3.60
SC-RED	Red	80%	\$1.09	\$2.18

^{*}NOTE: Prices per lineal foot


White Shade Cloth





Model #	Density	6′	8′	12′	20′	26′	34′
SC-WH22	22%	\$0.83	n/a	\$1.60	n/a	n/a	n/a
SC-WH40	40%	\$1.02		\$2.01	\$3.35	\$4.35	\$5.64
*\ \$ Gr <u>E</u> \W ; [50 _p	er lin 50 1%ot	\$1.26	\$1.68	\$2.52	\$4.16	\$5.49	\$6.87

Black Shade Cloth



Model #	Density	6′	8′	12′	20′	26′	34′
SC-BL30	30%	\$0.69	n/a	\$1.39	\$2.31	\$3.03	\$3.93
SC-BL40	40%	\$0.69	\$0.92	\$1.39	\$2.31	\$3.03	\$3.93
SC-BL50	50%	\$0.76	\$1.02	\$1.52	\$2.54	\$3.33	\$4.32
SC-BL60	60%	\$0.83	\$1.11	\$1.66	\$2.48	\$3.63	\$4.68
SC-BL70	70%	\$0.97	n/a	\$1.94	\$3.23	\$4.22	\$5.43
SC-BL80	80%	\$1.19	n/a	\$2.31	\$3.93	\$5.14	\$6.70
SC-BL90	90%	\$1.25	n/a	\$2.50	n/a	n/a	n/a

*NOTE: Prices per lineal foot

Aluminet Shade Cloth











Aluminet is a special knitted screen made from metalized HDPE giving the fiber durability and longevity. These properties allow Aluminet to function like a mirror during summer months as it's unique aluminized fibers reflect unwanted sunlight and heat.


Model #	Density	7′	14′	21′	28′
SC-AL40	40%	\$1.93	\$3.86	\$5.79	\$7.72
SC-AL50	50%	\$2.08	\$4.16	\$6.23	\$8.31
SC-AL60	60%	\$2.23	\$4.45	\$6.68	\$8.90
SC-AL70	70%	\$2.45	\$4.90	\$7.35	\$9.79

*NOTE: Prices per lineal foot

Shade Cloth Accessories







Model #	Name	Description	Price
SC-9000	Plastic Grommets	Do-it-yourself fasteners - 50 count	\$14.00
SC-9001	Rope Cleats	Mounts to greenhouse - 10 count	\$8.00
SC-9005	Zip Ties	12" long - 100 count	\$7.00

Ground Cover



Polypropylene Ground Cover

Our woven polypropylene ground cover offers unbeatable UV protection to keep weeds in the dark. Stripes every 12 inches help organize the retail yard or act as a guide for positioning plants.

Model #	Description	Price
GR-SB32-3	3' wide x 300' long bulk	\$60
GR-SB32-4	4' wide x 300' long bulk	\$80
GR-SB32-6	6' wide x 300' long bulk	\$119

Polyethylene Greenhouse Film

4 Yr - 6 Mil Clear Film



4 Year Clear Greenhouse Film

Our Standard Greenhouse Film: 6 mil thickness for superior durability, plus excellent 91% light transmission. Four year warranty against UV degradation. Easy installation. A variety of standard sizes are available. GF-6MC

Quantity Discounts Available!

>> Free Freight on orders greater than 100,000 Square Feet → 10% Quantity Discount and Free Freight on orders greater than 167,000 Square Feet

Overwintering Film - 3 Mil

Overwintering Film, 3 Mil

Although lighter, this new super strength 3-mil film has much better tear strength, stronger folds and takes greater energy to puncture than the 4mil co-poly currently available. Plus, it's 25% less film to dispose of next spring.

White - GF-4MW Clear - GF-3MC

4 Yr - 6 Mil White Film



4 Year White Greenhouse Film

55% light transmission of this 6 mil film lowers temperatures by reflecting solar heat away before it enters the greenhouse. Use anywhere cooling is a priority, particularly over Garden Centers, Orchid Houses or Poly-covered Livestock Houses. GF-6MW

Overwintering Film - 5 Mil



Overwintering Film, 5 Mil

Our 5 Mil Overwintering film is recommended over the 3 Mil when severe weather is a concern.

Clear - GF-5MC White - GF-5MW


Polyethylene film can be ordered in standard widths to any length.

Multiply the price per lineal foot below by the length desired to order.

Stock sizes are available from our warehouse. Visit **www.greenhouseMEGAstore.com** to see prices.

Model #	Description	Thickness	12′	16′	20′	24′	28′	32'	36′	40′	44'	48′	52'
GF-6MC	4 Year - 6 Mil Clear	6 mil	\$1.24	\$1.66	\$2.09	\$2.48	n/a	\$3.31	\$3.73	\$4.14	\$4.35	\$4.97	\$5.38
GF-6MW	4 Year - 6 Mil White	6 mil	n/a	\$1.82	\$2.28	\$2.73	n/a	\$3.64	\$4.09	n/a	n/a	\$5.46	n/a
GF-3MC	Overwintering - 3 Mil Clear	3 mil	n/a	\$0.61	n/a	\$0.91	\$1.09	\$1.22	n/a	n/a	n/a	\$1.83	n/a
GF-4MW	Overwintering - 3 Mil White	3 mil	n/a	\$0.51	n/a	\$0.77	\$0.92	\$1.02	n/a	n/a	n/a	\$1.53	n/a
GF-SMC	Overwintering - 5 Mil Clear	5 mil	n/a	\$1.02	n/a	\$1.52	\$1.82	\$1.82	n/a	n/a	n/a	\$3.04	n/a
GF-SMW	Overwintering - 5 Mil White	5 mil	n/a	\$0.85	n/a	\$1.28	\$1.53	\$1.70	n/a	n/a	n/a	\$2.55	n/a

Accessories



Spring Lock **Fastening** System

Spring Lock is an economical way to secure

coverings against high wind conditions. The system requires two sections. The top section is available with either a Galvanized or PVC Spring which holds the covering snug into the galvanized base section.

Each section are sold separately.

GF-9002 GALVZ 6' Galvanized Top \$1.70 **GF-9002 PVC** 6' PVC Spring Top \$1.95 **GF-9001 06** 6' Galvanized Base \$6.00 **GF-9001 12** *12' Galvanized Base* \$12.00



Poly Inflation Kit

Inflate two sheets of polyethylene for roof and/or sidewalls. Kit includes blower and mounting hardware. 115v power source.

\$105.00

GF-INFL Poly Inflation Fan Kit



Inflation Fan Jumper Kit

Includes 3' of jumper hose to connect 2 layers of poly film from roof to side wall to inflate airspace in both locations.

GF-9003 3' Jumper Hose w/connectors \$26.00



Polypropylene **Batten Tape**

Used for attaching poly greenhouse film to wood framing with Bostitch tacker.

GF-9007 2.75" x 100 yard roll - black **\$29.25**



Poly Patching Tape

Heavy-duty UV protected tape repairs minor tears in polyethylene greenhouse film.

4" wide x 48' long roll \$15.00 **GF-PPT 06** \$19.30 6" wide x 48' long roll **GF-PPT 10** 10" wide x 24' long roll \$16.00

Polycarbonate Panels

Corrugated Polycarbonate

Corrugated Polycarbonate Panels

Dynaglas corrugated polycarbonate sheets are light weight, virtually unbreakable and come with a 10 year warranty against discoloration. Panels are available in either 49.6" or 73.6" standard widths.

Model #	Color	Width	Length (cost per foot)
CPC-CL 50	Clear	49.6"	\$5.44
CPC-CL 74	Clear	73.6"	\$7.90
CPC-OP 50	Opal	49.6"	\$5.89
CPC-OP 74	Opal	73.6"	\$8.59
CPC-BR 50	Bronze	49.6"	\$5.89
CPC-BR 74	Bronze	73.6″	\$8.59




Pricing

The panels are priced by the cost per foot for length. Take the number of feet of panels you need by the price shown in the tables to get your cost.

Crating

A \$120 charge must be added to all polycarbonate orders for the individual wood crates that are constructed to protect polycarbonate panels during motor freight shipment.

Multi-Wall Polycarbonate



Multi-Wall Polycarbonate Panels

Multi-Wall polycarbonate provides clarity, durability and strength. Energy efficiency is increased because the panels have an insulating air-filled space between the inner and outer wall. 8mm is the industry-standard thickness for most double layer polycarbonate products in the commercial greenhouse market, but 6mm, 10mm, and 16mm are also available.

Model #	Color	Thickness	Width	Length (cost per foot)
CPC-CL6-48	Clear	6 mm	48"	\$6.20
CPC-CL6-72	Clear	6 mm	72″	\$9.29
CPC-CL8-48	Clear	8 mm	48"	\$6.62
CPC-CL8-72	Clear	8 mm	72"	\$9.94
CPC-CL10-48	Clear	10 mm	48"	\$9.87
CPC-CL10-72	Clear	10 mm	72"	\$14.80
CPC-CL16-48	Clear	16 mm	48"	\$15.90
CPC-CL16-72	Clear	16 mm	72″	\$21
CPC-OP6-48	Opal	6 mm	48"	\$6.87
CPC-OP6-72	Opal	6 mm	72"	\$10.30
CPC-OP8-48	Opal	8 mm	48"	\$7.19
CPC-OP8-72	Opal	8 mm	72″	\$10.79
CPC-OP16-48	Opal	16 mm	48"	\$18.10
CPC-OP16-72	Opal	16 mm	72"	\$25.40
CPC-BR6-48	Bronze	6 mm	48"	\$6.87
CPC-BR6-72	Bronze	6 mm	72"	\$10.30
CPC-BR8-48	Bronze	8 mm	48"	\$7.19
CPC-BR8-72	Bronze	8 mm	72"	\$10.79
CPC-BR16-48	Bronze	16 mm	48"	\$18.10

Solexx Panels



Solexx Polyethylene Panels

Strong, durable, and lightweight with many useful applications. The translucent greenhouse plastic transmits 70-75% soft diffused light, encouraging lush plant growth. The strength of the greenhouse covering provides maximum wind and snow protection. The trapped air space in the insulated greenhouse covering provides optimal solar heat collection to keep your heating costs low.

Solexx high density polyethylene greenhouse panels are mildew, water, and chemical resistant and they will not yellow. A double ultraviolet treatment filters out harmful rays and extends the life of the panels.

Panels

Model #	Density	Dimensions	Length
CPC-SL3P-429	3.5 mm	42" wide x 99" long	\$30.50
CPC-SL3P-421	3.5 mm	42" wide x 146" long	\$39.50
CPC-SL3P-499	3.5 mm	49.5" wide x 99" long	\$39.50
CPC-SL3P-491	3.5 mm	49.5" wide x 146" long	\$59
CPC-SL5P-429	5 mm	42" wide x 99" long	\$45.50
CPC-SL5P-421	5 mm	42" wide x 146" long	\$71.50
CPC-SL5P-499	5 mm	49.5" wide x 99" long	\$49.50
CPC-SL5P-491	5 mm	49.5" wide x 146" long	\$73.50

Per Linear Foot

Model #	Density	Dimensions	Length (cost per foot)
CPC-SL3	3.5 mm	4'1" wide x Up to 1000' long	\$4.40
CPC-SL5	5 mm	4'1" wide x Up to 700' long	\$5.90

Bulk Rolls

Model #	Density	Dimensions	Length
CPC-SL3R-4	3.5 mm	49.5" wide x 400' long	\$1,777
CPC-SL3R-6	3.5 mm	49.5" wide x 900' long	\$3,628
CPC-SL5R-3	5 mm	49.5" wide x 300' long	\$1,705
CPC-SL5R-6	5 mm	49.5" wide x 600' long	\$3,383

Solexx Panel Accessories

Model #	Description	Price
CPC-CL4	4' H-Channel Profile for connecting Solexx	\$4.60
CPC-CL6	49" U-Profile for trimming Solexx	\$4.60

Greenhouse Insulation



Tempshield Insulation

Two layers of 5/32" barrier bubble film laminated between two layers of foil. The highly reflective (97%) foil layer makes TempShield™ a perfect solution for winterproofing the sidewalls of any greenhouse.

Model #	Description	Price
IN-TSD-75	48" wide by 75' long	\$159
IN-TSD-125	48" wide by 125' long	\$206
IN-TSD-01	48" wide - Sold Per Linear Foot	\$1.58
IN-PFT-2150	2" x 150' roll of tape for sealing	\$10

Plant Protection Fabrics



Thermal Blanket, 3 oz.

White, non-woven, needle punched polypropylene material. Designed to allow rain and irrigation through to your nursery stock, while holding in precious heat. Perfect for late fall and early spring applications.

Model #	Description	Price
GR-DTB-3	3' wide x 250' long	\$54.50
GR-DTB-6	6' wide x 250' long	\$106.50
GR-DTB-12	12′ wide x 250′ long	\$213
GR-DTB-15	15' wide x 250' long	\$266.50

N-Sulate Protection Fabric

Medium weight, permeable, UV treated fabric designed to protect plants the freezing temperatures.

Model #	Description	Price
GR-NS-10	12' wide x 10' long	\$9
GR-NS-250	12′ wide x 250′ long	\$123
GR-NS-500	12′ wide x 500′ long	\$225

Exhaust Fans and Shutters



J&D Ventilation Package

Save money by ordering a complete ventilation package from the Greenhouse Megastore. This J&D package consists of our commercial quality exhaust fan, motorized inlet shutter(s), and dampproof 2-stage thermostat.

- >> Commercial quality exhaust fan with exterior aluminum shutter
- ➤ Motorized aluminum shutters used as free-air exhaust
- ▶ 2-stage damp proof cooling thermostat

Model #	CFM	Description	Price
FA-VPK1212	1050	12" fan, 18" shutter, thermostat	\$258
FA-VPK1620	2000	16" fan, (2) 18" shutters, thermostat	\$285
FA-VPK1622	2000	16" fan, 24" shutter, thermostat	\$370
FA-VPK2020	4300	20" fan, (2) 24" shutters, thermostat	\$425
FA-VPK2430	6125	24" fan, (2) 30" shutters, thermostat	\$499



J&D Shutter Fans

Each fan features heavy duty chrome plated OSHA approved guards and strong, durable aluminum shutters.

- ▶ Remove unwanted condensation
- ▶ Eliminate heat build-up inside your buildings
- ► Improve air quality

Model #	CFM	Description	Price
FA-VSF-12	1050	12" diameter - 115/230v	\$127
FA-VSF-12C	1050	12" diameter - 115v - with cord	\$134
FA-VSF-161	2000	16" diameter - 115/230v	\$138
FA-VSF-161C	2000	16" diameter - 115v - with cord	\$145
FA-VSF-201	2750	20" diameter - 115/230v	\$163
FA-VSF-201C	2750	20" diameter - 115v - with cord	\$171
FA-VSF-20	4300	20" diameter - 115/230v	\$192
FA-VSF-20C	4300	20" diameter - 115v - with cord	\$201
FA-VSF-24	6125	24" diameter - 115/230v	\$222
FA-VSF-24C	6125	24" diameter - 115v - with cord	\$231



J & D Aluminum Shutters

Economy priced aluminum shutters perfect for just about any inlet or outlet venting application.

- → Heavy extruded aluminum frame
- → Available with 115v motor kit

Model #	CFM	Description	Price
FA-VRSG-12A	500	12" shutter w/motor kit	\$93
FA-VRSG-12X	500	12" shutter only	\$25
FA-VRSG-16A	890	16" shutter w/motor kit	\$97
FA-VRSG-16X	890	16" shutter only	\$40
FA-VRSG-18A	1125	18" shutter w/motor kit	\$100
FA-VRSG-18X	1125	18" shutter only	\$50
FA-VRSG-20A	1388	20" shutter w/motor kit	\$109
FA-VRSG-20X	1388	20" shutter only	\$53
FA-VRSG-24A	2000	24" shutter w/motor kit	\$112
FA-VRSG-24X	2000	24" shutter only	\$56
FA-VRSG-30A	3125	30" shutter w/motor kit	\$135
FA-VRSG-30X	3125	30" shutter only	\$78
FA-VRSG-36A	5000	36" shutter w/motor kit	\$144
FA-VRSG-36X	5000	36" shutter only	\$84
FA-VRSG-40A	6300	40" shutter w/motor kit	\$167
FA-VRSG-40X	6300	40" shutter only	\$108
FA-VRSG-42A	7000	42" shutter w/motor kit	\$182
FA-VRSG-42X	7000	42" shutter only	\$123
FA-VRSG-48A	9000	48" shutter w/motor kit	\$195
FA-VRSG-48X	9000	48" shutter only	\$136
FA-VRSG-54A	12000	54" shutter w/motor kit	\$207
FA-VRSG-54X	12000	54" shutter only	\$147
FA-VRSG-60A	14000	60" shutter w/motor kit	\$250
FA-VRSG-60X	14000	60" shutter only	\$191



Typhoon Exhaust Fans

Each fan assembly includes slant wall housing, aluminum shutters, zinccoated guard and motor. For models available with cone, call customer service at 1-888-281-9337

Model #	CFM	Description	Price
FA-VNSF24S850	7100	24" direct drive - 115/230v	\$412
FA-VNS30S850	9800	30" direct drive - 115/230v	\$458
FA-VNS36D	12000	36" direct drive - 230/460v	\$517
FA-VNS36S	12000	36" belt drive - 115/230v	\$640
FA-VNS36S1	16000	36" belt drive - 115/230v	\$669
FA-VNS42S	18000	42" belt drive - 115/230v	\$669
FA-VNS42S2	18000/12700	42" belt drive - 230v	\$752
FA-VNS48S	21800	48" belt drive - 115/230v	\$879
FA-VNS48S6	21900	48" belt drive - 115/230v	\$930
FA-VNS50S	23980	50" belt drive - 115/230v	\$894

Circulation Fans



EZ-Breeze Basket Fan

Our EZ-Breeze HAF circulation fan is the answer to your air circulation needs.

- ➤ Variable speed motor
- → Mounting bracket included

Model #	CFM Hi/Low	Description	Price
FA-VDB12	1436/500	12" w/ 6' cord	\$99
FA-VDB16	2394/840	16" w/ 6' cord	\$108
FA-VDB20	3492/1220	20" w/ 6' cord	\$112
FA-VDB24	6715/2350	24" w/ 6' cord	\$169



HAF Fan

Our HAF Fan allows for more air flow and a much wider air pattern in your greenhouse.

- **▶** Energy efficient
- >> Fan guard will not corrode

Model #	CFM	Description	Price
FA-VBG-08	466	1/100 HP 115 Volt	\$121
FA-VBG-12	2600	1/10 HP 115/230 Volt	\$137
FA-VBG-20	6000	1/3 HP 115/230 Volt	\$169
FA-VBG-24	8500	1/2 HP 115/230 Volt	\$197
FA-VBG-36A	11,200	1/2 HP 115/230 Volt	\$229



Circulating Fan

These affordable fans are a great solution for air circulation and cooling in clean, dry environments.

- ▶ Long, reliable life
- → 2-speed UL listed
- ▶ Quiet operating

Model #	CFM Hi/Low	Description	Price
FA-DYCC-20	3714/2626	Pedestal Mounted	\$230
FA-DYCC-20	3714/2626	Wall/Ceiling Mounted	\$180
FA-DYCC-24	5465/3805	Pedestal Mounted	\$249
FA-DYCC-24	5465/3805	Wall/Ceiling Mounted	\$195

Autovent Opener



Bayliss Autovent Opener

As the air in the greenhouse heats up it also heats the powertube in the vent opener. The hotter the temperature the wider the opening.

Model #	Description	Price
GA-1007	Bayliss Autovent Opener	\$60
GA-1007T	Replacement Tube	\$28.60

Evaporative Coolers



Evaporative System Package

Outdoor air is cooled by Evaporative Cooler (located outside) and discharged into greenhouse. Hot air is exhausted through outlet shutter which operates automatically on pressure differential.

Model #	CFM	Description	Price
EV-PAK-20	2000	Cooler, 24" Shutter, Thermostat	\$765
EV-PAK-26	2600	Cooler, 30" Shutter, Thermostat	\$1001
EV-PAK-30	3000	Cooler, (2) 24" Shutter, Thermostat	\$1271
EV-PAK-44	4400	Cooler, (1) 20" & (1) 24" Shutter, Thermostat	\$1408



Greenhouse Evaporative Cooler

This ultra slim model fits into places where other coolers won't. Easy to install and maintain.

- → Twin 360° multidirectional grills
- ▶6' cord with grounded plug

Model #	Description	Price
EV-WH2902	1/8 hp., 115V, 2 speed motor	\$495



Portable Evaporative Cooler - 150

Cools up to 150 SF by 10-15 degrees.

- ▶ 4 gallon reservoir
- ➤ Three speed motor (1/10 HP)
- → Optional CT-1000 recommended

Model #	Price
QC8D3	\$375



Portable Evaporative Cooler - 600

Cools up to 600 SF by 10-15 degrees.

- ▶ 10.5 gallon reservoir
- ▶ Three speed motor (1/7 HP)
- → Optional CT-1000 recommended

Model #	Price
QC16D3	\$615

Heating Equipment

Portable Heaters



Super Warm 10 Kerosene Heater

The Super Warm 10 will burn with a continuous blue flame for up to 19 hours on one filling (2.5 ltr). Complete with handle and kerosene level indicator.

→ Heats greenhouse up to 8'x 12' (108 sq.ft.)

Model #	Price
HT-PAR-692	\$129
HT-PAR-WIC-692	\$14.50



The Big Red Heater

The Big Red Heater will burn with a continuous blue flame for up to 16 hours on one filling (4 ltr). Complete with handle and kerosene level indicator.

→ Heats greenhouse up to 8' x 14' (150 sq.ft.)

Model #	Price
HT-PAR-591	\$149
HT-PAR-WIC-591	\$14.50



Portable Forced Air Heater

This Portable Forced Air Heater is perfect for temporary heat in workshops, agricultural buildings, worksites, and emergencies.

- ▶ Power coated finish
- >> Thermocouple operated gas valve
- ➤ Continuous electronic ignition

Model #	BTUH	Description	Price
HT-PFA-55	30,000-50,000	115v - 300 CFM	\$215
HT-PFA-35	40,000	115v - 100 CFM	\$150
HT-PFA-85	70,000 -100,000	115v - 350 CFM	\$298
HT-PFA-125	120,000 -150,000	115v - 350 CFM	\$388



Portable Propane Convection Heater

Don't lose your valuable plant during the next power outage! Use these handy, non-electric heaters to keep your greenhouse, workshop, agricultural building or worksite warm.

- ➤ Adjustable heat output
- >> Push button pilot ignitor
- ➤ Compact and lightweight
- **▶** LP Tank NOT included

Model #	BTUH	Description	Price	
HT-PCH-025	15,000 - 25,000	Heats 600 Sq. Ft.	\$115	
HT-PCH-080	50,000 - 80,000	Heats 1900 Sq. Ft.	\$150	
HT-PCH-200	75,000 - 200,000	Heats 4700 Sq. Ft.	\$160	



Portable Electric Heater, 120 V

These small units come with high temperature plug and cord. Audible alarm sounds to indicate an overheating situation.

- ▶ Power light indicator
- ▶ 4436/5120 BTUH
- >> Resettable thermal switch

Model #	Price
HT-2000	\$49.00



Portable Electric Heater, 208 V

Light enough to carry, yet provide heat for large areas. These heavyduty units include protective steel intake and discharge grills.

- → 6 foot cord
- >> Resettable thermal switch
- ▶ 19110/14335 BTUH

Model #	Price
HT-2001	\$153



Dyna-Glo Portable LP Heater

- **№**8000 BTUH
- Heats up to 250 sq. ft.
- ⇒ Uses 1lb propane cylinder
- → Not for elevations over 4500 feet
- >> Free standing or wall mount

Model #	Price
HT-DGPH	\$99

Algarve Quartz Electric Heater

Provides efficient radiant heat for indoor and outdoor applications.

- ➤ Available as 120V or 220V
- ▶ Less than 10¢/hr. to operate
- > Lamp life 1100 hours

Model #	Price
HT-ALG-212B	\$320
HT-ALG-220B	\$340



Portable Propane Infrared Heater

These compact, radiant infra-red heaters are clean-burning and provide efficient, clean, high output radiant heat.

- ▶ Lightweight and portable
- >> Comes complete with regulator
- >> Propane cylinder not included
- Match light ignition

Model #	BTUH	Description	Price
HT-TTH-15	10,000 - 15,000	3 Heat Settings	\$55
HT-TTH-30	10,000 - 30,000	6 Heat Settings	\$90

Heating Equipment

Modine Heaters





Modine PDP Power-Vented Unit Heater

The PDP (propeller) High Efficiency II gas-fired unit heaters feature a blower-powered vent exhaust. This vent forces heater exhaust fumes outside of the heated structure.

- → Able to vent vertically or horizontally
- → A level hanging mechanism for easy field adjustments
- ▶ 100% shut-off
- ▶ Power exhaust can be rotated 180 degrees

Model #	BTUH	Description	Price
PDP150A-NG	120,000	115v - Natural Gas	\$889
PDP150A-LP	120,000	115v - Propane Gas	\$889
PDP175A-NG	140,000	115v - Natural Gas	\$941
PDP175A-LP	140,000	115v - Propane Gas	\$941
PDP200A-NG	160,000	115v - Natural Gas	\$995
PDP200A-LP	160,000	115v - Propane Gas	\$995
PDP250A-NG	200,000	115v - Natural Gas	\$1,205
PDP250A-LP	200,000	115v - Propane Gas	\$1,205
PDP300A-NG	240,000	115v -Natural Gas	\$1399
PDP300A-LP	240,000	115v - Propane Gas	\$1399
PDP350A-NG	280,000	115v -Natural Gas	\$1650
PDP350A-LP	280,000	115v - Propane Gas	\$1650

Dayton Utility Heater

Free Shipping

Dayton Electric Utility Heater

This sturdy electric heater can provide primary or supplemental heating in greenhouses, garages, warehouses, and more.

- >> Horizontal and downflow in one unit
- **▶** Built-in thermostat
- ▶ Ceiling-mount bracket included
- → Automatic fan delay control

Model #	BTUH	Description	Price
HT-UTIL-208	6,100 - 17,100	208 V - 270 CFM - 20.9 Amp	\$249
HT-UTIL-240	8,500 - 17,100	208/240 V - 270 CFM - 20.9 Amp	\$249



Modine Hot Dawg Unit Heater

The Hot Dawg low profile design allows it to be installed in residential or commercial applications just one inch below the ceiling.

- ➤ Available as natural or propane gas unit
- ▶ 10-year warranty on heat exchanger
- ▶ Quiet Operation

Model #	BTUH	Description	Price
HD30A-NG	24,000	Heats up to 250 Sq. Ft Natural Gas	\$450
HD30A-LP	24,000	Heats up to 250 Sq. Ft Propane Gas	\$450
HD45A-NG	36,000	Heats up to 350 Sq. Ft Natural Gas	\$495
HD45A-LP	36,000	Heats up to 350 Sq. Ft Propane Gas	\$495
HD60A-NG	48,000	Heats up to 550 Sq. Ft Natural Gas	\$525
HD60A-LP	48,000	Heats up to 550 Sq. Ft Propane Gas	\$525
HD75A-NG	60,000	Heats up to 750 Sq. Ft Natural Gas	\$548
HD75A-LP	60,000	Heats up to 750 Sq. Ft Propane Gas	\$548
HD100A-NG	80,000	Heats up to 1000 Sq. Ft Natural Gas	\$670
HD100A-LP	80,000	Heats up to 1000 Sq. Ft Propane Gas	\$670
HD125A-NG	100,000	Heats up to 1200 Sq. Ft Natural Gas	\$749
HD125A-LP	100,000	Heats up to 1200 Sq. Ft Propane Gas	\$749



Modine Electric Heater

Recommended for use in greenhouses or buildings where ceilings are low and with few obstructions.

- → Fans are accurately balanced to move air quietly
- ➤ Motors are totally enclosed and thermally protected
- ▶ Heating elements are resistant to thermal shock and vibration

Model #	BTUH	Description	Price
HER50-208	17,100	208 V - 1 Phase - 5 KW - 24.5 amps	\$554
HER50-240	17,100	240 V - 1 Phase - 5 KW - 21.3 amps	\$554
HER75-208	25,600	208 V - 1 Phase - 7.5 KW - 36.5 amps	\$637
HER75-240	25,600	240 V - 1 Phase - 7.5 KW - 31.7 amps	\$653
HER100-208	34,100	208 V - 1 Phase - 10 KW - 49.4 amps	\$724
HER100-240	34,100	240 V - 1 Phase - 10 KW - 42.9 amps	\$724
HER-LVCK-8	n/a	Low Voltage Control Kit - for 208 V	\$86
HER-LVCK-4	n/a	Low Voltage Control Kit - for 240 V	\$80
HER-TSL-23124	n/a	Line Voltage Wall Thermostat - 16/8 Amp	\$164
HER-TSL-23125	n/a	Line Voltage Wall Thermostat - 10/5 Amp	\$82
HER-TSTAT	n/a	Unit Mounted Thermostat Kit	\$47

*NOTE: HER-TSTAT and HER-LVCK cannot be used together.

Greenhouse Lighting



Fluorescent Grow Light System

This system combines a super-lightweight, adjustable aluminum fluorescent light stand with a 2-tube fluorescent fixture for an easy, convenient solution for seedlings, cuttings and low light plants.

Model #	Description	Price
GL-GTS-02	2' long system - 1950 lumens	\$64
GL-GTS-04	4' long system - 4900 lumens	\$72



4' Damp-proof Light Fixture

This durable 4' fluorescent light fixture is the perfect lighting solution for your greenhouse. Enclosed and gasketed damp-proof prevents the entry of dust, dirt, humidity, moisture or other corrosive elements that reduce standard fixture performance.

Model #	Description	Price
LT-1000	4' Light Fixture - 120V - 2 bulbs needed	\$155



Solar Light Kit

An easy to install lighting solution for small greenhouses, sheds or any small building where light is needed. Our complete kit includes a weather-proof adjustable solar panel, durable fluorescent fixture with two 8 watt bulbs, wall mounting frame and over 12' of extending cord.

Model #	Description	Price
LT-SOLAR	8.5" long 5" wide Panel, 14" long Arm	\$99



Greenhouse Light Meter

- ▶ Identify best light level of healthy plants
- ▶ Easy to use hand-held design
- ⇒ Get precise reading with two scales
- ▶ Exclusive "Zero" calibration feature
- Full two year warranty

Model #	Description	Price
GL-1024	Greenhouse Light Meter	\$29



Agrosun Fluorescent Lamp

This fluorescent fixture offers plug and play convenience and is perfect for starting seeds or growing flowers, herbs or houseplants all year round. Holds two fluorescent tubes and includes a pull chain on/off switch. Fixture is UL listed.

Model #	Description	Price
GL-2000F-24	24" Fixture - Holds 24" Tube	\$20
GL-2000F-48	48" Fixture - Holds 48" Tube	\$22
GL-2000-24	24"Tube - 975 Lumens	\$16
GL-2000-48	48"Tube - 2450 Lumens	\$17



Tek-Light Fluorescent Light

Tek-Light fixtures feature high output fluorescent lamps with an extremely high lumen per watt rating compared to standard fluorescent bulbs, making them extremely suitable for indoor cultivation purposes. Each 54 watt, 48 inch long, high output fluorescent bulb produces 5000 lumens.

Model #	Description	Price
GL-TEK-42	2 Lamp Fixture - 10,000 Lumens	\$192
GL-TEK-44	4 Lamp Fixture - 20,000 Lumens	\$270
GL-TEK-46	6 Lamp Fixture - 30,000 Lumens	\$369
GL-TEK-48	8 Lamp Fixture - 40,000 Lumens	\$429



Sun System X HP Sodium

- ▶ Remote Ballast, 120V
- Maximizer Reflector
- ▶ 5KV High Pressure Sodium Bulb
- ▶8' grounded power cord
- → 15' detachable lamp cord
- >> Louvers for cooling
- ⇒ 5 year warranty on ballast

Model #	Description	Price
GL-SSX-HPS-1000	1000 Watt Ballast, Reflector, Lamp Cord	\$350
GL-SSX-HPS-400	1000 Watt Ballast, Reflector, Lamp Cord	\$275



Sun System X Metal Halide

- ▶ Remote Ballast, 120V
- Maximizer Reflector
- ⇒ 5KV Metal Halide Bulb
- 77 SKV Wictai Hallac Balb
- ▶8′ grounded power cord
- ▶ 15' detachable lamp cord
- >> Louvers for cooling
- ⇒ 5 year warranty on ballast

Model #	Description	Price
GL-SSX-MH-1000	1000 Watt Ballast, Reflector, Lamp Cord	\$310
GL-SSX-MH-400	400 Watt Ballast, Reflector, Lamp Cord	\$250

Fertilizer Injectors



Dosmatic Model A12 Injector

This low flow injector is ideal for smaller greenhouses. It's very easy to use and provides both accuracy and reliability at lower flow rates.

Model #	Туре	Price
FI-A12-25	2.5 %	\$365
FI-A12-5	5.0 %	\$530



MiniDos Injector

Perfect for smaller greenhouses or hobby growers. Provides accurate, reliable injection of fertilizer or chemicals at flow rates as low as .03 GPM

Model #	Туре	Price
FI-MD	1%	\$295
FI-MD	2.5%	\$355
FI-MD	5%	\$499
FI-MD	10%	\$518

Propagation Mats

Dosmatic A12 Mobile Injector

Same features as standard A12 unit mounted on a rugged 12 gauge steel cart.

Model #	Туре	Price
FI-A10M	5%	\$615

Seedling Propagation Mat



Increase germination and growth with these durable, easy to use mats. Provides even bottom heat at 10-20F above room temperature for an economical price.

Model #	Description	Price
PR-HMH-1	9" x 19.5" - 20 Watt	\$24
PR-HMH-2	20" x 20" - 45 Watt	\$41
PR-HMH-4	48" x 20" - 107 Watt	\$69
PR-HMT-500	Thermostat Control	\$34.50

Dosmatic Model A30 Injector

Medium flow - good for multiple small greenhouses. Easy to use providing accuracy and reliability at all flow rates.

Model #	Type	Price
FI-A30-4	.4%	\$595
FI-A30-2	2.5%	\$495
FI-A30-5	5%	\$610



Commercial Propagating Mat, 120 V

Place your flats directly on this heavyduty, commercial quality rubber mat and get even bottom heat for starting seeds and cuttings.

Model #	Description	Price
PR-HMC-22	22" x 22" - 100 Watt	\$76
PR-HMC-46	22" x 46" - 150 Watt	\$125
PR-HMC-60	22" x 60" - 200 Watt	\$142

Dosmatic A30 Mobile Injector

Same features as standard A30 unit mounted on a rugged 12 gauge steel cart for added convenience.

Model #	Type	Price
FI-A30M	5%	\$785

Propagation Mat Controller

These controllers are for use with our Commercial Propagating Mats but can also be used with other brand mats and heat cables. 40 to 100 Deg

Model #	Description	Price
PR-HMT-1	1 Mat - 120 V - 720 Watt	\$69
PR-HMT-2	2 Mat - 120 V - 1500 Watt	\$115
PR-HMT-4	4 Mat - 120 V - 1000 Watt	\$108



Dosmatic Model A45 Injector

The non-electric proportional feed Dosmatic A45 injector is simple, accurate and easy to use. Adjustable for all your chemigation needs.

Model #	Туре	Price
FI-A40-4	.4%	\$830
FI-A40-2	2.5%	\$740



Hot House Seed Starting System

Offers increased growing success by providing gentle warmth to the planting bed and by controlling humidity under the large dome. Comes with 72 cell seedling insert.

Model #	Description	Price
PR-HH	6.5" High Dome - 11" x 22" base	\$34.00



This high flow injector will meet the needs of most large greenhouses. Adjustable for all your chemigation needs.

Model #	Туре	Price
FI-A80-2	2.5%	\$1510
FI-A80-4	.4%	\$1695



Greenhouse Benches



Easy Stack Cedar Bench System Shipping



Use as single benches or two tier. One bench is 12 1/2" tall and the other is 32" tall. Each bench gives you 24 1/2" x 48" of growing space.

Model #	Description	Price
BN-CEDAR	50"L x 26 1/4"W x 43"H	\$245



Portable Steel Bench

The sturdy design of this portable steel bench will support up to 20 pounds per square foot but is still light enough to move. The wide design of the bench legs provide increased stability and corner protectors eliminate snagging.

Model #	Description	Price
BN-PORT-204	2' wide x 4' long x 32" high	\$152
BN-PORT-308	3' wide x 8' long x 32" high	\$234
BN-PORT-312	3' wide x 12' long x 32" high	\$346
BN-PORT-404	4' wide x 4' long x 32" high	\$186
BN-PORT-408	4' wide x 8' long x 32" high	\$265
BN-PORT-412	4' wide x 12' long x 32" high	\$391
BN-PORT-508	5' wide x 8' long x 32" high	\$299
BN-PORT-512	5' wide x 12' long x 32" high	\$445
BN-PORT-608	6' wide x 8' long x 32" high	\$332
BN-PORT-612	6' wide x 12' long x 32" high	\$489



Free Shipping

Deluxe Potting Bench

The high-gloss hardwood and scrolled-metal design of this 3-tiered table make it an appealing accessory inside or outside your greenhouse. Features a large, slatted work surface as well as handy storage areas above and below.

Model #	Description	Price
BN-PB-5000	42 1/2" L x 20 1/2" D x 41 1/2" H	\$110



Aquila Red Cedar Potting Bench

This beautiful potting bench is made in British Columbia from Western Red Cedar, one of North America's great renewable resources. Includes integral plastic sink for easy disposal of cuttings plus top and bottom shelves for holding supplies.


Model #	Description	Price
BN-2000	48" W x 22" D x 58"H - 37" Bench Top Height	\$290



Dura-Bench Plastic Benchtop

This extremely durable UV protected plastic benchtop easily attaches to any wood or steel framed benches. Unlike metal bench tops, it has no sharp edges and is rust proof.

Model #	Description	Price
BN-DB	24" x 48" interlocking panel - 1.1" square holes	\$12.90



Dura-Bench Ultra Benchtop

This polypropylene plastic bench top is enginéered to replace wood, wire, and expanded metal on greenhouse benches. Designed with 1.1" x 2.1 rectangular holes for easy cleaning.

Model #	Description	Price
BN-DBU	2' x 4' panel - 1.1" x 1.2" rectangular holes	\$10
BN-DBU-CLI100	Clips to interlock panels - 100/box	\$8



Two Wests Potting Bench

Custom built aluminum potting bench features a top tray for potting and a large storage hopper which will hold an ample supply of compost & pots close to hand.

Model #	Description	Price
BN-TW-PB	21" front to back x 24" wide x 36" high	\$135



Two Wests Potting Bench Table

This invaluable little shelf is an accessory for our Two Wests Potting Bench and lets you keep everything close to hand as you work. Ideal for storing tools, rooting powder, small pots etc.

Model #	Description	Price
BN-TW-PBST	20" front to back x 12" wide x 36" high	\$55



Two Wests Potting Bench Shelf

Designed to fit neatly by the side of your Potting Bench this aluminium Side Table will give plenty of extra space for working, storage or growing.

Model #	Description	Price
BN-TW-PBS	8" wide x 24" long x 2" deep	\$17

Display Benches



Single Level Display Bench

Made of heavy-duty plastic these benches are attractive, clean, and perfect for retail display areas or greenhouses. Each bench comes standard with 18" legs.

Model #	Description	Price
BM-SLD1636	16"W x 36"L x 18"H	\$33.60
BM-SLD1666	16"W x 66"L x 18"H	\$55
BM-SLD1696	16"W x 96"L x 18"H	\$68
BM-SLD2436	24"W x 36"L x 18"H	\$38
BM-SLD2466	24"W x 66"L x 18"H	\$61
BM-SLD2496	24"W x 96"L x 18"H	\$75
BM-SLD3666	36"W x 66"L x 18"H	\$101
BM-SLD3696	36"W x 96"L x 18"H	\$108



2-Shelf Corner Display

Take advantage of wall or perimeter space with this 2 shelf 36" high corner display unit. Easy to setup and take down.

Model #	Description	Price
BM-CN2	28"W x 66"L (left) 82"L (right) x 36"H	\$343



Tri-Level Pyramid Display

Satisfies changing display needs while placing product within easy reach. Tiered arrangement is perfect for center aisles.

Model #	Description	Price
BM-TPD36	63"W x 36"L x 36"H / Top Shelf - 16"W	\$129
BM-TPD66	63"W x 66"L x 36"H / Top Shelf - 16"W	\$256
BM-TPD6681	81"W x 66"L x 36"H / Top Shelf - 36"W	\$289
BM-TPD96	63"W x 96"L x 36"H / Top Shelf - 16"W	\$276
BM-TPD9681	81"W x 96"L x 36"H / Top Shelf - 36"W	\$298



3-Shelf Wall Display

Satisfies changing display needs while placing product within easy reach. Tiered arrangement is perfect for center aisles.

Model #	Description	Price
BM-SD33636	39"W x 36"L x 36"H	\$158
BM-SD33666	39"W x 66"L x 36"H	\$258
BM-SD33696	39"W x 96"L x 36"H	\$314

Composters



Bio-Orb Composter



This unique design of this "rolling" composter makes it easy and fun to create rich compost for your garden or greenhouse! Simply load your clippings into the Bio-Orb's unique spherical design and easily roll it away to a spot in your yard. A quick tumble every few days mixes and aerates the pile producing rich organic compost in weeks! The 36" diameter Bio-Orb can create up to 13.5 cubic feet of compost.

Model #	Description	Price
SO-COBO	36" diameter - Capacity 13.5 cubic ft	\$165



Earthmaker Composter

This ingenious unit features an efficient, gravity-fed composting system. Large, 16-1/2 cubic feet capacity.

Model #	Price
SO-COMP-EM	\$249



Euro Composter

Made from 100% recycled plastic this 90 gallon (12 cubic foot) composter will convert your vegetable, fruit and garden waste into rich compost.

Model #	Price
SO-COMP	\$109



Large Euro Composter

Made from 100% recycled plastic this 170 gallon (26 cubic foot) composter will convert your vegetable, fruit and garden waste into rich compost.

Model #	Price
SO-COMP-170	\$169



Bio-Bin Composter



This light weight, easy to move bin stores and composts organic materials. Features adjustable aeration holes for faster decomposition, durable 50 mil thick black plastic construction, and more.

Model #	Description	Price
SO-COMP-BB1	29"H x 116"L unrolled - Capacity 17.6 Cubic ft	\$59

Compost Activator

Bio-Pure Compost Activator

Stimulates the composting process with concentrated bacteria and enzymes. This accelerated method provides finished compost in the shortest time possible, as little as twenty-one days.

Model #	Description	Price
SO-CA	6 ounce bottle	\$39

Humidifiers

Aquafog TurboXE Fogger



Produces a true fog for humidification, evaporative cooling or chemical application in many different industries.

Model #	Description	Price
HU-XE-330	5 GPH, 1760 CFM	\$799
HU-XE-500	12 GPH, 2160 CFM	\$810
HU-XE-1000	20 GPH, 2730 CFM	\$820

Aquafog SS700



Atomize ordinary water supplies into a very fine mist-like-fog and propel it up to 20 feet away.

Model #	Description	Price
HU-SS700-DF	Direct Feed	\$425
HU-SS700-BT	Bench Top	\$499
HU-SS700-HS	Hanging Sump	\$515

Pre-Wired Humidistat	Model #	Volt / Hz	Price
Ideal means of control for any electrically based misting system	HU-CT36	110-250 / 50/60	\$82

Greenhouse Pots



Panterra Pots

These attractive "clay-look" textured pots are designed to complement the natural beauty of your plants. Can be used as a grower or florist pot or as a decorative cover for finished potted plants. Features dual drain bottom for optimum drainage and aeration.

Model #	Diameter	Height	Quantity	Price
CN-PA-040	4"	3 3/4"	500	\$95
CN-PA-040-10	4"	3 3/4"	10	\$4
CN-PA-060	6"	5 1/8"	350	\$89
CN-PA-060-10	6"	5 1/8"	10	\$5
CN-PA-080	8″	6"	250	\$182
CN-PA-080-10	8″	6"	10	\$12.50
CN-PA-10	10″	7 3/4"	100	\$96
CN-PA-10-10	10″	7 3/4"	10	\$15.60
CN-PA-12	12"	9 1/2"	50	\$75
CN-PA-12-10	12″	9 1/2"	10	\$18.75
CN-PA-14	14"	11 3/8″	20	\$62
CN-PA-14-10	14"	11 3/8"	10	\$29



Centabella Planter

- ▶ Extra wide base for stability
- De-nests easily
- → Attractive clay colored plastic
- Dual drain bottom for root aeration and increased airflow
- → Sturdy heavy rim for product structure

Model #	Diameter	Height	Quantity	Price
CN-CBU-10-50	10 1/2"	8 1/2"	24	\$28
CN-CBU-10-50-6	10 1/2"	8 1/2"	6	\$12
CN-CBU-12-50	12 1/2"	9 1/2"	24	\$50
CN-CBU-12-50-6	12 1/2"	9 1/2"	6	\$18.75
CN-CBU-15-50	15 1/2"	12 1/2"	12	\$51
CN-CBU-15-50-10	15 1/2"	12 1/2"	4	\$20.80
CN-CBU-19-00	19″	15"	12	\$84
CN-CBU-19-00-10	19"	15"	4	\$31.20



Panterra Bowls

The classic bowl design of this attractive container features a textured clay colored finish, dual drain bottom and a wide base for increased stability, soil volume and water retention. Ideal for herb gardens, cactus arrangements, mixed annuals and flowering bulbs.

Model #	Diameter	Height	Quantity	Price
CN-PAD-08	8″	3 7/8"	250	\$139
CN-PAD-08-10	8″	3 7/8"	10	\$12
CN-PAD-10	10″	4 7/8"	100	\$77
CN-PAD-10-10	10"	4 7/8"	10	\$15
CN-PAD-12	12″	5 1/8"	50	\$59
CN-PAD-12	12″	5 1/8"	10	\$18.75
CN-PAD-14	14"	5 3/4"	50	\$78
CN-PAD-14-10	14"	5 3/4"	10	\$22.90



Elite Ultra Azalea Pots

The most commonly used grower containers.

- ▶ Ideal for Potted Flowering Plants, Foliage and more
- Dual drain bottom for optimum drainage and aeration

Model #	Color	Diameter x Height	Qty	Price
CN-AZE-6	Green	6" x 4 1/4"	320	\$64
CN-AZE-6-10	Green	6" x 4 1/4"	10	\$4
CN-AZE-65	Green	6.5" x 4 7/8"	400	\$60
CN-AZE-65-10	Green	6.5" x 4 7/8"	10	\$4.50
CN-AZE-6TC	Terra Cotta	6" x 4 1/4"	520	\$64
CN-AZE6TC10	Terra Cotta	6" x 4 1/4"	10	\$4.25
CN-AZE-8	Green	8" x 5 3/4"	250	\$79
CN-AZE-8-10	Green	8" x 5 3/4"	10	\$6.25
CN-AZE-10	Green	10" x 7 1/4"	150	\$79
CN-AZE-10-10	Green	10"	10	\$11.45



Elite Nursery Container

These black blow-molded nursery containers are ideal for small shrubs, Perennials, and Tropicals. Strong pot rims designed for easy pot de-nesting for handling in both automated and manual potting systems.

Model #	Gallons	Diameter	Height	Quantity	Price
CN-NCE-0300	1	6 1/2"	7"	60	\$14.05
CN-NCE-1000	2.5	10"	9″	60	\$31.20
CN-NCE-1200	3	11"	9 5/8"	50	\$31.50
CN-NCE-2000	5	12″	11"	50	\$35.80



Kord Regal Standard Pots

These sturdy containers feature increased soil volume compared to azalea pots and a high gloss finish for clean presentation. Ideal for Annuals, Geraniums, and Tropical Plants.

→ Attractive green finish

Model #	Diameter	Height	Quantity	Price
CN-STD-0400	4"	3 1/2"	1320	\$81
CN-STD-0400-10	4"	3 1/2"	10	\$2.75
CN-STD-45	4 1/2"	4"	1000	\$73
CN-STD-45-10	4 1/2"	4"	10	\$3
CN-STD-6-420	6"	5 3/4"	420	\$72
CN-STD-6-10	6"	5 3/4"	10	\$3.50



6" Clear Orchid Pots

Translucent pots designed specifically for orchids. Features side and bottom slits and raised drainage for optimal orchid growing.

Model #	Diameter	Height	Quantity	Price
CN-AZO-10	6"	4 1/4"	10	\$4.25
CN-AZO-45	6"	4 1/4"	450	\$91



Panterra Ovals Planters

These distinctive Oval shaped planters have a textured clay colored finish and are a popular choice for colorful flowering arrangements, herbs, annuals and tropical plants.

Model #	Length x Width x Height	Quantity	Price
CN-PAP-12	13 5/8" x 6 5/8" x 5"	50	\$51
CN-PAP-12-10	13 5/8" x 6 5/8" x 5"	10	\$17.75
CN-PAP-16	16 3/4" x 8 5/8" x 9 3/8"	50	\$75
CN-PAP-16-10	16 3/4" x 8 5/8" x 9 3/8"	10	\$19.25
CN-PAP-20	21" x 9 5/8" x 6"	50	\$81
CN-PAP-20-10	21" x 9 5/8" x 6"	10	\$23



Centabella Square Planter

These beautifully designed square planters will add value to any plant material.

→ Attractive clay color

Model #	Diameter	Height	Quantity	Price
CN-CBS-0800	7 3/4"	6"	100	\$63
CN-CBS-0950	9 1/4"	7″	70	\$71.25

Biodegradable Pots



Jiffy Peat Pots

Made from outstanding raw materials, consisting of a minimum of 50% sphagnum peat, wood fibre and lime to adjust the pH. Gives superior root penetration and good drainage.

Model #	Туре	Dimensions	Quantity	Price
CN-JP-122	Round	2 1/4 Dia. x 2 1/4 Deep	3000	\$118
CN-JP-130	Round	3" Dia. x 3" Deep	1500	\$86
CN-JP-222	Square	2 1/4 Dia x 2 1/4 Deep	2500	\$91
CN-JP-230	Square	3" Dia x 3" Deep	1000	\$91
CN-JP-340	Round	4" Dia x 4" Deep	1000	\$106



Cow Pots

Cowpots transplanting pots are made from odor-free, 100% composted cow manure. Feature natural soil-conditioning fertilizers and can be planted directly into the soil.

I	Model #	Description	Quantity	Price
I				
	CN-COWP-3	3" Square Odor-free Cow Pots	10	\$9
	CN-COWP-3	3" Square Odor-free Cow Pots	624	\$249
	CN-COWP-4	4" Square Odor-free Cow Pots	10	\$9
	CN-COWP-4	4" Square Odor-free Cow Pots	270	\$112

Accessories



Plastic Plant Labels

Our plain, white plastic plant labels are produced from high impact recycled styrene. Also, our Garden Marker pens will write on wood, plastic, metal, glass, porcelain and many other materials.

Model #	Description	Quantity	Price
CN-1000-BX-4	4" x 1/2" label	1000	\$17
CN-1000-SH	5" x 5/8" label	100	\$5
CN-1000-BX	5" x 5/8" label	1000	\$26
CN-1000-BX-6	6" x 5/8" label	1000	\$29
CN-1002-05	Garden Marker Pen	5	\$15



Metal Garden Stakes

Our metal stakes are ideal for permanent labeling. Constructed from galvanized steel wire with zinc or copper writing surface, these stakes are rust and corrosion resistant.

Model #	Description	Qty	Price
CN-1001-05	5"L Zinc surface (1"x 2 1/2")	120	\$38
CN-1001-10C	10"L with copper surface (1"x 2 1/2")	120	\$55

Hanging Containers



Saucerless Hanging Baskets

- ➤ Generous soil volume and water reservoir results in larger, healthier plants for strong retail sales.
- Saucerless Design gives the finished look of a saucered hanging pot without the added expense
- ▶ Plastic and Wire Hanger Capability

Model #	Color	Dia.	Height	Qty	Price
CN-HBS-08	Green	8 3/4"	5 1/2"	50	\$36
CN-HBS-08-10	Green	8 3/4"	5 1/2"	10	\$12
CN-HBS-08W	White	8 3/4"	5 1/2"	50	\$36
CN-HBS-08W-10	White	8 3/4"	5 1/2"	10	\$12
CN-HBS-10	Green	10 3/4"	6 3/4"	50	\$56
CN-HBS-10-10	Green	10 3/4"	6 3/4"	10	\$13
CN-HBS-10-100	Green	10 3/4"	6 3/4"	100	\$99
CN-HBS-10W	White	10 3/4"	6 3/4"	50	\$56
CN-HBS-10W-10	White	10 3/4"	6 3/4"	10	\$13
CN-HBS-12	Green	12 3/4"	7 1/2"	50	\$98
CN-HBS-12-10	Green	12 3/4"	7 1/2"	10	\$20
CN-HBS-12-10W	White	12 3/4"	7 1/2"	10	\$20
CN-HBS-12W	White	12 3/4"	7 1/2"	50	\$98



Centabella Hanging Pots

These attractive clay colored plastic hanging pots will increase the return on your investment or just look great hanging in your backyard.

- ➤ Soil volume helps grow big plants that make big impressions
- ▶ Plastic and Wire Hanger Capability

Model #	Diameter	Height	Quantity	Price
CN-CBH-1000	10 3/8"	6"	100	\$79
CN-CBH-1000-10	10 3/8"	6"	10	\$15.50
CN-CBH-1200	12 3/8"	8″	50	\$71
CN-CBH-1200-10	12 3/8"	8″	10	\$17.75



Basket Hangers

For use with any of our hanging baskets. Available as wire or plastic in either 3 or 4 strand. The plastic hangers come in green or clay color.

Model #	Description	Qty	Price
CN-HANGER-315P	15" long - 3 Strand - Green	25	\$7
CN-HANGER-315PT	15" long - 3 Strand - Clay	25	\$7
CN-HANGER-422P	24" long - 4 Strand - Green	25	\$7
CN-HANGER-422PT	24" long - 4 Strand - Clay	25	\$7



Al's Flower Pouch

Increase the value and presentation of your plants with this unique hanging pouch. Pre-cut slits save you the hassle of cutting holes while also ensuring that the flowers will be distributed evenly and consistently.

Model #	Description	Qty	Price
CN-AFP-5	5 Hole Pouch	1	\$0.80
CN-AFP-6	6 Hole Pouch	1	\$0.75
CN-AFP-10	10 Hole Pouch	1	\$0.85

Flats, Trays, and Inserts



Kord Square Pots and Carrying Trays

These green injection molded pots feature dual drainage bottoms along with an increase in soil volume over round pots to provide enhanced root development.

	Model #	Description	Quantity	Price
	CN-SQK-30	3" Square x 2.5" Depth	504	\$60
C	N-SQK-30-10	3" Square x 2.5" Depth	10	\$4
	CN-SQK-35	3.5" Square x 3" Depth	800	\$89
C	N-SQK-35-10	3.5" Square x 3" Depth	10	\$4
	CN-SQK-40	4" Square x 3.5" Depth	510	\$59
C	N-SQK-40-10	4" Square x 3.5" Depth	10	\$4.50
	CN-SQK-45	4.5" Square x 3.75" Depth	510	\$74
С	N-SQK-45-10	4.5" Square x 3.75" Depth	10	\$5

Used in conjunction with Kord Square pots, these rigid, non-cracking, reusable, carrying trays offer convenience and durability.

Model #	Description	Qty	Price
CN-TRK-1835	Tray holds (18) 3.5" Square Pots	50	\$40.50
CN-TRK-2830	Tray holds (28) 3" Square Pots	50	\$62
CN-TRK-1540	Tray holds (15) 4" Square Pots	50	\$49
CN-TRK-1545	Tray holds (15) 4.5" Square Pots	50	\$49
CN-TRKHP-1835	Tray holds (18) 3.5" Square Pots	10	\$12
CN-TRKHP-2830	Tray holds (28) 3" Square Pots	10	\$12
CN-TRKHP-418	Tray holds (15) 4" Square Pots	10	\$12
CN-TRKHP-4515	Tray holds (15) 4.5" Square Pots	10	\$12

Containers



TLC Plug Flats

Rigid enough to use without a carry tray, TLC plug flats feature die-cut holes, square corners, and deeper cells to promote healthy root development and consistent drainage. Re-engineered for improved de-nesting and uniformity.

Model #	Description	Cells	Qty	Price
CN-PLG-050	50 Square Cells	5 x 10	100	\$91
CN-PLG-072	72 Square Cells	6 x 12	100	\$91
CN-PLG-072R	72 Round Cells	6 x 12	100	\$91
CN-PLG-098	98 Square Cells	7 x 14	100	\$91
CN-PLG-128	128 Square Cells	8 x 16	100	\$91
CN-PLG-288	288 Square Cells	12 x 24	100	\$91
CN-PLG-288R	288 Round Cells	12 x 24	100	\$91
CN-PLG-338	338 Square Cells	13 x 26	100	\$91
CN-PLG-392	392 Square Cells	14 x 28	100	\$91
CN-PLG-512	512 Square Cells	16 x 32	100	\$91
CN-PLG-HP-050	50 Square Cells	5 x 10	10	\$12
CN-PLG-HP-072	72 Square Cells	6 x 12	10	\$12
CN-PLG-HP-072R	72 Round Cells	6 x 12	10	\$12
CN-PLG-HP-098	98 Square Cells	7 x 14	10	\$12
CN-PLG-HP-128	128 Square Cells	8 x 16	10	\$12
CN-PLG-HP-288	288 Square Cells	12 x 24	10	\$12
CN-PLG-HP-288R	288 Round Cells	12 x 24	10	\$12
CN-PLG-HP-338	338 Square Cells	13 x 26	10	\$12
CN-PLG-HP-392	392 Square Cells	14 x 28	10	\$12
CN-PLG-HP-512	512 Square Cells	16 x 32	10	\$12



1020 Daisy Trays

Black Standard weight injectionmolded web flat with no center or side ribs.

Model #	Dimensions	Quantity	Price
CN-FLWEB	10-1/2" x 20-7/8"	50	\$30
CN-FLWEB-10	10-1/2" x 20-7/8"	10	\$9



1020 Trays

This traditional sized thermo-formed tray is reliable and sturdy. Design allows community watering of pots, consistent bottom & side positioned drainage holes (or no holes) and easy, two-finger denesting.

Model #	Dimensions	Holes	Qty	Price
CN-FL-X1NCR	20 7/8" x 10 1/2"	Yes	100	\$63
CN-FL-X1NCR-10	20 7/8" x 10 1/2"	Yes	10	\$10
CN-FL-X2NCR	20 7/8" x 10 1/2"	No	50	\$63
CN-FL-X2NCR-10	20 7/8" x 10 1/2"	No	10	\$10



Clear Humidity Dome

Fits the black 1020 trays with holes and the black 1020 trays without holes

Model #	Dimensions	Qty	Price
CN-DOME	21 1/2" x 11 1/2" x 2 1/2"	10	\$23
CN-DOME-100	21 1/2" x 11 1/2" x 2 1/2"	100	\$145



ITML Inserts

Traditional Inserts are compatible with 1020 Trays to create compact, efficient growing systems for bedding plants

▶ 20" x 10" x 2-3/4"

Model #	Cells per pack	Packs per inserts	Total cells	Qty	Price
CN-IKN-1203	6	6	36	100	\$42
CN-IKN-1204	4	12	48	100	\$42
CN-IKN-1206	6	12	72	100	\$42
CN-IKN-1801	1	18	18	100	\$42
CN-IKN-1804	4	18	72	100	\$42
CN-IKN-606	6	6	36	100	\$42
CN-IKN-804	4	8	32	100	\$42
CN-IKN-804-EA	4	8	32	100	\$42
CN-IKN-806	6	8	48	100	\$42
CN-IKN-HP-1203	6	6	36	10	\$8
CN-IKN-HP-1204	4	12	48	10	\$8
CN-IKN-HP-1206	6	12	72	10	\$8
CN-IKN-HP-1801	1	18	18	10	\$8
CN-IKN-HP-1804	4	18	72	10	\$8
CN-IKN-HP-606	6	6	36	10	\$8
CN-IKN-HP-804	4	8	32	10	\$8
CN-IKN-HP-806	6	8	48	10	\$8



Pro-Tote Trays

Easily transport your round azalea or standard pots with these durable, reusable carrying trays.

- ▶ Raised bottom to allow air/water exchange
- ▶ Engineered for use with automated flat filling equipment

Model #	Description	Qty	Price
CN-TRS-0660	Tray holds (6) 6" Round Pots	50	\$46
CN-TRS-1040	Tray holds (10) 4" Round Pots	50	\$46
CN-TRS-1045	Tray holds (10) 4.5" Round Pots	50	\$44.25
CN-TRS-1540	Tray holds (15) 4" Round Pots	50	\$45.80
CN-TRS-1545	Tray holds (15) 4.5" Round Pots	50	\$47.80

Soil & Soil Amendments



Soil Moist Granules

Soil Moist has been developed to reduce the amount of water needed to maintain vigorous plants. When mixed in the soil and water added, these amazing crystals will soften and absorb up to 200 times their weight in water!

Model #	Description	Price
SO-MOIST-1	1lb. Jar	\$11.50
SO-MOIST-3	3lb. Tub	\$29.50
SO-MOIST-3B	3 Oz. Bag	\$3.50
SO-MOIST-8	8 lb. Tub	\$72
SO-MOIST-30	30 lb. Drum	\$250
SO-MOIST-50	50 lb. Drum	\$350

- ▶ Reduces plant waterings
- → Maintains vigorous plants
- ➤ Encourages deep root penetration
- Minimizes transplant shock
- ▶ Lasts several seasons
- ➤ Cost effective



Soil Moist Spikes

Soil Moist Spikes will soften and swell as water is absorbed to be released as needed in your soil. Each spike will store over 40 times its weight in water and can reduce waterings by as much as 50%! 18 spikes per package.

- ▶ Feeds continuously for 3-4 months
- ▶ Lasts several seasons

Model #	Price
SO-MOSP	\$2.85



Wonder Soil Wafers

Wonder Soil instant potting mix is an advanced potting medium compressed into a small 2-3/8" diameter wafer. When mixed with water this small wafer expands to an amazing 15 times its volume creating enough rich potting soil to fill (1) 4" pot.

Model #	Qty	Price
SO-WS-10	10	\$5
SO-WS-50	50	\$23
SO-WS-100	100	\$40



Wonder Soil Bricks

Wonder Soil instant potting mix is an advanced soil-less medium compressed into an easy to handle 8" x 4" x 2-1/2" brick. When mixed with water this brick expands to an amazing 8 times its volume creating 8 pounds of rich potting soil.

Model #	Price
SO-WSB	\$5

Dyna-Rok II

An all purpose, inert, soil less growing medium comprised of 90% silica. Offers high water absorbance (>150 %) making it a perfect solution for very hot/dry climates.

Model #	Description	Price
SO-DROKF40	1.4 CF, Fine Grade	\$27
SO-DROKF09	9.1 Qt., Fine Grade	\$13
SO-DROKM40	1.4 CF, Medium Grade	\$27
SO-DROKM09	9.1 Qt., Medium Grade	\$13



Pro-Mix BX, 3.8 CF Compressed Bale

Pro-Mix BX is a general purpose peat-based growing medium with vermiculite and perlite, used for the cultivation of a wide variety of plant species.

Model #	Price
SO-PMBX	\$24



Ultimate Container Mix, 1 Cubic Foot

Ultimate Container Mix is specially formulated for plants grown in hanging baskets, greenhouses and outdoor planters. Ideal under hot, sunny conditions.

Model #	Price
SO-PM-UCM	\$18



Ultimate Organic Mix, 1 Cubic Foot

Formulated with quality "approvedorganic" ingredients for growers who prefer a chemical-free potting mix. Its natural growth enhancer promotes better growth and increases yield.

Model #	Price
SO-PM-UOM	\$17.25



Ultimate Seeding Mix, 16 Qt.

The ultimate peat-based growing mix for germinating seeds. Formulated with quality horticultural ingredients for growing a wide range of plant species.

Model #	Price
SO-PM-USM	\$12.75



Coarse Perlite, 4 CF

This sterile, white propagating medium is used to keep soil loose thereby allowing air and water to reach plant's roots. Perfect amendment for propagation and more.

Model #	Price
SO-PER	\$15



Vermiculite - 4 Cubic Foot Bag

Horticultural grade Vermiculite has become a mainstay as a component of soil less growing mediums, as a soil amendment and in many other horticultural uses.

Model #	Price
SO-VER	\$20



Dyna-Gro Pro-TeKt 0-0-3

Used to promote enhanced flowering both in color and size of bloom. Contains not only major and minor elements but also Calcium and Magnesium.

Model #	Size	Price
FE-DGPT	Quart	\$10.50

Liquid Fertilizer



Jack's Orchid Bloom Booster 3-9-6

Used to promote enhanced flowering both in color and size of bloom. Contains not only major and minor elements but also Calcium and Magnesium.

Model #	Size	Price
FE-JC-0309	8 oz	\$7.20

Soil Moist 10-10-10 Disks

Controlled Release Fertilizers

In adding to absorbing and storing water, these amazing disks incorporate an 8-9 month controlled release 10-10-10 fertilizer for healthy plants - even in dry conditions. Ideal for landscape and nursery applications. 8 disks per package.

- >> Feeds continuously for 8-9 months
- ▶ Lasts several seasons

Model #	Price
SO-MOSD	\$9.50



Dyna-Gro Orchid Pro 7-8-6

Used to promote enhanced flowering both in color and size of bloom. Contains not only major and minor elements but also Calcium and Magnesium.

Model #	Size	Price
FE-DGOP	Pint	\$5.50



Osmocote 15-9-12 Fertilizer, 50 pound

Controlled-release fertilizer provides all the nutrition plants need in a single application while two sources of iron provide excellent greening.

Model #	Release	Price
FE-OS15-34	3-4 Month	\$105
FE-OS15-89	8-9 Month	\$93



Dyna-Gro Liquid Bloom 3-12-6

Used to promote enhanced flowering both in color and size of bloom. Contains not only major and minor elements but also Calcium and Magnesium.

Model #	Size	Price
FE-DGLB	Pint	\$7.80

Used to promote enhanced flower-

ing both in color and size of bloom.

Contains not only major and minor elements but also Calcium and Mag-

Size

Gallon



Osmocote 18-6-12, 50 pound

The 8-9 month formulation and 3:1:2 ratio of this industry standard makes it perfect for longer term greenhouse and container stock or year round feeding.

Model #	Price
FE-OS-1806	\$102



Dyna-Gro Foliage Pro 9-3-6

Dyna-Gro All Pro 7-7-7

nesium.

Model#

FE-DGAP

Used to promote enhanced flowering both in color and size of bloom. Contains not only major and minor elements but also Calcium and Magnesium.

Model #	Size	Price
FE-DGFP	Quart	\$12.50



Osmocote 14-14-14 Fertilizer

Controlled release technology provides balanced nutrition throughout the growing cycle. Osmocote 14-14-14 offers the ideal ratio for bedding plants, foliage and pot plant crops.

Model #	Description	Price
FE-OS14-3	3 lb box	\$10.75
FE-OS14-10	10 lb bag	\$21.50
FE-OS14-50	50 lb bag	\$96



Price

\$38



Osmocote Pro 19-5-8, 50 pound

This blend features a 8-9 month release, three sources of Nitrogen encapsulated within a polymeric shell. Designed for full season feeding of foliage and nursery stock.

Model #	Price
FE-OS-1905	\$84

Gack's sector in part per la man 19. 30-20 Blassen in Brosshar Sector in an analysis in an and an atalan in insi-

Jack's Fertilizer, 10-30-20

Use this high phosphorus formulation during periods of bud set to increase number and size of blossoms. Great for vegetable production!

Model #	Size	Price
FE-JP-1030-4	4 lb	\$14.50
FE-JP-1030-25	25 lb	\$39



Water Soluble Fertilizers

Jack's Fertilizer, 20-20-20

An industry standard, 20-20-20 is a general purpose fertilizer that is great for maintaining plants in almost any environment.

Model #	Size	Price
FE-JP-2020-4	4 lb	\$14.50
FE-JP-2020-25	25 lb	\$34



Jack's Fertilizer, 9-45-15 Plant Starter

Initial use of 9-45-15 when transplanting into cells or beds supplies the high-phosphorus ratio designed to boost root growth prior to shoots.

Model #	Size	Price
FE-JP-0945	25 lb	\$39





Jack's Fertilizer, 20-10-20

Has the traditional micronutrient levels needed for general production including propagation and all types of bedding plants.

Model #	Size	Price
FE-JP-2010	25 lb	\$30



Banrot 40WP

Provides contact and systemic action for control of damping-off and root and stem-rot diseases. Can be used in both ornamental and nursery crops.

Model #	Size	Price
CH-FG-BANR	2 lb	\$85



Jack's Fertilizer, 20-10-20 Peat Lite

Has approximately twice the level of micronutrients as a general purpose formulation providing necessary elements absent from most commercially made potting media.

Model #	Size	Price
FE-JP-2010P	25 lb	\$31



Daconil Ultrex Fungicide

Highly effective for controlling botrytis, blackspot, powdery mildew, and more in golf course turf, ornamental lawns and ornamental plants.

Model #	Size	Price
CH-FG-DAC	5 lb	\$76.50



Jack's Fertilizer, 15-16-17 Peat Lite

Similar to 20-20-20 but with over 60% nitrate nitrogen, boosted micronutrient levels and much less acidic reaction in the root media.

Model #	Size	Price
FE-JP-1516	25 lb	\$32



Banner Maxx

Provides effective broad-spectrum disease control in turf and ornamentals. Only has to be sprayed every 14 days. Controls powdery mildew and blackspot.

Model #	Size	Price
CH-FG-BANM	Pint	\$78



Jack's Orchid Special, 30-10-10

This formula emphasizes the vegetative growth stage (leaves) and will assure that the plants requirements will be satisfied as the new leaves develop and mature.

Model #	Size	Price
FE-JC-3010	4 lb	\$7.20



Subdue Maxx

Used on ornamentals. Controls damping-off and root and stem rots caused by pythium and phytophthora. Microemulsion concentrate for easy mixing and less equipment wear.

Model #	Size	Price
CH-FG-SUB	Quart	\$278



Heritage 50% DF

Controls broad spectrum of turfgrass diseases, including brown patch, Pythium and snow mold. Improves overall turf quality.

Model #	Size	Price
CH-FG-HER	4 Ounce	\$181

Olympic 6672 Fungicide

Broad-spectrum fungicide used for prevention and control of ornamental diseases of annual and perennial flowers, ground covers, and more.

Model #	Size	Price
CH-FG-OL66	Quart	\$59.50

Insecticides

Pure Neem Oil

An important part of integrated pest management strategy and affects over 400 varieties of insects. This foliar spray is 100% pure neem oil from the neem tree.

Model #	Size	Price
FE-DG-NEEM-8	8 Ounce	\$9
FE-DG-NEEM-Q	1 Quart	\$22.50
FE-DG-NEEM-1G	1 Gallon	\$73
FE-DG-NEEM-5G	5 Gallon	\$249

Avid Insecticide

Features a unique chemistry which provides a different mode of action to control mites and certain insects. Kills insects by contact and ingestion.

Model #	Size	Price
CH-IN-AVID-8	8 Ounce	\$115
CH-IN-AVID-Q	1 Quart	\$357

PyGanic 1.4 EC

Provides rapid knockdown and kill of damaging plant pests. For use in organic production. Approved for use on over 200 fruits and vegetables.

Model #	Size	Price
CH-IN-PYG	Quart	\$53

Conserve SC Insecticide

Controls thrips while retaining high numbers of beneficial insects. Works great for control of bud worms, bag worms, fall webworms, and more.

Model #	Size	Price
CH-IN-CONS	Quart	\$137



Triple-Action Plus

Contains neem oil and kills almost any kind of insect while being effective on fungus as well. For use on fruits, nuts, vegetables, and more.

Model #	Size	Price
CH-FLI-295	Pint	\$18

Gnatrol Insecticide

Highly selective, biological insecticide for the control of fungus gnat larvae in potting media high in peat moss content

Model #	Size	Price
CH-IN-GNAT	2.5 Gal.	\$94

Marathon 1% Granular

Provides highly systemic control of insects. May be applied to bedding plants, mums, poinsettias, roses and many more crops.

Model #	Size	Price
CH-IN-MAR	5 lb	\$120

Merit 75% WP

Broad-spectrum systematic wettable powder concentrate for foliar and systemic insect control in turfgrass, ornamentals, and interiorscapes.

Model #	Size	Price
CH-IN-MERIT	2 Ounce	\$90

Dormant Oil

99% unsulfonated oil. Kills over-wintering insects and insect eggs. Also kills existing scale.

Model #	Size	Price
CH-FLI-160	Pint	\$7.50

Carbaryl Garden Spray

For use on ornamentals, lawns, fruit trees, shade trees, vegetables and citrus trees to control Japanese beetles, aphids, cicada, and many others.

Model #	Size	Price
CH-FLI-280	Pint	\$12

Rose, Flower & Veg Spray

Controls aphids, spider mites, whiteflies, and other insect pests. Also controls black spot, powdery mildew, downy mildew, botrytis, plus others.

Model #	Size	Price
CH-FLI-265	Pint	\$16.50













Price

\$23.50

Growth Regulators



A-Rest Plant Growth Regulator

Helps produce plants that are more compact, uniform in height, darker in color, more able to withstand shipping and require less water.

Model #	Size	Price
CH-1000	Quart	\$79



Bonzi Plant Growth Retardant

Produces plants with shorter internodes, more branching, improved root development and deeper color.

Model #	Size	Price
CH-1001	Quart	\$175



Can be sprayed on ornamental plants grown in areas not under cover. Plants will develop shorter, more compact growth habit

Model #	Size	Price
CH-PG-BNINE	1 lb	\$116



Sumagic

Produce plants with denser, more consistent compact growth with increased plant shelf life.

Model #	Size	Price
CH-PG-SUMA	Ouart	\$127

Hormodin 2

Prepared specially for propagating many woody and semi-woody plants, including some of the evergreens.

General purpose powder designed for the home gardener or commer-

cial grower who propagates plants such as roses, carnations, poinsettias,

Size

1 lb

some shrubs, and more.

Model #

CH-RH-HOR1

Model #	Size	Price
CH-RH-HOR2	1 lb	\$25.50

Hormodin 3

Hormodin 1

Prepared specially for propagating the more difficult to root varieties, including many of the evergreens and dormant leafless cuttings.

Model #	Size	Price
CH-RH-HOR3	8 Oz	\$25

Dip-N-Grow Rooting Hormone

Most effective rooting hormones available. This liquid concentrate is easily diluted with water to obtain the necessary strength.

Model #	Size	Price
CH-1002	Pint	\$37

Root & Grow Plant Starter

Stimulates early and strong root formation. Reduces transplant shock while promoting greener, more vigorous plants.

Model #	Size	Price
CH-1005	40 Ounces	\$7

Seeders

Rooting Hormones

Rhizopon AA Tablets (20% IBA)

Use this high phosphorus formulation during periods of bud set to increase number and size of blossoms. Great for vegetable production!

Model #	Tablets	Price
CH-RPT-20	20	\$9.50
CH-RPT-200	200	\$79
CH-RPT-2500	2500	\$595

Fertilome Root Stimulator 4-10-3

Helps you establish your plantings, letting you enjoy healthy growth for many years.

Model #	Size	Price
CH-FLRS-1Q	1 Quart	\$8
CH-FLRS-1G	1 Gallon	\$20

Our Deluxe version of the Mini Wand Seeder features a handy squeeze trigger for quicker and more efficient seeding. Simple to operate with no batteries or electrical power required! Perfect for hobbyists or small growers.

Model #	Description	Price
SE-MWS2-H	Hand Operation	\$60
SE-MWS2-HF	Hand/Foot Operation	\$60

Call us or visit our website for more seeders!

Deluxe Mini Wand Seeder















1644 Georgetown Road Danville, IL 61832

To order call **1-888-281-9337**OR visit www.greenhouse **Mega**store.com

To get the best price mention this code to a sales associate or enter it on our website when you order:

FCF08



Presorted Standard
U.S. Postage
PAID
Georgetown, IL
Permit No. 12