

Parker Hannifin Corporation 300 Parker Drive Otsego, MI 49078

Phone: (269) 692-6555 Fax: (269) 694-4614 www.waterusa.parker.com

www.parker.com brass_custserv@parker.com





Water & Beverage Connectors

Products & Custom Solutions

aerospace
climate control
electromechanical
filtration
fluid & gas handling
hydraulics
pneumatics
process control
sealing & shielding



Product Specifications									
Product Category	Connection Technology	Body Material	Seal Material		Workii (1/4 Bi	ng Pres urst Pre	ssure at essure)	73° (ps	i) Temperature Range (F)
					1/4"	5/16"	3/8"	1/2"	
LIQUIfit Fractional Inch	Full stainless steel gripping ring Push button release	Engineered High- Performance Nylon	EPDM		230 [†]	230 [†]	190 [†]	160 [†]	+35° to +200°
LIQUIfit Metric	Full stainless steel gripping ring Push button release	Engineered High- Performance Nylon	EPDM	4mm 230 [†]	6mm 230 [†]	8mm 230 [†]	10mm	12mm	+35° to +200°
	Collet	Acetal	EPDM		300 [†]	300 [†]	300 [†]	250†	-20° to +180°
		Polypropylene	EPDM		150 [†]	N/A	150 [†]	150 [†]	0° to +225°
TrueSeal	Push button release	Kynar	Fluoroca	ırbon	300 [†]	N/A	300 [†]	N/A	0° to +275°
Fast & Tite	Full stainless steel gripping ring Compression	Polypropylene Nylon	Nitrile Nitrile		300 [†]	300 [†]	250 [†]	200 [†]	0° to +212° -40° to +200°
Par-Barb	Barb	Polyethylene Nylon	None None		125 [†]	125 [†]	125 [†]	125 [†]	-65° to +190° -40° to +200°
Quick Couplings	Quick Disconnect	Acetal	Nitrile		120 [†]	120 [†]	120 [†]	N/A	-40° to +180°
TrueSeal Ball Valves	Collet Push button release	Polypropylene	EPDM		150 [†]	150 [†]	150 [†]	150 [†]	0° to +225°
LIQUIfit Ball Valves	Full stainless steel gripping ring Push button release	Polypropylene	EPDM		150 [†]	150 [†]	150 [†]	150 [†]	+35° to +200°
TrueSeal Check Valves	Collet Push button release	Acetal	EPDM		150 [†]	150 [†]	150 [†]	150 [†]	+34° to +150°
Unleaded Brass	Push button release	Unleaded Brass	EPDM		t	†	†	†	0° to +200°
LIQUIfit Tubing		Polyethylene	N/A		120 [†]	145†	125 [†]	90 [†]	-80° to +150°
† Working pressur	re varies with application	and temperature.							
Product specifica	Product specifications vary with fitting configurations.								

WARNING-USER RESPONSIBILITY

FAILURE OR IMPROPER SELECTION OR IMPROPER USE OF THE PRODUCTS DESCRIBED HEREIN OR RELATED ITEMS CAN CAUSE DEATH, PERSONAL INJURY AND PROPERTY DAMAGE.

- This document and other information from Parker-Hannifin Corporation, its subsidiaries and authorized distributors provide product or system options for further investigation by users having technical expertise.
- The user, through its own analysis and testing, is solely responsible for making the final selection of the system and components and assuring that all performance, endurance, maintenance, safety and warning requirements of the application are met. The user must analyze all aspects of the application, follow applicable industry standards, and follow the information concerning the product in the current product catalog and in any other materials provided from Parker or its subsidiaries or authorized distributors.
- To the extent that Parker or its subsidiaries or authorized distributors provide component or system options based upon data or specifications provided by the user, the user is responsible for determining that such data and specifications are suitable and sufficient for all applications and reasonably foreseeable uses of the components or systems.

	NEW!	
pg 3	Fittings, Push-to-Connect LIQUIfit™	
pg 7	Fittings, Push-to-Connect TrueSeal™	Miles.
pg 9	Fittings, Compression Fast & Tite™	10
pg 12	Fittings, Barb Par-Barb	tttt-
pg 13	Fittings, Quick Disconnection Quick Couplings	
pg 14	Fittings, Push-to-Connect Low-lead Brass	
pg 14	Cartridges, Clips & Tube Supports Accessories	
pg 15	Valves, Push-to-Connect Ball Valves	
pg 15	Valves, Push-to-Connect Check Valves	
pg 17	Tubing Polyethylene	

LIQUIfit

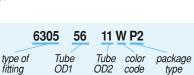
- EPDM D seal secures connection with a larger surface area than standard O-rings
- Engineered polymer allows superior mechanical strength and chemical resistance
- Full stainless gripping ring eliminates the need for locking clips
- · Release button protects and supports tubing
- · Bio-based body utilizes renewable resources
- FDA compliant











Fractional Inch

6505 Male Connector - NPTF Thread



Tube OD	Thread	Part Number	Qty. per bag
1/4	1/8	6505 56 11WP2	10
1/4	1/4	6505 56 14WP2	10
3/8	1/4	6505 60 14WP2	10
3/8	3/8	6505 60 18WP2	10
1/2	3/8	6505 62 18WP2	5
1/2	1/2	6505 62 22WP2	5

6579 Fixed Elbow – NPTF Thread



release button

engineered polymer

bio-based

material

Tube OD	Thread	Part Number	Qty. per bag
1/4	1/8	6579 56 11WP2	10
1/4	1/4	6579 56 14WP2	10
1/4	3/8	6579 56 18WP2	10
3/8	1/4	6579 60 14WP2	10
3/8	3/8	6579 60 18WP2	10

full stainless

gripping ring

EPDM D seal

6315 Female Connector - NPTF Thread



Tube OD	Thread	Part Number	Qty. per bag
1/4	1/4	6315 56 14WP2	10
3/8	3/8	6315 60 18WP2	10

6325 Faucet Connector – UNS Thread



Tube OD	Thread	Part Number	Qty. per bag
., .		6325 56 133WP2 6325 60 133WP2	

6306 Union Connector



	Tube OD1	Tube OD2	Part Number	Qty. per bag
	1/4		6306 56 00WP2	10
ı	1/4	3/8	6306 56 60WP2	10
	5/16	1/4	6306 08 56WP2	10
	5/16		6306 08 00WP2	10
	5/16	3/8	6306 08 60WP2	10
	3/8		6306 60 00WP2	10
	3/8	1/2	6306 60 62WP2	5
	1/2		6306 62 00WP2	5

6302 Union Elbow



	Tube OD1	Tube OD2	Part Number	Qty. per bag
à	1/4		6302 56 00WP2	10
	5/16		6302 08 00WP2	10
	3/8		6302 60 00WP2	10
	3/8	1/4	6302 56 60WP2	10
	3/8	1/2	6302 60 62WP2	10
	1/2		6302 62 00WP2	5

6304 Union Tee



	Tube OD1	Tube OD2	Part Number	Qty. per bag
,	1/4		6304 56 00WP2	! 10
	3/8		6304 60 00WP2	10
	3/8	1/4	6304 60 56WP2	! 10
	5/16		6304 08 00WP2	10
	1/2		6304 62 00WP2	5

6340 Union Y Connector



Tube OD	Part Number	Qty. per bag
1/4	6340 56 00WP2	10
3/8	6340 60 00WP2	10
5/16	6340 08 00WP2	10
1/2	6340 62 00WP2	5

6316 Bulkhead Union



Tube OD	Part Number	Qty. per bag
1/4	6316 56 00WP2	10
5/16	6316 08 00WP2	10
3/8	6316 60 00WP2	10
1/2	6316 62 00WP2	5

6366 Reducer



Tube OD	Stem OD	Part Number	Qty. per bag
1/4	5/16	6366 56 08WP2	10
1/4	3/8	6366 56 60WP2	10
3/8	1/2	6366 60 62WP2	5

6382 Plug-in Elbow



Tube OD	Stem OD	Part Number	Qty. per bag
1/4	1/4	6382 56 00WP2	10
1/4	3/8	6382 56 60WP2	10
5/16	5/16	6382 08 00WP2	10
3/8	3/8	6382 60 00WP2	10
1/2	1/2	6382 62 00WP2	5

6388 Plug-in Tee



Tube OD	Stem OD	Part Number	Qty. per bag
1/4	1/4	6388 56 00WP2	10
5/16	5/16	6388 08 00WP2	10
3/8	3/8	6388 60 00WP2	10
1/2	1/2	6388 62 00WP2	5

6383 Plug-in Run Tee



Tube OD	Stem OD	Part Number	Qty. per bag
1/4	1/4	6383 56 00WP2	10
5/16	5/16	6383 08 00WP2	10
3/8	3/8	6383 60 00WP2	10
1/2	1/2	6383 62 00WP2	5

6351 End Stop



Tube OD	Part Number	Qty. per bag
1/4	6351 56 00WP2	10
5/16	6351 08 00WP2	10
3/8	6351 60 00WP2	10

6326 Plug



Stem OD	Part Number	Qty. per bag
1/4	6326 56 00WP2	10
5/16	6326 08 00WP2	10
3/8	6326 60 00WP2	10
1/2	6326 62 00WP2	5

6521 Stem Adapter - NPTF Thread



Stem OD	Thread	Part Number	Qty. per bag
1/8	1/4	6521 56 11WP2	10
1/4	1/4	6521 56 14WP2	10
3/8	1/4	6521 56 18WP2	10
1/4	3/8	6521 60 14WP2	10
3/8	3/8	6521 60 18WP2	10
3/8	1/2	6521 62 18WP2	5
1/2	1/2	6521 62 22WP2	5

6322 Stem to Hose Barb



Hose Barb	Part Number	Qty. per bag
1/4	6322 56 56WP2	10
1/4	6322 60 56WP2	
5/16	6322 60 08WP2	10
3/8	6322 60 60WP2	10
3/8	6322 62 60WP2	10
	1/4 1/4 5/16 3/8	1/4 6322 56 56WP2 1/4 6322 60 56WP2 5/16 6322 60 08WP2 3/8 6322 60 60WP2

6509 Swivel Elbow - NPTF Thread



	Tube OD	Thread	Part Number	Qty. per bag
B	1/4	1/8	6509 56 11WP2	10
	1/4	1/4	6509 56 14WP2	10
-	1/4	3/8	6509 56 18WP2	10
	3/8	1/4	6509 60 14WP2	10
	3/8	3/8	6509 60 18WP2	10
	1/2	3/8	6509 62 18WP2	4
	1/2	1/2	6509 62 22WP2	4

6503 Swivel Run Tee - NPTF Thread



	Tube OD	Thread	Part Number	Qty. per bag
	1/4	1/8	6503 56 11WP2	10
	1/4	1/4	6503 56 14WP2	10
	1/4	3/8	6503 56 18WP2	10
y	3/8	1/4	6503 60 14WP2	10
	3/8	3/8	6503 60 18WP2	10
	1/2	3/8	6503 62 18WP2	4
	1/2	1/2	6503 62 22WP2	4

6508 Swivel Branch Tee - NPTF Thread



	Tube OD	Thread	Part Number	Qty. per bag
	1/4	1/8	6508 56 11WP2	10
r	1/4	1/4	6508 56 14WP2	10
	1/4	3/8	6508 56 18WP2	10
	3/8	1/4	6508 60 14WP2	10
	3/8	3/8	6508 60 18WP2	10
	1/2	3/8	6508 62 18WP2	4
	1/2	1/2	6508 62 22WP2	4

6548 Swivel Y Connector - NPTF Thread



	Tube OD	Thread	Part Number	Qty. per bag
,	1/4	1/8	6548 56 11WP2	10
	1/4	1/4	6548 56 14WP2	10
	1/4	3/8	6548 56 18WP2	10
	3/8	1/4	6548 60 14WP2	10
	3/8	3/8	6548 60 18WP2	10
	1/2	3/8	6548 62 18WP2	4
	1/2	1/2	6548 62 22WP2	4

Connect

Simply push the tubing until it bottoms out. Holding and sealing is accomplished instantaneously.



Disconnect

First, depress the manual release button, then pull the tubing out of the fitting.





LIQUIfit[™]

type of Tube Tube color package fitting OD1 Tube code type

Metric

6505 Male Connector - BSPT Thread



Tube OD	Thread	Part Number	Qty. per bag
4	1/8	6505 04 10WP2	10
4	1/4	6505 04 13WP2	10
6	1/8	6505 06 10WP2	10
6	1/4	6505 06 13WP2	10
8	1/8	6505 08 10WP2	10
8	1/4	6505 08 13WP2	10
8	3/8	6505 08 17WP2	10
10	1/4	6505 10 13WP2	10
10	3/8	6505 10 17WP2	10
10	1/2	6505 10 21WP2	10
12	3/8	6505 12 17WP2	5
12	1/2	6505 12 21WP2	5

6579 Fixed Elbow - BSPT Thread



	Tube OD	Thread	Part Number	Qty. per bag
	6	1/8	6579 06 10WP2	10
/	6	1/4	6579 06 13WP2	10
	6	3/8	6579 06 17WP2	10

6353 Faucet Connector - BSPP Thread



Tube OD	Thread	Part Number	Qty. per bag
10	1/2	6353 10 21WP2	10

6315 Female Connector - BSPT Thread



Tube OD	Thread	Part Number	Qty. per bag
6	1/8	6315 06 10WP2	10
6	1/4	6315 06 13WP2	10
8	1/4	6315 08 13WP2	10
8	3/8	6315 08 17WP2	10

6302 Union Elbow



Tube OD1	Tube OD2	Part Number	Qty. per bag
4		6302 04 00WP2	10
6		6302 06 00WP2	10
8		6302 08 00WP2	10
10		6302 10 00WP2	10
12		6302 12 00WP2	10
4	6	6302 04 06WP2	10
6	8	6302 06 08WP2	10
8	10	6302 08 10WP2	10
10	12	6302 10 12WP2	5

6306 Union Connector



	Tube OD1	Tube OD2	Part Number	Qty. per bag
h	4		6306 04 00WP2	10
	6		6306 06 00WP2	10
,	8		6306 08 00WP2	10
	10		6306 10 00WP2	10
	12		6306 12 00WP2	10
	4	6	6306 04 06WP2	10
	4	8	6306 04 08WP2	10
	6	8	6306 06 08WP2	10
	6	10	6306 06 10WP2	10
	8	10	6306 08 10WP2	10
	8	12	6306 08 12WP2	10
	10	12	6306 10 12WP2	5

6340 Union Y Connector



	Tube OD	Part Number	Qty. per bag
	4	6340 04 00WP2	10
,	6	6340 06 00WP2	10
	8	6340 08 00WP2	10
	10	6340 10 00WP2	10
	12	6340 12 00WP2	5

6304 Union Tee



Tube OD	Part Number	Qty. per bag
4	6304 04 00WP2	10
6	6304 06 00WP2	10
8	6304 08 00WP2	10
10	6304 10 00WP2	10
12	6304 12 00WP2	5

6307 Cross



Tube OD	Part Number	Qty. per bag
6 8	6307 06 00WP2 6307 08 00WP2	10 10

6316 Bulkhead Union



Tube OD	Part Number	Qty. per bag
4	6316 04 00WP2	10
6	6316 06 00WP2	10
8	6316 08 00WP2	10
10	6316 10 00WP2	10
12	6316 12 00WP2	5

6366 Reducer



Tube OD	Stem OD	Part Number	Qty. per bag
4	6	6366 04 06WP2	10
4	8	6366 04 08WP2	10
6	8	6366 06 08WP2	10
6	10	6366 06 10WP2	10
8	10	6366 08 10WP2	10
8	12	6366 08 12WP2	10
10	12	6366 10 12WP2	10
10	14	6366 10 14WP2	10
12	14	6366 12 14WP2	5

6388 Plug-in Tee



Tube OD	Stem OD	Part Number	Qty. per bag
4	4	6388 04 00WP2	10
6	6	6388 06 00WP2	10
8	8	6388 08 00WP2	10
10	10	6388 10 00WP2	10

6351 End Stop



Tube OD	Part Number	Qty. per bag
4	6351 04 00WP2	10
6	6351 06 00WP2	10
8	6351 08 00WP2	10
10	6351 10 00WP2	10
12	6351 12 00WP2	10

6509 Swivel Elbow - BSPT Thread



Tube OD	Thread	Part Number	Qty. per bag
6	1/8	6509 06 10WP2	10
6	1/4	6509 06 13WP2	10
6	3/8	6509 06 17WP2	10
8	1/8	6509 08 10WP2	10
8	1/4	6509 08 13WP2	10
8	3/8	6509 08 17WP2	10
10	1/4	6509 10 13WP2	10
10	3/8	6509 10 17WP2	10
10	1/2	6509 10 21WP2	10
12	3/8	6509 12 17WP2	5
12	1/2	6509 12 21WP2	5

6321 Stem Adapter - BSPT Thread



Stem OD	Thread	Part Number	Qty. per bag
6	1/4	6321 06 13WP2	10
6	3/8	6321 06 17WP2	10
8	1/8	6321 08 10WP2	10
8	1/4	6321 08 13WP2	10
8	3/8	6321 08 17WP2	10
10	1/4	6321 10 13WP2	10
10	3/8	6321 10 17WP2	10
10	1/2	6321 10 21WP2	10
12	3/8	6321 12 17WP2	5
12	1/2	6321 12 21WP2	5

6380 Plug-in 45° Elbow



D Part Number	Qty. per bag
6380 04 00WP2	2 10
6380 06 00WP2	2 10
6380 08 00WP2	2 10
6380 10 00WP2	2 10
6380 12 00WP2	2 5
	D Part Number 6380 04 00WP2 6380 06 00WP2 6380 08 00WP2 6380 10 00WP2 6380 12 00WP2

6382 Plug-in Elbow



Tube OD	Stem OD	Part Number	Qty. per bag
4	4	6382 04 00WP2	10
6	6	6382 06 00WP2	10
8	8	6382 08 00WP2	10
10	10	6382 10 00WP2	10
12	12	6382 12 00WP2	10
4	6	6382 04 06WP2	10
6	4	6382 06 04WP2	10
6	8	6382 06 08WP2	10
8	10	6382 08 10WP2	10
10	12	6382 10 12WP2	10

6383 Plug-in Run Tee



Tube OD	Stem OD	Part Number	Qty. per bag
4	4	6383 04 00WP2	10
6	6	6383 06 00WP2	10
8	8	6383 08 00WP2	10
10	10	6383 10 00WP2	10

6326 Plug



Stem OD	Part Number	Qty. per bag
4	6326 04 00WP2	10
6	6326 06 00WP2	10
8	6326 08 00WP2	10
10	6326 10 00WP2	10
12	6326 12 00WP2	5

6322 Stem to Hose Barb



Stem OD	Hose Barb	Part Number	Qty. per bag
6	4	6322 06 04WP2	10
8	6	6322 08 06WP2	10
10	7	6322 10 07WP2	10

6503 Swivel Run Tee - BSPT Thread



1	Tube OD	Thread	Part Number	Qty. per bag
	6	1/8	6503 06 10WP2	10
	6	1/4	6503 06 13WP2	10
	6	3/8	6503 06 17WP2	10
	8	1/8	6503 08 10WP2	10
	8	1/4	6503 08 13WP2	10
	8	3/8	6503 08 17WP2	10
	10	1/4	6503 10 13WP2	10
	10	3/8	6503 10 17WP2	10
	10	1/2	6503 10 21WP2	10
	12	3/8	6503 12 17WP2	5
	12	1/2	6503 12 21WP2	5

Connect

Simply push the tubing until it bottoms out. Holding and sealing is accomplished instantaneously.



Disconnect

First, depress the manual release button, then pull the tubing out of the fitting.





TrueSea

- Engineered O-ring increases seal compression on tube
- · O-ring available in EPDM, Nitrile, or Fluorocarbon
- · Body available in Acetal, Polypropylene, or Kynar
- All plastic design available in an engineered thermoplastic with a plastic bite edge

-MG

- Collet: metal gripper collet available in both Acetal and Kynar with stainless steel bite edge
- · FDA compliant
- · All fittings are NSF-51 listed and gray acetal fittings are also NSF-61 listed





material











Tube OD2

metal gripper

* For nonstandard plastic collet, remove -MG suffix.

collet -

all plastic body

MC Male Connector – NPTF Thread*

	Tube OD	Thread	Acetal Part Number	Polypropylene Part Number	Kynar Part Number
	1/4	1/8	A4MC2-MG	PP4MC2	F4MC2
About the	1/4	1/4	A4MC4-MG	PP4MC4	F4MC4
AMERICAN P.	1/4	3/8	A4MC6-MG	PP4MC6	F4MC6
The state of the s	5/16	1/8	A5MC2-MG	PP5MC4	
-	5/16	1/4	A5MC4-MG		
	5/16	3/8	A5MC6-MG		
	3/8	1/8	A6MC2-MG	PP6MC2	F6MC2
	3/8	1/4	A6MC4-MG	PP6MC4	F6MC4
	3/8	3/8	A6MC6-MG	PP6MC6	F6MC6
	3/8	1/2	A6MC8-MG		F6MC8
	1/2	3/8	A8MC6-MG	PP8MC6	
	1/2	1/2	A8MC8-MG	PP8MC8	

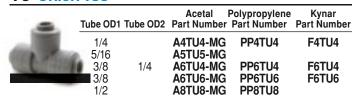
FC Female Connector - NPTF Thread*

Acetal Tube OD Thread Part Numb	Polypropylene Kynar per Part Number Part Number
1/4 1/8 A4FC2-M	IG PP4FC2 F4FC2
1/4 1/4 A4FC4-M	IG PP4FC4 F4FC4
5/16 1/4 A5FC4-M	IG .
5/16 3/8 A5FC6-M	IG .
3/8 1/4 A6FC4-M	IG PP6FC4 F6FC4
3/8 3/8 A6FC6-M	IG PP6FC6 F6FC6
3/8 1/2 A6FC8-M	IG
1/2 3/8 A8FC6-M	IG PP8FC6
1/2 1/2 A8FC8-M	IG PP8FC8

UC Union*

	Tube OD1	Tube OD2	Acetal Part Number	Polypropylene Part Number	Kynar Part Number
	1/4		A4UC4-MG	PP4UC4	F4UC4
differential a	5/16	1/4	A5UC4-MG		
	5/16		A5UC5-MG		
-	3/8	1/4	A6UC4-MG	PP6UC4	F6UC4
	3/8	5/16	A6UC5-MG		
	3/8		A6UC6-MG	PP6UC6	F6UC6
	1/2	5/16	A8UC5-MG		
	1/2	3/8	A8UC6-MG	PP8UC6	
	1/2		A8UC8-MG	PP8UC8	

TU Union Tee*



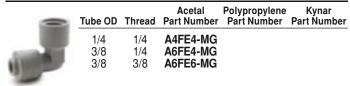
ME Male Elbow - NPTF Thread*

8	Tube OD	Thread	Acetal Part Number	Polypropylene Part Number	Kynar Part Number
	1/4 1/4 1/4 5/16 5/16 3/8 3/8	1/8 1/4 3/8 1/4 3/8 1/4 3/8	A4ME2-MG A4ME4-MG A4ME6-MG A5ME4-MG A5ME6-MG A6ME4-MG A6ME6-MG	PP4ME2 PP4ME4 PP4ME6 PP6ME4 PP6ME6	F4ME2 F4ME4 F4ME4 F6ME4 F6ME6

gripping teeth

O-ring

FE Female Elbow - NPTF Thread*



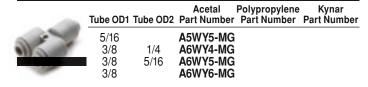
FA Faucet Adapter - UNS Thread*

-5000	Tube OI) Thread		Polypropylene Part Number	Kynar Part Number
WHITE THE	., .		A4FA7-MG	PP4FA7	F4FA7
-	-,		A5FA7-MG A6FA7-MG	PP6FA7	F6FA7

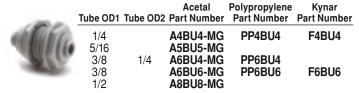
EU Elbow Union*

	Tube OD1	Tube OD2	Acetal Part Number	Polypropylene Part Number	Kynar Part Number
-	1/4		A4EU4-MG	PP4EU4	F4EU4
	5/16	1/4	A5EU4-MG		
	5/16		A5EU5-MG		
MANUFACTURE AND ADDRESS OF THE PARTY AND ADDRE	3/8	1/4	A6EU4-MG	PP6EU4	F6EU4
Sallin.	3/8	5/16	A6EU5-MG		
-	3/8		A6EU6-MG	PP6EU6	F6EU6
	1/2	3/8	A8EU6-MG		
	1/2		A8EU8-MG	PP8EU8	

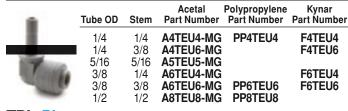
WY Y Union*



BU Bulkhead Union*



TEU Tube Elbow Union*



TPL Plug

_	Tube Stem OD	Acetal Part Number	Polypropylene Part Number	Kynar Part Number
0	1/4 3/8 1/2	A4TPL A6TPL A8TPL	PP4TPL PP6TPL PP8TPL	F4TPL F6TPL

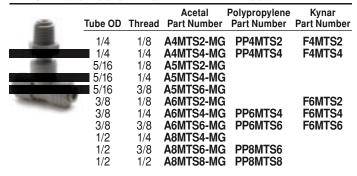
TEB Tube Elbow Barb Connector

	Tube Stem OD	Barb	Acetal Part Number	Polypropylene Part Number	Kynar Part Number
Į.,	1/4 3/8 1/2	1/4 3/8 1/2	A4TEB4 A6TEB6 A8TEB8	PP4TEB4 PP6TEB6	F4TEB4 F6TEB6

MES Male Elbow Swivel - NPTF Thread*

		Acetal	Polypropylene	Kynar
Tube OD	Thread	Part Number	Part Number	Part Number
1/4	1/8	A4MES2-MG	PP4MES2	F4MES2
1/4	1/4	A4MES4-MG	PP4MES4	F4MES4
1/4	3/8	A4MES6-MG	PP4MES6	F4MES6
5/16	1/8	A5MES2-MG		
5/16	1/4	A5MES4-MG		
5/16	3/8	A5MES6-MG		
3/8	1/8	A6MES2-MG		F6MES2
3/8	1/4	A6MES4-MG	PP6MES4	F6MES4
3/8	3/8	A6MES6-MG	PP6MES6	F6MES6
1/2	1/4	A8MES4-MG		
1/2	3/8	A8MES6-MG	PP8MES6	
1/2	1/2	A8MES8-MG	PP8MES8	

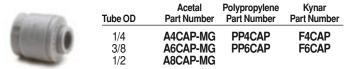
MTS Male Tee Swivel - NPTF Thread*



RD Tube Reducer*

	Tube OD	Stem	Acetal Part Number	Polypropylene Part Number	
-0000	1/4	5/16	A4RD5	PP4RD5	
	1/4	3/8	A4RD6	PP4RD6	
-	5/16	3/8	A5RD6		
	5/16	1/2	A5RD8		
	3/8	1/2	A6RD8		

CAP Tube Cap*



TCB Tube-to-Barb Connector

	Tube Stem OD	Barb	Acetai Part Number	Polypropylene Part Number	Kynar Part Number
m-2	1/4	1/4	A4TCB4	PP4TCB4	F4TCB4
200	3/8	1/4	A6TCB4		F6TCB4
-	3/8	3/8	A6TCB6	PP6TCB6	F6TCB6
	1/2	3/8	A8TCB6		
	1/2	1/2	ARTORR		

TMC Tube Stem Adapter

	Tube OD	Thread	Acetal Part Number	Polypropylene Part Number	Kynar Part Number
	1/4	1/8	A4TMC2	PP4TMC2	F4TMC2
THE RESIDENCE	1/4	1/4	A4TMC4	PP4TMC4	F4TMC4
	5/16	1/8	A5TMC2		
-	5/16	1/4	A5TMC4		
	5/16	3/8	A5TMC6		
	3/8	1/4	A6TMC4	PP6TMC4	F6TMC4
	3/8	3/8	A6TMC6	PP6TMC6	F6TMC6
	1/2	1/4	A8TMC4		
	1/2	3/8	A8TMC6	PP8TMC6	
	1/2	1/2	A8TMC8	PP8TMC8	

MRS Male Run Swivel – NPTF Thread*

	Tube OD	Thread	Acetal Part Number	Polypropylene Part Number	Kynar Part Number
	1/4	1/8	A4MRS2-MG	PP4MRS2	F4MRS2
_	1/4	1/4	A4MRS4-MG	PP4MRS4	F4MRS4
COLUMN TO SERVE	5/16	1/8	A5MRS2-MG		
	5/16	1/4	A5MRS4-MG		
	5/16	3/8	A5MRS6-MG		
	3/8	1/4	A6MRS4-MG	PP6MRS4	F6MRS4
	3/8	3/8	A6MRS6-MG	PP6MRS6	F6MRS6
	1/2	1/4	A8MRS4-MG		
	1/2	3/8	A8MRS6-MG	PP8MRS6	
	1/2	1/2	A8MRS8-MG	PP8MRS8	

CU Cross*

0.00	Tube OD	Acetal Part Number	
all.	1/4 3/8	A4CU4-MG A6CU6-MG	

Connect

Simply push the tubing until it bottoms out. Holding and sealing is accomplished instantaneously.



Disconnect

First, depress the manual release button, then pull the tubing out of the fitting.





Fast & Tite®

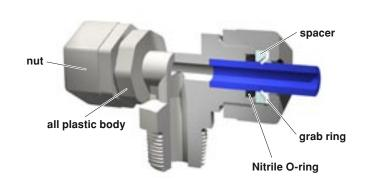
- Body available in Polypropylene or Nylon
- **Grab Ring** available in full Stainless Steel or engineered thermoplastic
- FDA compliant
- ${ullet}$ 0° to +212°F for Polypropylene
- -40° to +200°F for Nylon







MC indicates body Tube configuration Tube material OD1 abbreviation OD2



Male Connector



Tube OD	Thread	White Polypropylene Part Number	Black Polypropylene Part Number	White Nylon Part Number
1/4	1/4	W4MC4	P4MC4	N4MC4
1/4	3/8	W4MC6	P4MC6	N4MC6
5/16	1/8	W5MC2	P5MC2	N5MC2
5/16	1/4	W5MC4	P5MC4	N5MC4
3/8	1/8	W6MC2	P6MC2	N6MC2
3/8	1/4	W6MC4	P6MC4	N6MC4
3/8	3/8	W6MC6	P6MC6	N6MC6
3/8	1/2	W6MC8	P6MC8	N6MC8
3/8	3/4	W6MC12	P6MC12	N6MC12
1/2	1/8	W8MC2	P8MC2	N8MC2
1/2	1/4	W8MC4	P8MC4	N8MC4
1/2	3/8	W8MC6	P8MC6	N8MC6
1/2	3/4	W8MC12	P8MC12	N8MC12
1/2	1/2	W8MC8	P8MC8	N8MC8
5/8	1/8	W10MC2	P10MC2	N10MC2
5/8	1/4	W10MC4	P10MC4	N10MC4
5/8	3/8	W10MC6	P10MC6	N10MC6
5/8	1/2	W10MC8	P10MC8	N10MC8
5/8	3/4	W10MC12	P10MC12	N10MC12

Male Elbow



Tube OD	Thread	White Polypropylene Part Number	Black Polypropylene Part Number	White Nylon Part Number
1/4	1/8	W4ME2	P4ME2	N4ME2
1/4	1/4	W4ME4	P4ME4	N4ME4
1/4	3/8	W4ME6	P4ME6	N4ME6
5/16	1/2	W5ME2	P5ME2	N5ME2
5/16	1/4	W5ME4	P5ME4	N5ME4
5/16	3/8	W5ME6	P5ME6	N5ME6
3/8	1/4	W6ME4	P6ME4	N6ME4
3/8	3/8	W6ME6	P6ME6	N6ME6
3/8	1/2	W6ME8	P6ME8	N6ME8
3/8	3/4	W6ME12	P6ME12	N6ME12
1/2	1/4	W8ME4	P8ME4	N8ME4
1/2	3/8	W8ME6	P8ME6	N8ME6
1/2	1/2	W8ME8	P8ME8	N8ME8
5/8	1/2	W10ME8	P10ME8	N10ME8
5/8	3/4	W10ME12	P10ME12	N10ME12

Female Connector



Tube OD	Thread	White Polypropylene Part Number	Black Polypropylene Part Number	White Nylon Part Number
1/4	1/8	W4FC2	P4FC2	N4FC2
1/4	1/4	W4FC4	P4FC4	N4FC4
3/8	1/4	W6FC4	P6FC4	N6FC4
3/8	3/8	W6FC6	P6FC6	N6FC6
1/2	3/8	W8FC6	P8FC6	N8FC6
1/2	1/2	W8FC8	P8FC8	N8FC8
5/8	1/2	W10FC8	P10FC8	N10FC8

Female Elbow



Tube OD	Thread	White Polypropylene Part Number	Black Polypropylene Part Number	White Nylon Part Number
1/4	1/8	W4FE2	P4FE2	N4FE2
1/4	1/4	W4FE4	P4FE4	N4FE4
5/16	1/8	W5FE2	P5FE2	N5FE2
3/8	1/4	W6FE4	P6FE4	N6FE4
3/8	3/8	W6FE6	P6FE6	N6FE6
1/2	3/8	W8EU6	P8FE6	N8FE6
1/2	1/2	W8EU8	P8FE8	N8FE8
5/8	1/2	W10EU8	P10FE8	N10FE10

Tee Union



Tube OD	White Polypropylene Part Number	Black Polypropylene Part Number	White Nylon Part Number
1/4	W4TU4	P4TU4	N4TU4
5/16	W5TU5	P5TU5	N5TU5
3/8	W6TU6	P6TU6	N6TU6
1/2 x 3/8	W8TU6	P8TU6	N8TU6
1/2	W8TU8	P8TU8	N8TU8
5/8 x 3/8	W10TU6	P10TU6	N10TU6
5/8	W10TU10	P10TU10	N10TU10

Union Connector



Tube OD	White Polypropylene Part Number	Black Polypropylene Part Number	White Nylon Part Number
1/4	W4UC4	P4UC4	N4UC4
5/16 x 1/4	W5UC4	P5UC4	N5UC4
5/16	W5UC5	P5UC5	N5UC5
3/8 x 1/4	W6UC4	P6UC4	N6UC4
3/8 x 5/16	W6UC5	P6UC5	N6UC5
3/8	W6UC6	P6UC6	N6UC6
1/2 x 3/8	W8UC6	P8UC6	N8UC6
1/2	W8UC8	P8UC8	N8UC8
5/8 x 3/8	W10UC6	P10UC6	P10UC6
5/8 x 1/2	W10UC8	P10UC8	N10UC8
5/8	W10UC10	P10UC10	N10UC10

Elbow Union



Tube OD	White Polypropylene Part Number	Black Polypropylene Part Number	White Nylon Part Number
1/4	W4EU4	P4EU4	N4EU4
5/16 x 1/4	W5EU4	P5EU4	N5EU4
5/16	W5EU5	P5EU5	N5EU5
3/8 x 1/4	W6EU4	P6EU4	N6EU4
3/8 x 5/16	W6EU5	P6EU5	N6EU5
3/8	W6EU6	P6EU6	N6EU6
1/2 x 3/8	W8EU6	P8EU6	N8EU6
1/2	W8EU8	P8EU8	N8EU8
5/8	W10EU10	P10EU10	N10EU10



Bulkhead Union



Tube OD	White Polypropylene Part Number	Black Polypropylene Part Number	White Nylon Part Number
1/4	W4BU4	P4BU4	N4BU4
5/16	W5BU5	P5BU5	N5BU5
3/8	W6BU6	P6BU6	N6BU6
1/2	W8BU8	P8BU8	N8BU8

Male Run Tee




Tube OD	Thread	White Polypropylene Part Number	Black Polypropylene Part Number	White Nylon Part Number
1/4	1/8	W4MR2	P4MR2	N6MR4
3/8	1/4	W6MR4	P6MR4	N6MR4
1/2	3/8	W8MR6	P8MR6	N8MR6
5/8	1/2	W10MR8	P10MR8	N10MR8

Male Branch Tee



Tube OD	Thread	White Polypropylene Part Number	Black Polypropylene Part Number	White Nylon Part Number
1/4	1/8	W4MT2	P4MT2	N4MT2
1/4	1/4	W4MT4	P4MT4	N4MT4
5/16	1/8	W5MT2	P5MT2	N5MT2
5/16	1/4	W5MT4	P6MT4	N6MT4
3/8	1/4	W6MT4	P6MT4	N6MT4
3/8	3/8	W6MT6	P6MT6	N6MT6
1/2	3/8	W8MT6	P8MT6	N8MT6
1/2	1/2	W8MT8	P8MT8	N8MT8
5/8	1/2	W10MT8	P10MT8	N10MT8

Grab Ring



	Tube OD	Part Number
	1/4	4GR
١	5/16	5GR
ı	3/8	6GR
	1/2	8GR
	5/8	10GR

O-Ring



Tube OD	Part Number
1/4	4OR
5/16	5OR
3/8	6OR
1/2	8OR
5/8	100R

Nut & Spacer Sets



Tube OD	White Polypropylene Part Number	Black Polypropylene Part Number	White Nylon Part Number
1/4	W4NS	P4NS	N4NS
5/16	W5NS	P5NS	N5NS
3/8	W6NS	P6NS	N6NS
1/2	W8NS	P8NS	N8NS
5/8	W10NS	P10NS	N10NS

Par-Bar

- · Body available in Polyethylene or Nylon
- High strength, chemically inert
- FDA compliant
- -65° to +190°F for Polyethylene
- \bullet -40° to +200°F for Nylon







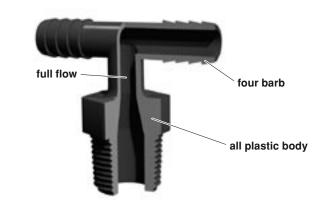
indicates body

material

MCB Tube configuration abbreviation OD1

Tube OD2

2



Male Connector



Tube ID	Thread	Polyethylene Part Number	Nylon Part Number
3/16	1/8	P3MCB2	N3MCB2
1/4	1/4	P4MCB4	N4MCB4
5/16	1/4	P5MCB4	N5MCB4
3/8	1/4	P6MCB4	N6MCB4
3/8	3/8	P6MCB6	N6MCB6
1/2	3/8	P8MCB6	N8MCB6
1/2	1/2	P8MCB8	N8MCB8
1/2	3/4	P8MCB12	N8MCB12
5/8	1/2	P10MCB8	N10MCB8
5/8	3/4	P10MCB12	N10MCB12
3/4	1/2	P12MCB8	N12MCB8
3/4	3/4	P12MCB12	N12MCB12

Hex Pipe Nipple



Thread	Polyethylene Part Number	Nylon Part Number
1/4	P4HPN4	N4HPN4
3/8 x 1/4	P6HPN4	N6HPN4
3/8	P6HPN6	N6HPN6
1/2 x 3/8	P8HPN6	N8HPN6
1/2	P8HPN8	N8HPN8
3/4 x 1/2	P12HPN8	N12HPN8
5/8 x 3/4	P10HPN12	N10HPN12

Hex-Head Pipe Plug



Thread	Polyethylene Part Number	Nylon Part Number
1/8	P2HPL	N2HPL
1/4	P4HPL	N4HPL
3/8	P6HPL	N6HPL
1/2	P8HPL	N8HPL
3/4	P12HPL	N12HPL

Tee Union



Tube ID	Polyethylene Part Number	Nylon Part Number
1/8	P2TUB2	N2TUB2
3/16	P3TUB3	N3TUB3
1/4 x 3/16	P4TUB3	N4TUB3
1/4	P4TUB4	N4TUB4
5/16	P5TUB5	N5TUB5
3/8 x 3/16	P6TUB3	N6TUB3
3/8 x 1/4	P6TUB4	N6TUB4
3/8	P6TUB6	N6TUB6
3/8 x 1/2	P6TUB8	N6TUB8
1/2 x 1/4	P8TUB4	N8TUB4
1/2 x 3/8	P8TUB6	N8TUB6
1/2	P8TUB8	N8TUB8
5/8 x 1/2	P10TUB8	N10TUB8
5/8	P10TUB10	N10TUB10

Male Elbow



Tube ID	Thread	Polyethylene Part Number	Nylon Part Number
3/16	1/8	P3MEB2	N3MEB2
1/4	1/4	P4MEB4	N4MEB4
3/8	1/4	P6MEB4	N6MEB4
3/8	3/8	P6MEB6	N6MEB6
1/2	3/8	P8MEB6	N8MEB6
1/2	1/2	P8MEB8	N8MEB8
5/8	1/2	P10MEB8	N10MEB8
5/8	3/4	P10MEB12	N10MEB12
3/4	1/2	P12MEB8	N12MEB8

Union Connector



Tube ID	Polyethylene Part Number	Nylon Part Number
3/16 1/4 5/16 3/8 x 1/4 3/8 1/2 x 3/8 1/2 5/8 x 1/2	P3UCB3 P4UCB4 P5UCB5 P6UCB4 P6UCB6 P8UCB6 P8UCB8 P10UCB8	N3UCB3 N4UCB4 N5UCB5 N6UCB4 N6UCB6 N8UCB6 N8UCB8 N10UCB8
5/8	P10UCB10	N10UCB10

Elbow Union



Tube ID	Polyethylene Part Number	Nylon Part Number
1/4	P4EUB4	N4EUB4
3/8	P6EUB6	N6EUB6
1/2 x 1/4	P8EUB4	N8EUB4
1/2 x 3/8	P8EUB6	N8EUB6
1/2	P8EUB8	N8EUB8
5/8	P10EUB10	N10EUB10
3/4	P12EUB10	N12EUB10


Male Branch Tee



Tube ID	Thread	Polyethylene Part Number	Nylon Part Number
3/16	1/8	P3MTB2	N3MTB2
3/16	1/4	P3MTB4	N3MTB4
1/4	1/8	P4MTB2	N4MTB2
1/4	1/4	P4MTB4	N4MTB4
1/4	3/8	P4MTB6	N4MTB6
3/8	1/4	P6MTB4	N6MTB4
3/8	3/8	P6MTB6	N6MTB6
3/8	1/2	P6MTB8	N6MTB8
1/2	1/4	P8MTB4	N8MTB4
1/2	3/8	P8MTB6	N8MTB6
1/2	1/2	P8MTB8	N8MTB8
3/4	3/4	P12MTB12	N12MTB12

Quick Couplings

- Easy-to-use Push-to-Connect design, with audible "CLICK" upon connection
- Push-button operation valved and non-valved options
- Various port configurations available including NPT, BSPT, Hose Barb, and Bulkhead
- · Compact and lightweight ergonomic design
- · Resistant to many chemicals
- · Suitable for gas handling applications
- FDA approved materials
- 120 psi working pressure on all sizes



Couplers - Male NPTF Thread

64	de		
- 75	=		
- 60	~		
•	-		

Body Size	Valved or Non-Valved	Port End	Part Number
1/8	Valved	1/8	PPM-121-2MP
1/8	Valved	1/4	PPM-121-4MP
1/8	Non	1/8	PPM-123-2MP
1/8	Non	1/4	PPM-123-4MP
1/4	Valved	1/4	PPL-251-4MP
1/4	Valved	3/8	PPL-251-6MP
1/4	Non	1/4	PPL-253-4MP
1/4	Non	3/8	PPL-253-6MP

Couplers - Hose Barb, In-line





Body Size	Valved or Non-Valved	Hose Barb	Part Number
1/8	Valved	1/8	PPM-121-2HB
1/8	Valved	3/16	PPM-121-3HB
1/8	Valved	1/4	PPM-121-4HB
1/8	Non	1/8	PPM-123-2HB
1/8	Non	3/16	PPM-123-3HB
1/8	Non	1/4	PPM-123-4HB
1/4	Valved	1/4	PPL-251-4HB
1/4	Valved	5/16	PPL-251-5HB
1/4	Valved	3/8	PPL-251-6HB
1/4	Non	1/4	PPL-253-4HB
1/4	Non	5/16	PPL-253-5HB
1/4	Non	3/8	PPL-253-6HB
1/4	Valved	1/4	PPA-251-4HB
1/4	Valved	3/8	PPA-251-6HB
1/4	Non	1/4	P
1/4	Non	3/8	P

Couplers - Bulkhead Hose Barb with Nut, In-line



Number	Barb	Non-Valved	Size
PPM-121-H2HB	1/8	Valved	1/8
PPM-121-H3HB	3/16	Valved	1/8
PPM-121-H4HB	1/4	Valved	1/8
PPL-251-H4HB	1/4	Valved	1/4
PPL-251-H6HB	3/8	Valved	1/4

Nipples - Male NPTF Thread



Body Size	Valved or Non-Valved	Port End	Part Number
1/8	Valved	1/8	PPM-122-2MP
1/8	Valved	1/4	PPM-122-4MP
1/8	Non	1/8	PPM-124-2MP
1/8	Non	1/4	PPM-124-4MP
1/4	Valved	1/4	PPL-252-4MP
1/4	Valved	3/8	PPL-252-6MP
1/4	Non	1/4	PPL-254-4MP
1/4	Non	3/8	PPL-254-6MP

Nipples - Hose Barb, In-line

0	
-	
PPM & PP	1



Body Size	Valved or Non-Valved	Hose Barb	Part Number
1/8	Valved	1/8	PPM-122-2HB
1/8	Valved	3/16	PPM-122-3HB
1/8	Valved	1/4	PPM-122-4HB
1/8	Non	1/8	PPM-124-2HB
1/8	Non	3/16	PPM-124-3HB
1/8	Non	1/4	PPM-124-4HB
1/4	Valved	1/4	PPL-252-4HB
1/4	Valved	5/16	PPL-252-5HB
1/4	Valved	3/8	PPL-252-6HB
1/4	Non	1/4	PPL-254-4HB
1/4	Non	5/16	PPL-254-5HB
1/4	Non	3/8	PPL-254-6HB
1/4	Valved	1/4	PPA-252-4HB
1/4	Valved	3/8	PPA-252-6HB
1/4	Non	1/4	PPA-254-4HB
1/4	Non	3/8	PPA-254-6HB

Nipples - Hose Barb, 90°



Body	Valved or	Hose	Part
Size	Non-Valved	Barb	Number
1/8	Valved	1/8	PPM-122-C2HB
1/8	Valved	1/4	PPM-122-C4HB
1/8	Non	1/8	PPM-124-C2HB
1/8	Non	1/4	PPM-124-C4HB
1/4	Valved	1/4	PPL-252-C4HB
1/4	Valved	3/8	PPL-252-C6HB
1/4	Non	1/4	PPL-254-C4HB
1/4	Non	3/8	PPL-254-C6HB

Nipples - Panel Mount Hose Barb, In-line



Body	Valved or	Hose	Part
Size	Non-Valved	Barb	Number
1/8	Valved	1/8	PPM-122-H2HB
1/8	Valved	3/16	PPM-122-H3HB
1/8	Valved	1/4	PPM-122-H4HB
1/8	Non	3/16	PPL-124-H3HB
1/8	Valved	1/4	PPL-252-H4HB
1/4	Valved	3/8	PPL-252-H6HB

^{*}PPA couplers are not interchangeable with PPM and PPL couplers.

Low-lead Brass

- Seal materials: EPDM
- Meets California and Vermont <0.25% lead requirements
- Additional configurations available for each type shown
- Custom products available





Prestolok Female Flare Connector

- 1	-		-	_	
- 4		100	_		
- 61		86			
·V		20		- 1	

Tube OD	Thread	Number
1/4	7/16-20	L66PLNF-4-4
3/8	7/16-20	L66PLNF-6-4
3/8	5/8-18	L66PLNF-6-6

Dort

Prestolok Female Garden Hose Swivel



Tube OD	Hose Thread	Part Number
1/4	3/4	L66PLNGHSV-4-12
3/8	3/4	L66PLNGHSV-6-12

45° Flare - Male NPTF Connector



Tube OD	Thread	Number
1/4	1/4	L48F-4-4
3/8	1/4	L48F-6-4
3/8	3/8	L48F-6-6
3/8	1/2	L48F-6-8
1/2	1/2	L48F-8-8
5/8	3/8	L48F-10-6
5/8	1/2	L48F-10-8
5/8	3/4	L48F-10-12

45° Flare - Male NPTF Elbow



Tube OD	Thread	Number
3/8	1/4	L249F-6-4
3/8	3/8	L249F-6-6
3/8	1/2	L249F-6-8
1/2	1/4	L249F-8-4
1/2	3/8	L249F-8-6
5/8	3/8	L249F-10-6
5/8	1/2	L249F-10-8

Accessories

3130 Tamper Resistant Locking Clip for LIQUIfit



3130 08 01

3130 60 01

3130 62 01

(Black)

3130 06 01

3130 08 01

3130 10 01

3130 12 01

5/16

3/8

1/2

(Metric)

6 8

10

12



(Green)

3130 56 02

3130 08 02

3130 60 02

3130 62 02

(Green)

3130 06 02

3130 08 02

3130 10 02

3130 12 02



Part Number

(Red)

3130 56 03

3130 08 03

3130 60 03

3130 62 03

(Red)

3130 06 03

3130 08 03

3130 10 03

3130 12 03



Part Number

(Blue)

3130 56 04

3130 08 04

3130 60 04

3130 62 04

(Blue)

3130 06 04

3130 08 04

3130 10 04

3130 12 04



(Yellow)

3130 56 05

3130 08 05

3130 60 05

3130 62 05

(Yellow)

3130 06 05

3130 08 05

3130 10 05

3130 12 05

Part Number Part Number



(White)

3130 56 10

3130 08 10

3130 60 10 3130 62 10

(White)

3130 06 10

3130 08 10

3130 10 10

3130 12 10

1 7		-	-	-
Conn	ect	1	ass	e
100				1

from -20°C to +150°C / -4°F to +302°F

Fluid Compatibility:

air, grease, cleaning agents

Temperature Range:

Materials:

polyamide 6-6 reinforced with fiberglass

mble clip 2 connect tube





Disconnect 1 cut clip 2 remove clip 3 release tube





Tube Supports



Tube OD	Polypropylene Part Number	Nylon Part Number
1/4	P4TS3	N4TS3
5/16	P5TS3	N5TS3
3/8	P6TS4	N6TS4
1/2	P8TS6	N8TS6
5/8	P10TS8	N10TS8

SC Safety Clip for TrueSeal



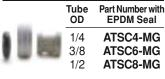
Tube OD	Black	Blue
1/4	SC-4	SC-4-B
5/16	SC-5	SC-5-B
3/8	SC-6	SC-6-B
1/2	SC-8	SC-8-B

CARSTICK® Cartridges



Tube OD	Part Number	Qty.
1/4	6300 56 00	50
3/8	6300 60 00	50
1/2	6300 62 00	50

TSC Cartridge Insert





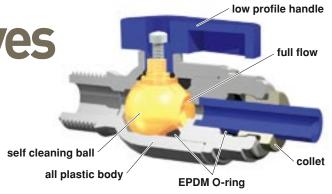
TrueSeal Ball Valves

• Engineered EPDM O-ring increases seal compression on tube

- · Full flow self cleaning ball
- · High-temperature, scale-resistant Polysulfone ball
- Glass-reinforced Polypropylene body
- FDA compliant







VUC Valve Union Connector



Part Number	Tube OD2	Tube OD1
PP4VUC4-MG	1/4	1/4
PP4VUC6-MG	3/8	1/4
PP6VUC6-MG	3/8	3/8

VMC Valve Male Connector



Tube OD	Thread	Part Number
1/4	1/8	PP4VMC2-MG
1/4	1/4	PP4VMC4-MG
1/4	3/8	PP4VMC6-MG
1/4	1/2	PP4VMC8-MG
3/8	1/8	PP6VMC2-MG
3/8	1/4	PP6VMC4-MG
3/8	3/8	PP6VMC6-MG
3/8	1/2	PP6VMC8-MG

VFC Valve Female Connector



Tube OD	Thread	Part Number
1/4	1/8	PP4VFC2-MG
1/4	1/4	PP4VFC4-MG
1/4	3/8	PP4VFC6-MG
1/4	1/2	PP4VFC8-MG
3/8	1/8	PP6VFC2-MG
3/8	1/4	PP6VFC4-MG
3/8	3/8	PP6VFC6-MG

VTEU Valve Tube Elbow Union



Tube OD	Stem	Part Number
1/4	3/8	PP4VTEU6-MG
3/8	3/8	PP6VTEU6-MG

VEU Valve Elbow Union



Part Number	Tube OD (Bottom)	Tube OD (Side)	
PP4VEU4-MG	1/4	1/4	
PP4VEU6-MG	3/8	1/4	
PP6VEU4-MG	1/4	3/8	
PP6VEU6-MG	3/8	3/8	

VME Valve Male Elbow



Tube OD	Thread	Part Number
1/4	1/8	PP4VME2-MG
1/4	1/4	PP4VME4-MG
1/4	3/8	PP4VME6-MG
1/4	1/2	PP4VME8-MG
3/8	1/8	PP6VME2-MG
3/8	1/4	PP6VME4-MG
3/8	3/8	PP6VME6-MG
3/8	1/2	PP6VME8-MG

VFE Valve Female Elbow



Part Number	Thread	Tube OD
PP4VFE2-MG	1/8	1/4
PP4VFE4-MG	1/4	1/4
PP4VFE6-MG	3/8	1/4
PP6VFE2-MG	1/8	3/8
PP6VFE4-MG	1/4	3/8
PP6VFE6-MG	3/8	3/8

Check Valves









COMPONENT Certified to NSF/ANSI 61 - NSF 61 -

NSF ≦0.25%

Materials of Construction

Body: Acetal O-ring: EPDM

Metal Grip Edge: 300 Stainless

Temperature Range

 $+34^{\circ}F$ (1°C) to $+150^{\circ}F$ (65°C)

Working Pressure

Up to 150 PSI depending on tubing being used

Cracking Pressure

1/3 PSI

Check Valve



Tube OD	Acetal Part Number
1/4	A4VC4-MG
5/16	A5VC5-MG
3/8	A6VC6-MG

^{*} Intended for liquids only.


QUIfit™ Ball Valves

• Engineered EPDM O-ring increases seal compression on tube

- Full flow self cleaning ball
- · High-temperature, scale-resistant Polysulfone ball
- · Glass-reinforced Polypropylene body
- FDA compliant







VUC Valve Union Connector



Part Number	Tube OD2	Tube OD1
LFPP4VUC4	1/4	1/4
LFPP4VUC6	3/8	1/4
LFPP6VUC6	3/8	3/8

VMC Valve Male Connector



Tube OD	Thread	Part Number
1/4	1/8	LFPP4VMC2
1/4	1/4	LFPP4VMC4
1/4	3/8	LFPP4VMC6
1/4	1/2	LFPP4VMC8
3/8	1/8	LFPP6VMC2
3/8	1/4	LFPP6VMC4
3/8	3/8	LFPP6VMC6
3/8	1/2	LFPP6VMC8

VFC Valve Female Connector



Tube OD	Thread	Part Number
1/4	1/8	LFPP4VFC2
1/4	1/4	LFPP4VFC4
1/4	3/8	LFPP4VFC6
3/8	1/8	LFPP6VFC2
3/8	1/4	LFPP6VFC4
3/8	3/8	LFPP6VFC6

VEU Valve Elbow Union



Tube OD (Side)	Tube OD (Bottom)	Part Number
1/4	1/4	LFPP4VEU4
1/4	3/8	LFPP4VEU6
3/8	1/4	LFPP6VEU4
3/8	3/8	LFPP6VEU6

VME Valve Male Elbow



Tube OD	Thread	Part Number
1/4	1/8	LFPP4VME2
1/4	1/4	LFPP4VME4
1/4	3/8	LFPP4VME6
1/4	1/2	LFPP4VME8
3/8	1/8	LFPP6VME2
3/8	1/4	LFPP6VME4
3/8	3/8	LFPP6VME6
3/8	1/2	LFPP6VME8

VFE Valve Female Elbow



Part Number	Thread	Tube OD
LFPP4VFE2	1/8	1/4
LFPP4VFE4	1/4	1/4
LFPP4VFE6	3/8	1/4
LFPP6VFE2	1/8	3/8
LFPP6VFE4	1/4	3/8
LFPP6VFE6	3/8	3/8



LIQUIfit[™] Tubing

Polyethylene

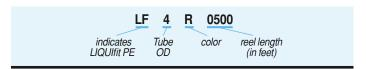
- Resistant to environmental stress cracking as measured by ASTM D-1693 (10% IGEPAL).
- All tubing is UV resistant, black tubing has additional UV protection.
- · Chemically resistant and flexible.
- Extruded from high molecular weight resin for increased dimensional stability, uniformity and long-term strength.
- Working temperature: -80°F to +150°F.
- · Custom lengths and colors are available.











Polyethylene

		ОD	ID	Working Pressure at 73°F	Min. Burst Pressure at 73°F	Min. Bend Radius
Part Number	Color	in.	in.	PSI	PSI	in.
LF-4-0500	Natural	1/4	.170	120	480	1
LF-4-R-0500	Red	1/4	.170	120	480	1
LF-4-B-0500	Blue	1/4	.170	120	480	1
LF-4-O-0500	Orange	1/4	.170	120	480	1
LF-4-Y-0500	Yellow	1/4	.170	120	480	1
LF-4-P-0500	Purple	1/4	.170	120	480	1
LF-4-G-0500	Green	1/4	.170	120	480	1
LF-4-W-0500	White	1/4	.170	120	480	1
LF-4-BLK-0500	Black	1/4	.170	120	480	1
LF-5-0500	Natural	5/16	.187	145	580	1-1/8
LF-5-BLK-0500	Black	5/16	.187	145	580	1-1/8
LF-6-0500	Natural	3/8	.250	125	500	1-1/4
LF-6-R-0500	Red	3/8	.250	125	500	1-1/4
LF-6-B-0500	Blue	3/8	.250	125	500	1-1/4
LF-6-O-0500	Orange	3/8	.250	125	500	1-1/4
LF-6-Y-0500	Yellow	3/8	.250	125	500	1-1/4
LF-6-P-0500	Purple	3/8	.250	125	500	1-1/4
LF-6-G-0500	Green	3/8	.250	125	500	1-1/4
LF-6-W-0500	White	3/8	.250	125	500	1-1/4
LF-6-BLK-0500	Black	3/8	.250	125	500	1-1/4
LF-8-0250	Natural	1/2	.375	90	360	2-1/2
LF-8-W-0250	White	1/2	.375	90	360	2-1/2
LF-8-BLK-0250	Black	1/2	.375	90	360	2-1/2



Offer of Sale

The items described in this document and other documents and descriptions provided by Parker Hannifin Corporation, its subsidiaries and its authorized distributors ("Seller") are hereby offered for sale at prices to be established by Seller. This offer and its acceptance by any customer ("Buyer") shall be governed by all of the following Terms and Conditions. Buyer's order for any item described in its document, when communicated to Seller verbally, or in writing, shall constitute acceptance of this offer. All goods or work described will be referred to as "Products".

- 1. Terms and Conditions. Seller's willingness to offer Products, or accept an order for Products, to or from Buyer is expressly conditioned on Buyer's assent to these Terms and Conditions and to the terms and conditions found on-line at www.parker.com/saleterms/. Seller objects to any contrary or additional term or condition of Buyer's order or any other document issued by Buyer.
- 2. Price Adjustments; Payments. Prices stated on the reverse side or preceding pages of this document are valid for 30 days. After 30 days, Seller may change prices to reflect any increase in its costs resulting from state, federal or local legislation, price increases from its suppliers, or any change in the rate, charge, or classification of any carrier. The prices stated on the reverse or preceding pages of this document do not include any sales, use, or other taxes unless so stated specifically. Unless otherwise specified by Seller, all prices are F.O.B. Seller's facility, and payment is due 30 days from the date of invoice. After 30 days, Buyer shall pay interest on any unpaid invoices at the rate of 1.5% per month or the maximum allowable rate under applicable law.
- 3. Delivery Dates; Title and Risk; Shipment. All delivery dates are approximate and Seller shall not be responsible for any damages resulting from any delay. Regardless of the manner of shipment, title to any products and risk of loss or damage shall pass to Buyer upon tender to the carrier at Seller's facility (i.e., when it's on the truck, it's yours). Unless otherwise stated, Seller may exercise its judgment in choosing the carrier and means of delivery. No deferment of shipment at Buyers' request beyond the respective dates indicated will be made except on terms that will indemnify, defend and hold Seller harmless against all loss and additional expense. Buyer shall be responsible for any additional shipping charges incurred by Seller due to Buyer's changes in shipping, product specifications or in accordance with Section 13, herein.
- 4. Warranty. Seller warrants that the Products sold hereunder shall be free from defects in material or workmanship for a period of twelve months from the date of delivery to Buyer or 2,000 hours of normal use, whichever occurs first. This warranty is made only to Buyer and does not extend to anyone to whom Products are sold after purchased from Seller. The prices charged for Seller's products are based upon the exclusive limited warranty stated above, and upon the following disclaimer: DISCLAIMER OF WARRANTY:

 THIS WARRANTY COMPRISES THE SOLE AND ENTIRE WARRANTY PERTAINING TO PRODUCTS PROVIDED HEREUNDER. SELLER DISCLAIMS ALL OTHER WARRANTIES, EXPRESS AND IMPLIED, INCLUDING MERCHANTABILITY AND FITNESS FOR A PARTICULAR PURPOSE.
- 5. Claims; Commencement of Actions. Buyer shall promptly inspect all Products upon delivery. No claims for shortages will be allowed unless reported to the Seller within 10 days of delivery. No other claims against Seller will be allowed unless asserted in writing within 60 days after delivery or, in the case of an alleged breach of warranty, within 30 days after the date within the warranty period on which the defect is or should have been discovered by Buyer. Any action based upon breach of this agreement or upon any other claim arising out of this sale (other than an action by Seller for any amount due to Seller from Buyer) must be commenced within thirteen months from the date of tender of delivery by Seller or, for a cause of action based upon an alleged breach of warranty, within thirteen months from the date within the warranty period on which the defect is or should have been discovered by Buyer.
- 6. LIMITATION OF LIABILITY. UPON NOTIFICATION, SELLER WILL, AT ITS OPTION, REPAIR OR REPLACE A DEFECTIVE PRODUCT, OR REFUND THE PURCHASE PRICE. IN NO EVENT SHALL SELLER BE LIABLE TO BUYER FOR ANY SPECIAL, INDIRECT, INCIDENTAL OR CONSEQUENTIAL DAMAGES ARISING OUT OF, OR AS THE RESULT OF, THE SALE, DELIVERY, NON-DELIVERY, SERVICING, USE OR LOSS OF USE OF THE PRODUCTS OR ANY PART THEREOF, OR FOR ANY CHARGES OR EXPENSES OF ANY NATURE INCURRED WITHOUT SELLER'S WRITTEN CONSENT, EVEN IF SELLER HAS BEEN NEGLIGENT, WHETHER IN CONTRACT, TORT OR OTHER LEGAL THEORY. IN NO EVENT SHALL SELLER'S LIABILITY UNDER ANY CLAIM MADE BY BUYER EXCEED THE PURCHASE PRICE OF THE PRODUCTS.
- Contingencies. Seller shall not be liable for any default or delay in performance if caused by circumstances beyond the reasonable control of Seller.
- 8. **User Responsibility.** The user, through its own analysis and testing, is solely responsible for making the final selection of the system and Product and assuring that all performance, endurance, maintenance, safety and warning requirements of the application are met. The user must analyze all aspects of the application and follow applicable industry standards and Product information. If Seller provides Product or system options, the user is responsible for determining that such data and specifications are suitable and sufficient for all applications and reasonably foreseeable uses of the Products or systems.
- 9. Loss to Buyer's Property. Any designs, tools, patterns, materials, drawings, confidential information or equipment furnished by Buyer or any other items which become Buyer's property, may be considered obsolete and may be destroyed by Seller after two consecutive years have elapsed without Buyer placing an order for the items which are manufactured using such property. Seller shall not be responsible for any loss or damage to such property while it is in Seller's possession or control.
- 10. Special Tooling. A tooling charge may be imposed for any special tooling, including without limitation, dies, fixtures, molds and patterns, acquired to manufacture Products. Such special tooling shall be and remain Seller's property notwithstanding payment of any charges by Buyer. In no event will Buyer acquire any interest in apparatus belonging to Seller which is utilized in the manufacture of the Products, even if such apparatus has been specially converted or adapted for such manufacture and notwithstanding any charges paid by Buyer. Unless otherwise agreed, Seller shall have the right to alter, discard or otherwise dispose of any special tooling or other property in its sole discretion at any time.
- 11. Buyer's Óbligation; Rights of Seller. To secure payment of all sums due or otherwise, Seller shall retain a security interest in the goods delivered and this agreement shall be deemed a Security Agreement under the Uniform Commercial Code. Buyer authorizes Seller as its attorney to execute and file on Buyer's behalf all documents Seller deems necessary to perfect its security interest. Seller shall have a security interest in, and lien upon, any property of Buyer in Seller's possession as security for the payment of any amounts owed to Seller by Buyer.

- 12. Improper use and Indemnity. Buyer shall indemnify, defend, and hold Seller harmless from any claim, liability, damages, lawsuits, and costs (including attorney fees), whether for personal injury, property damage, patent, trademark or copyright infringement or any other claim, brought by or incurred by Buyer, Buyer's employees, or any other person, arising out of: (a) improper selection, improper application or other misuse of Products purchased by Buyer from Seller; (b) any act or omission, negligent or otherwise, of Buyer; (c) Seller's use of patterns, plans, drawings, or specifications furnished by Buyer to manufacture Product; or (d) Buyer's failure to comply with these terms and conditions. Seller shall not indemnify Buyer under any circumstance except as otherwise provided.
- 13. Cancellations and Changes. Orders shall not be subject to cancellation or change by Buyer for any reason, except with Seller's written consent and upon terms that will indemnify, defend and hold Seller harmless against all direct, incidental and consequential loss or damage. Seller may change product features, specifications, designs and availability with notice to Buyer.
- Limitation on Assignment. Buyer may not assign its rights or obligations under this
 agreement without the prior written consent of Seller.
- 15. Entire Agreement. This agreement contains the entire agreement between the Buyer and Seller and constitutes the final, complete and exclusive expression of the terms of the agreement. All prior or contemporaneous written or oral agreements or negotiations with respect to the subject matter are herein merged.
- 16. Waiver and Severability. Failure to enforce any provision of this agreement will not waive that provision nor will any such failure prejudice Seller's right to enforce that provision in the future. Invalidation of any provision of this agreement by legislation or other rule of law shall not invalidate any other provision herein. The remaining provisions of this agreement will remain in full force and effect.
- 17. **Termination.** This agreement may be terminated by Seller for any reason and at any time by giving Buyer thirty (30) days written notice of termination. In addition, Seller may by written notice immediately terminate this agreement for the following: (a) Buyer commits a breach of any provision of this agreement (b) the appointment of a trustee, receiver or custodian for all or any part of Buyer's property (c) the filing of a petition for relief in bankruptcy of the other Party on its own behalf, or by a third party (d) an assignment for the benefit of creditors, or (e) the dissolution or liquidation of the Buyer.
- 18. Governing Law. This agreement and the sale and delivery of all Products hereunder shall be deemed to have taken place in and shall be governed and construed in accordance with the laws of the State of Ohio, as applicable to contracts executed and wholly performed therein and without regard to conflicts of laws principles. Buyer irrevocably agrees and consents to the exclusive jurisdiction and venue of the courts of Cuyahoga County, Ohio with respect to any dispute, controversy or claim arising out of or relating to this agreement. Disputes between the parties shall not be settled by arbitration unless, after a dispute has arisen, both parties expressly agree in writing to arbitrate the dispute.

 19. Indemnity for Infringement of Intellectual Property Rights. Seller shall have no
- 19. Indemnity for Infringement of Intellectual Property Rights. Seller shall have no liability for infringement of any patents, trademarks, copyrights, trade dress, trade secrets or similar rights except as provided in this Section. Seller will defend and indemnify Buyer against allegations of infringement of U.S. patents, U.S. trademarks, copyrights, trade dress and trade secrets ("Intellectual Property Rights"). Seller will defend at its expense and will pay the cost of any settlement or damages awarded in an action brought against Buyer based on an allegation that a Product sold pursuant to this Agreement infringes the Intellectual Property Rights of a third party. Seller's obligation to defend and indemnify Buyer is contingent on Buyer notifying Seller within ten (10) days after Buyer becomes aware of such allegations of infringement, and Seller having sole control over the defense of any allegations or actions including all negotiations for settlement or compromise. If a Product is subject to a claim that it infringes the Intellectual Property Rights of a third party, Seller may, at its sole expense and option, procure for Buyer the right to continue using the Product, replace or modify the Product so as to make it noninfringing, or offer to accept return of the Product and return the purchase price less a reasonable allowance for depreciation. Notwithstanding the foregoing, Seller shall have no liability for claims of infringement based on information provided by Buyer, or directed to Products delivered hereunder for which the designs are specified in whole or part by Buyer, or infringements resulting from the modification, combination or use in a system of any Product sold hereunder. The foregoing provisions of this Section shall constitute Seller's sole and exclusive liability and Buyer's sole and exclusive liability and Buyer's sole
- 20. Taxes. Unless otherwise indicated, all prices and charges are exclusive of excise, sales, use, property, occupational or like taxes which may be imposed by any taxing authority upon the manufacture, sale or delivery of Products.
- 21. Equal Opportunity Clause. For the performance of government contracts and where dollar value of the Products exceed \$10,000, the equal employment opportunity clauses in Executive Order 11246, VEVRAA, and 41 C.F.R. §§ 60-1.4(a), 60-741.5(a), and 60-250.4, are hereby incorporated.

1/09

