

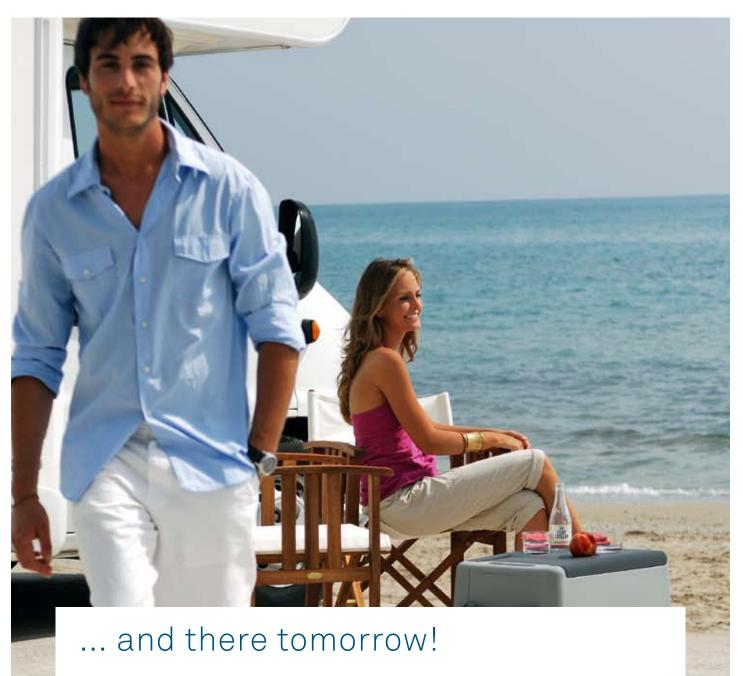


## On the Move

The large accessory range for caravans & motorhomes







You've made all the plans and suddenly find yourself on a new journey again. You live for the moment - the routine of everyday life is quickly forgotten. Life on the road is full of surprises and new experiences. Living at one with nature. Far from civilisation, you can enjoy peace and quiet. Foreign countries and new encounters that enrich you. We would like to help towards making you feel more comfortable when you're away from home. With Dometic WAECO, you travel with a partner who has been making innovative comfort solutions for original fittings for many years. High-quality is the hallmark of our entire product range, which has long been available for the aftermarket as well.

Discover the world's most comprehensive and versatile product range of easy-to-use equipment for motorhomes and caravans in this catalogue. Check out our new products: for instance, the newly adapted reversing video system, a patented ventilation system, energy-saving LED lights, an unbelievably compact compressor unit and many more.

Welcome to the exciting world of Dometic WAECO products!

## Contact

## Web contact to Dometic WAECO

# www.dometic-waeco.com info@dometic-waeco.com

Always a good link: the Dometic WAECO website. That's where you will find the complete product range. You'll get a clear view of the products along with detailed information.



## A must-have for yacht and boat owners




The specialist marine catalogue More comfort on board 2010

Dometic WAECO is not just out and about on roads and campsites, but on all the seven seas as well. We would be happy to send you the counterpart to the caravan catalogue in front of you: the new specialist catalogue containing our complete range of marine products. From mobile refrigerators to sanitation, lighting and galley equipment to mobile power solutions – you will find all you need to make life on board more comfortable.











10 - 93 Mobile refrigeration

Portable coolers Refrigerators 94 - 113 Mobile climate solutions

Roof air conditioners
Under-bench air conditioners

114 - 153 Mobile energy systems

Generators
Mobile energy supply
Battery care
Charging converters
Battery chargers
Inverters
Voltage converters

154 - 205 Mobile comfort solutions

Reversing video systems

Cruise control
Lights
Windows, Hekis, roller blinds
Vacuum cleaner
Gas detector
Safes









**206 - 237**Mobile

kitchen solutions

Grills, spirit stoves, ovens

**Built-in hobs** 

**Built-in hob/sink combinations** 

**Built-in sinks** 

Cooker hoods

Dishwasher

Car-kettle

Coffee-makers

238 - 251

Mobile

sanitation solutions

Cassette toilets

Portable toilets

Sanitation fluids

252 - 265

Product overview



## Our new models for 2010

## Powerful technology for campers and caravaners

That's a good start. We have seldom had as many new products and developments as we have this season. We have gathered together a selection to show you on these two pages – but that is not the whole range, by far. Look forward to some new discoveries when you browse through our catalogue!

## Patented ventilation system

Pages 184 – 185



## Deluxe air conditioners

Our first roof air conditioner with an energyefficient heat pump system. Powerful cooling and heating performance at low energy consumption.



### Generators

As well as petrol and diesel generators, we now offer a liquid gas model for even more versatility for campers.



## Lights

The cosy comforts of home: a whole range of models for your own special lighting design. Extremely energy-saving LED technology.



## Absorption cooler

The first absorption cooler with aluminium housing – perfect design. Cooling performance up to 33°C below ambient temperature. 41 litre capacity.



### Compressor cooler

Sensational, compact design, lightweight and comfortable to carry with a shoulder strap. Standard and deep-freeze, 10.5 litre capacity.



### Compressor cooler

High-tech cooling, now also available as a 60 litre model. Hallmark for the entire product design: premium quality and top performance.



Pages 158 - 165

## Mobile safety solutions

LCD reversing video systems for various requirements. A completely new product range, consisting of two monitors and three colour cameras which can all be combined with one another.



## Charging technology

An addition to the high-quality range of IUOU automatic chargers: an 80 amp and 40 amp model complete the range.

## Dry vacuum cleaner

Specially designed for motorhomes, ideal for hiding away in a storage cupboard – only a socket can be seen.

## Sanitation solutions

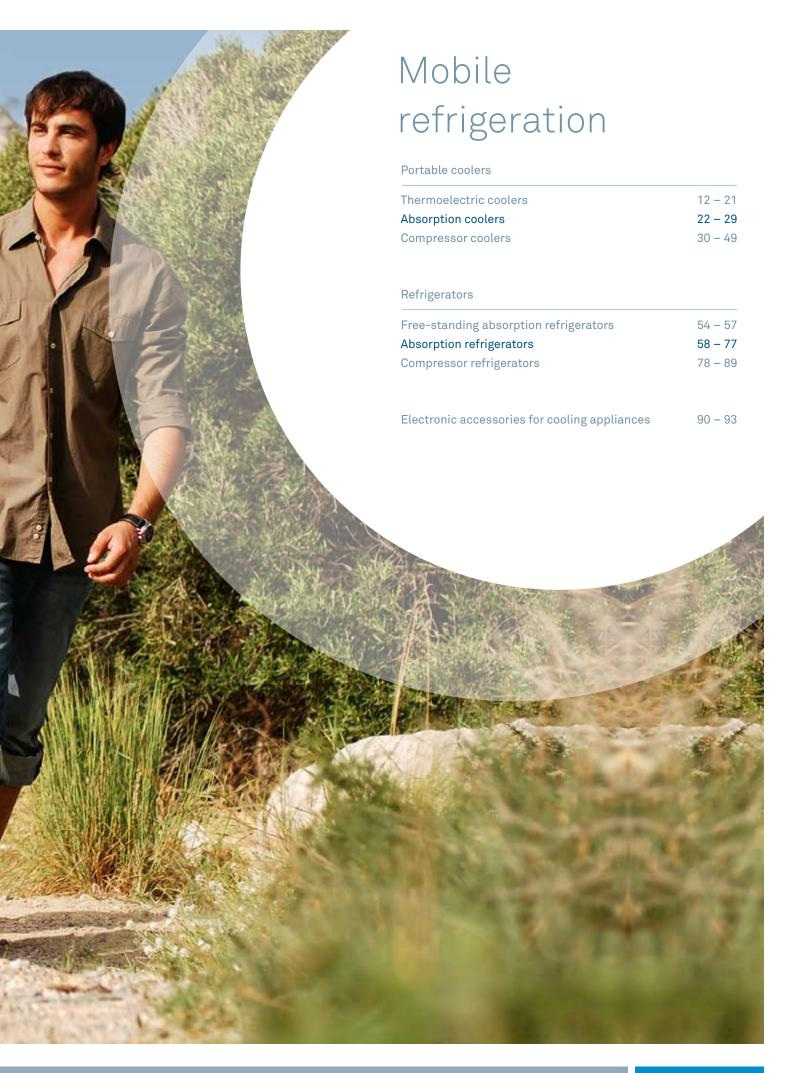
PowerCare sanitation fluid is now also available as ready to use tabs. The new, fast-soluble toilet paper is ideal for camping toilets.















## **Thermoelectrics**

Low-cost, light-weight, versatile

### Inexpensive coolers for personal and professional use

Thanks to their low weight, thermoelectric coolers are particularly easy to carry and transport. Their astonishing cooling capacity of up to 30°C below the ambient temperature is more than sufficient for most purposes, including car journeys, camping or picnics.

Thermoelectrics offer an added bonus: most of the coolers equipped with this wear- and maintenance-free technology can be used for both cooling and heating. Cost-efficient and reliable, thermoelectric energy is "just right" for small and medium-size portable coolers.

### Aluminium cooler with music

## Pages14 - 15 LOW-COSt portable coolers

Pages 16 - 17

This jumbo cooler is characterised by its indestructible aluminium housing and a sound system integrated into the lid, which comes complete with a dock for an MP3 player. For 12/230 volts.

Compact dimensions, large capacities, powerful technology, low price. With their innovative, fresh design the versatile units are perfect for trips into the great unknown.

#### **WAECO** CoolFun MB 40



#### **WAECO** CoolFun CD



CoolFun MB 40

CoolFun CD-22

CoolFun CD-32

## Comfortable high-tech coolers

Pages 18 - 21

WAECO TropiCool coolers provide powerful cooling (up to 30°C below the ambient temperature) and perfect design. TC special electronics with soft-touch operating panel and power-save mode. 12/24/230-volt connection as standard (TC-07: 12/230 volts).

### **WAECO** TropiCool



TropiCool TC-35FL

TropiCool TC-21FL



TropiCool TC-14FL

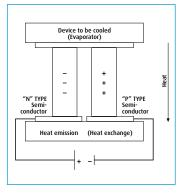


TropiCool TC-07

#### **Thermoelectrics**

The thermoelectric principle was discovered in 1834 by J. C. A. Peltier. Hence, the temperature generating parts of thermoelectric systems are referred to as Peltier elements. Thermoelectrics are based on the fact that cold or heat energy is generated when the connection between different types of metals is linked to a DC power source. The heating or cooling capacity is further enhanced by heat exchangers and air fans. It is well suited to small and medium-sized coolers.

- Ready for operation with 12/24 volts DC or 230 volts AC
- | Cooling performance up to 30°C below the ambient temperature (depending on the size and design of the appliance)
- | Can be used for cooling and for keeping food warm
- | Impeccable operation in inclined position
- Low weight, convenient to transport
- | Wear-resistant and maintenance-free
- | Low investment cost





### **WAECO** CoolFun MB



## Heavy-duty and highly musical

Jumbo cooler with an integrated sound system

Easy listening, pop, classic – what's your favourite? The new CoolFun MB 40 doesn't just dish up snacks and cold drinks, but also your favourite music as well. A sound system integrated into the lid, with a connection for an MP3 player, makes it possible.

Its sound quality is outstanding, the technology tolerates moisture and other effects of the weather. A super-cool aluminium housing also makes the thermoelectric cooler a vision of summer style, as well as unbreakable. It will enjoy many beach or camping holidays and the signs of wear and tear will only make it look even better. With a capacity of 40 litres, it can feed the whole family or friends and the fold-out side handles make it comfortable to carry. Further plus points: cooling performance up to 22 °C

below ambient temperatures and a two-part lid which, when opened, keeps the loss of cold to a minimum. It also conceals an extra panel for the CoolFun MB 40's connection cable, which can be operated using 12 or 230 volts.

Experience the great "music box" on video at www.waeco.com/soundcooler/

#### WAECO CoolFun MB 40 4.02

Thermoelectric cooler with an integrated sound system



Gross capacity	approx. 40 litres	
Voltage	12 volts DC and 230 volts AC (220-240 V)	
Power input	DC: 48 watts; AC: 47 watts	
Temperature range	Refrigeration up to 22°C below ambient temperatures	
Insulation	High-quality CFC-free polyurethane foam	
System	Wear-free thermoelectrics (Peltier system)	
Material	Aluminium housing	
Colour	Aluminium finish/pale grey	
Weight	approx. 9.6 kg	
Quality features	Automatic DC/AC switch-over (12/230 V) for car and power socket, stable and indestructible aluminium housing, fold-out carry handles at the side, two-part lid to keep cold from escaping, cable compartment in the lid, vertical space for 2-litre bottles, 2 detachable grid dividers, exterior and interior fan, integrated and patented speaker system, ready for MP3 player connection, batteries not included	
Test marks	CE, TÜV/GS, e-approved to 2006/28/EC (Automotive FMC Directive)	

#### NEW



Up to 22°C below ambient temperature



12/230 volts

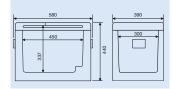
Integrated sound system with an MP3 player connection

Robust aluminium housing

Stable fold-out spring-mounted handles

Two-part lid to stop the cold from escaping

Cable compartment integrated in the lid




Product	Ref. No.
CoolEun MR40	9105300006



Two-part lid: easy to lift – minimal loss of cold



Details: spring-mounted plastic-sheathed handles



Practical detail: roomy cable compartment with a lid which swivels



Integrated sound system with an MP3 player connection

## **WAECO** CoolFun CD



## Cool fun at bargain price

Affordable coolers with AC/DC connection and astonishing extras

WAECO CoolFun coolers are light and handy, yet they have a great deal to offer. Cheerfully blue in colour and compact in design, they are surprisingly roomy inside – large enough to accommodate even tall bottles.

The "trick" is that the **innovative thermoelectric system** takes up little space while providing impressive functionality. It will not only bring the temperature down to +5°C, but also raise it to +70°C if required.

Thanks to the **integrated 230-volt mains adapter** you can run your cooler from the mains at home or the cigarette lighter of your vehicle. The **priority circuit for 230 volts** reduces the strain on the vehicle battery to a minimum.

Additionally, the WAECO CoolFun CD-32 features a **power-save circuit** for maximum economy. The CoolFun CD-22 comes with an **extra insulating lid** for convenient transport without power supply.

WAECO CoolFun will bring pleasure – at work and at play.

#### WAECO CoolFun CD-22 4.02

Thermoelectric cooler with additional insulating lid



Gross capacity	approx. 22 litres
Voltage	12/230 volts DC/AC
Power consumption	approx. 48 watts
Temperature range	Cooling: up to 20°C below the ambient temperature Heating: interior temperature limited by thermostat at +65°C
Insulation	Polyurethane full-foam insulation
System	Wear-free thermoelectrics (Peltier system)
Material	Sturdy injection-moulded parts
Colour	Blue/white
Weight	арргох. 4.8 kg
Quality features	Brushless fan, vertical space for standing 1.5-litre bottles, dynamic interior ventilation, can be switched to cold/warm, practical recessed grip in the lid, ready for connection to 12/230 volts with priority for 230 volts
Scope of delivery	Additional insulating lid
Test marks	CE, TÜV/GS, e-approved to 2006/28/EC (Automotive EMC Directive)



395	255
306	195
300	345

Product	Ref. No.
CoolFun CD-22	CD-22-AC

WAECO CoolFun CD-32
Thermoelectric cooler with power-save circuit



Gross capacity	approx. 32 litres	
Voltage	12/230 volts DC/AC	
Power consumption	approx. 60 watts at 12 volts approx. 70 watts at 230 volts	
Temperature range	Cooling: +5°C to +15°C (up to 25°C below the ambient temperature); Heating: +55°C to +70°C	
Insulation	Polyurethane full-foam insulation	
System	Wear-free thermoelectrics (Peltier system), cold transmission to the interior by dynamically ventilated aluminium heat exchanger, heat dissipation to the outside with high-performance heat exchanger and brushless, wear-free fan	
Material	Sturdy injection-moulded parts	
Colour	Blue/white	
Weight	approx. 8.0 kg	
Quality features	Purpose-built, intelligent power-save circuit, interior temperature continuously variable with slide switch from +5°C to +15°C or +55°C to +70°C, ON/OFF and cold/warm switches on membrane keypad, vertical space for 2-litre bottles, can be used as a chest or upright fridge, ready for connection to 12/230 volts with priority for 230 volts	
Test marks	CE, TÜV/GS, e-approved to 2006/28/EC (Automotive EMC Directive)	



Up to 25°C below ambient temperature

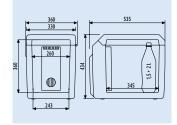


Up to +70°C in the heating mode



12/230 volts

With power-save circuit



Product	Ref. No.
CoolFun CD-32	CD-32-AC

**WAECO** TropiCool







## The comfort series for cool enjoyment

High-tech coolers with DC/AC and special electronics

Mobility, performance and convenience – these are the hallmarks of the WAECO TropiCool series. State-of-the-art thermoelectrics make for outstanding cooling results up to 30°C below the ambient temperature. Add to this all the useful features and functions: 12/24/230 volts DC/AC as standard, individual

temperature regulation with LED display and memory function, to name but a few. At the touch of a button the coolers (+1°C to +15°C) can be turned into warmer boxes (+50°C to +65°C). WAECO TropiCool – the comfort class of thermoelectric refrigeration.







12/24 volts DC



230 volts AC

WAECO TropiCool coolers provide plug & play convenience, no matter whether you've got a 12/24-volt or 230-volt power source. The DC/AC feature is available as standard! (TC-07: 12/230 volts.)



### The intelligent power-save circuit

TropiCool coolers are great energy savers. As soon as the power is on, they **cool at full capacity** to reach the desired temperature. Once this has been achieved, they switch automatically to the **power-save mode**. In this mode, the Peltier element draws very little power. This gives rise to an insulation bridge that prevents heat from flowing

into the cooling compartment. **Example:** a conventional cooler operated in the 12-volt mode consumes between 4 and 4.5 Ah per hour to achieve an interior temperature of +5°C at an ambient temperature of +25°C, the WAECO TropiCool TC-21FL makes do with just 2.1 Ah per hour.

### Perfect down to the last detail – product benefits of the TropiCool series

- Highly effective insulation
   Outstanding energy efficiency
- Dynamic interior ventilation
   Significantly improved cooling performance
- > Wear-free fans Long service life
- > Intelligent power-save circuit
  Electronics switch automatically to power-save
  mode once the desired interior temperature
  has been reached (for TC-14FL, TC-21FL and TC-35FL, p. 20 21).
- > 12/24/230 volts as standard With priority circuit for 230 volts
- Heat exchanger and high-performance Peltier element Cooling performance up to 30°C below ambient temperature!\*
- Magnetic switch
   Switches the interior fan off when you open the cooler
- > Universal fixing kit for TC-14FL, TC-21FL and TC-35FL (p. 20)





#### TC special electronics with soft-touch operating panel

**WAECO TropiCool coolers\*** provide refrigeration up to 30°C below the ambient temperature and heating up to +65°C. Using the soft-touch operating panel, you can set the desired temperature in seven stages each: from +1°C to +15°C in the cooling mode, or from +50°C to +65°C in the heating mode. The memory function saves the last set parameters.

- > Cooling up to 30°C below ambient temperature
- > Heating up to +65°C
- > 7-stage temperature regulation for cooling and heating
- > LED temperature display
- > Memory function saves the last settings
- > Membrane keypad protects the electronics from dust and moisture
- \* All models except TC-07

#### WAECO TropiCool TC-07

Thermoelectric cooler



Gross capacity	approx. 7 litres	
Voltage	12/230 volts DC/AC	
Power input	approx. 36 watts at 12 volts DC approx. 40 watts at 230 volts AC	
Temperature range	Cooling: approx. +5°C (up to 25°C below ambient temperature); Heating: approx. +65°C	
Insulation	Polyurethane full-foam insulation	
System	Wear-free thermoelectrics (Peltier system), cold/heat transmission to the interior through coated aluminium container, heat dissipation to the outside by brushless, wear-free fan	
Colour	Dark grey/pale grey	
Weight	approx. 2.8 kg	
Quality features	Temperature regulation for cooling and heating with fixed point thermostats, ready for connection to 230 volts	
Scope of delivery	Shoulder strap, 12-volt connection cable and 230-volt mains adapter included	
Test marks	CE, TÜV/GS, e-approved to 2006/28/EC (Automotive EMC Directive)	
Product	Ref. No.	
TropiCool TC-07	TC-07UG-12/230	



12/230 volts

4.01

4.01

#### **WAECO TropiCool TC-14FL**

Thermoelectric cooler with TC special electronics



Gross capacity	approx. 14 litres	
Voltage	12/24 volts DC and 230 volts AC	
Power consumption	approx. 55 watts at 12 volts DC approx. 60 watts at 24 volts DC approx. 80 watts at 230 volts AC	
Average running time	30% at +20°C ambient temperature	
Temperature range	Cooling: +1°C to +15°C (up to 30°C below ambient temperature) Heating: +50°C to +65°C	
Insulation	Polyurethane full-foam insulation	
System	Wear-free thermoelectrics (Peltier system), cold transmission to the interior by dynamically ventilated aluminium heat exchanger, heat dissipation to the outside by high-performance heat exchanger and brushless, wear-free fan	
Material	Sturdy injection moulded parts	
Colour	Dark grey/pale grey	
Weight	approx. 5.0 kg	
Quality features	TC special electronics: 7-stage electronic thermostat with LED indicators, memory function, ON/OFF and cold/warm option activated with soft-touch operating panel, intelligent power-save circuit. Integrated mains supply unit with priority circuit, outstanding cooling performance, magnetic switch to deactivate the interior fan when the box is opened, detachable lid with magnetic closure, sturdy, fold-away handle	
Test marks	CE, TÜV/GS, e-approved to 2006/28/EC (Automotive EMC Directive)	
Product	Ref. No.	
TropiCool TC-14FL  Optional extra	TC-14FL-AC	
16 1 19		





in the heating mode

12/24/230 volts

TC special electronics



4.01

#### Universal fixing kit

For TropiCool TC-14FL, TC-21FL, TC-35FL: fastening of TropiCool coolers in vehicles.

Universal fixing kit



Material	Powder-coated metal
Colour	Black
Scope of delivery	Two base plates, two adjustable straps, set of screws

UFK-T

Product	Ref. No.	
Universal fixing kit	UFK-T	



www.dometic-waeco.com

#### WAECO TropiCool TC-21FL

Thermoelectric cooler with TC special electronics



Gross capacity	approx. 21 litres	
Voltage	12/24 volts DC and 230 volts AC	
Power consumption	approx. 55 watts at 12 volts DC approx. 60 watts at 24 volts DC approx. 80 watts at 230 volts AC	
Average running time	32% at +20°C ambient temperature	
Temperature range	Cooling: +1°C to +15°C (up to 30°C below ambient temperature); Heating: +50°C to +65°C	
Insulation	Polyurethane full-foam insulation	
System	As for TC-14FL	
Material	Sturdy, injection-moulded parts	
Colour	Dark grey/pale grey	
Weight	арргох. 6.0 kg	
Quality features	TC special electronics: 7-stage electronic thermostat with LED indicators, memory function, ON/OFF and cold/warm option activated with soft-touch operating panel, intelligent power-save circuit. Integrated mains supply unit with priority circuit, outstanding cooling performance, magnetic switch to deactivate the interior fan when the box is opened, detachable lid with magnetic closure, sturdy, fold-away handle, vertical space for 2-litre bottles, adjustable grid divider	
Test marks	CE, TÜV/GS, e-approved to 2006/28/EC (Automotive EMC Directive)	

Product	Ref. No.
TropiCool TC-21FL	TC-21FL-AC
<b>Optional extra</b> Universal fixing kit	UFK-T



4.01





12/24/230 volts

TC special electronics



4.01

#### **WAECO TropiCool TC-35FL**

Thermoelectric cooler with TC special electronics



Gross capacity	approx. 35 litres	
Voltage	12/24 volts DC and 230 volts AC	
Power consumption	approx. 55 watts at 12 volts DC approx. 60 watts at 24 volts DC approx. 80 watts at 230 volts AC	
Average running time	35% at +20°C ambient temperature	
Temperature range	Cooling: +1°C to +15°C (up to 30°C below ambient temperature); Heating: +50°C to +65°C	
Insulation	Polyurethane full-foam insulation	
System	As for TC-14FL	
Material	Sturdy, injection moulded parts	
Colour	Dark grey/pale grey	
Weight	арргох. 10.0 kg	
Quality features	TC special electronics: 7-stage electronic thermostat with LED indicators, memory function, ON/OFF and cold/warm option activated with soft-touch operating panel, intelligent power-save circuit. Integrated mains supply unit with priority circuit, outstanding cooling performance, magnetic switch to deactivate the interior fan when the box is opened, detachable lid with snap lock closure, handy carrying grips, vertical space for 2-litre bottles, adjustable grid divider	
Test marks	CE, TÜV/GS, e-approved to 2006/28/EC (Automotive EMC Directive)	

*
Up to 30°C below ambient temperature
Up to +65°C in the heating mode
BC-AC BC-AC
12/24/230 volts
Jumbo cooler for campers, travellers and truckers
TC special electronics
0111

376	550
265	340 77/31

Product	Ref. No.	
TropiCool TC-35FL	TC-35FL-AC	
<b>Optional extra</b> Universal fixing kit	UFK-T	

## **Dometic**



## Absorption technology

Cooling with power and gas

## Universal leisure fridges

Silent and truly mobile, absorption coolers give camping enthusiasts all the freedom they need. **Gas operation** in a remote field, **convenient 230-volt hook-up** at the campsite, power supply from the **cigarette lighter socket in cars or motorhomes** –

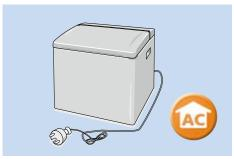
anything is possible! Switch-over from one energy mode to another in a trice! Whether gas, 12 or 230 volts, the refrigeration system adjusts to suit your needs – up to 33°C below the ambient temperature.

cooling

#### **Gas operation**



#### 230-volt connection



12-volt connection



## High-end models from luxurious to low-cost

#### Pages 24 - 29

The new cooler with its classy, indestructible aluminium housing proves how attractive absorption cooling can be. Two tried-and-tested basic models and the cooler on wheels with its pull-out telescope handle round off the program. Cooling performance up to 33°C below ambient temperature. Hassle-free operation on 12 volts, 230 volts and gas.

#### **Dometic** CombiCool





CombiCool RC 4000 EGP 33 litres



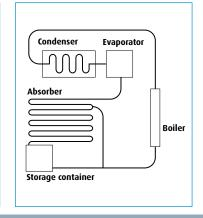


Combicool RC 1600 EGP

33 litres

### How absorption cooling works

A concentrated ammonia solution is heated in a boiler and driven off as vapour. The pressurised ammonia gas is then liquefied in a condenser. Supplied with hydrogen, it evaporates and extracts heat from the storage container. The ammonia gas then enters the absorber where it is reabsorbed in a weak solution of ammonia. Finally, the saturated solution flows back to the boiler where the whole cycle starts again.







## Great outfit - great performance!

A dazzling performance by the first absorption cooler with aluminium housing! The CombiCool RC 2200 EGP looks unbelievably good and is well-connected everywhere - at a barbecue on the terrace, at a picnic under the awning or far away from civilisation.

excellent cooling performances up to 33°C below ambient bottles. It features recessed side grips to make the unit temperature and is completely silent. The CombiCool comfortable to transport. RC 2200 EGP has a capacity of 41 litres and a perfect

Thanks to optimised absorption technology it provides interior design which allows you to cool up to eight 2-litre



Elegant aluminium housing



3-stage flame regulation in gas mode, piezo ignition, thermostat regulation in 230-volt mode



Vertical space for 1.5- and 2-litre bottles

#### Dometic CombiCool RC 2200 EGP

Absorption coolers for 12 volts, 230 volts and gas



Gross capacity		41 litres
Connections		230 volts AC 12 volts DC Gas
Input rating	230 volts/12 volts gas	85 watts 10.5 g/h
Consumption	230 volts 12 volts gas min./max.	1.6 kWh/24 h 170 Ah/24 h 187/252 g/24 h
Cooling capacit	ty	Up to 33°C below ambient temperature
Insulation		CFC-free polyurethane foam
System		Absorption cooling
Material		Aluminium housing
Colour		Aluminium finish/black
Weight		14 kg
Quality features	S	Piezo ignition, thermostat regulation in 230-volt mode, 3-stage flame regulation in gas mode, vertical space for 1.5- and 2-litre bottles, recessed grips, sturdy cabinet, ice cube tray
Test mark		Certified to European Gas Appliance Directive 90/396/EEC

### NEW

4.27



Up to 33°C below ambient temperature



12/230 volts

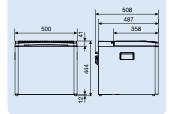


Gas

The only absorption cooler with aluminium housing – perfect design

Noiseless operation

Ice cube tray included



Product	Ref. No.	
CombiCool RC 2200 EGP, 50 mbar	9105202809	D, CH, A
CombiCool RC 2200 EGP, 30 mbar with hose, only permitted for use on a gas socket [coupling]	9105202812	D, CH, A
CombiCool RC 2200 EGP, 30 mbar	9105202810	DK, FI, N, S
CombiCool RC 2200 EGP, 30 mbar	9105202817	F, I, E, NL
CombiCool RC 2200 EGP, 28-37 mbar	9105202808	UK

More country-specific models on request.





## **Dometic** CombiCool



## Independence at an incredible price

Chill wherever you want. The Dometic CombiCool RC 1200 EGP and RC 1600 EGP offer you a choice of power sources to suit any surroundings. The absorption coolers run on 12-volt supply in the vehicle, on 230-volt mains supply at home or at the campsite and can easily be switched to gas operation at remote locations.

This useful cooler achieves cooling of up to 25°C below ambient temperature and can also make ice cubes for your drinks – an ice cube tray is included. With a capacity of 41 litres and room to store 1.5 and 2.0 litre bottles standing up, the CombiCool **RC 1200 EGP** is the perfect camping cooler. It is also extremely affordable, offering all this for an incredibly reasonable price!

And when space it short, the **RC 1600 EGP** shows its strengths: large interior capacity despite small dimensions, powerful cooling performance up to 30°C below ambient temperature.



3-stage flame regulation in gas mode, piezo ignition, thermostat regulation in 230-yolt mode.



The special lid construction of the RC 1200 RGP eliminates the need for a gasket



Evaporator provides space for an ice cube tray



Vertical space for 1.5- and 2-litre bottles

#### Dometic CombiCool RC 1200 EGP

Absorption cooler for 12 volts, 230 volts and gas



Gross capacity		41 litres
Connections		230 volts AC 12 volts DC Gas
Input rating	230 volts/12 volts gas	85 watts 10.6 g/h
Consumption	230 volts 12 volts gas min./max.	1.6 kWh/24 h 170 Ah/24 h 197/255 g/24 h
Cooling capaci	ty	Up to 25°C below ambient temperature
Insulation		CFC-free polyurethane foam
System		Absorption cooling
Material		Housing made from coated sheet steel
Colour		Silver/grey
Weight		16 kg
Quality features	S	Piezo ignition, thermostat regulation in 230-volt mode, 3-stage flame regulation in gas mode, vertical space for 1.5- and 2-litre bottles, recessed grips, sturdy cabinet, ice cube tray
Test mark		Certified to European Gas Appliance Directive 90/396/EEC



4.27

Up to 25°C below ambient temperature



12/230 volts



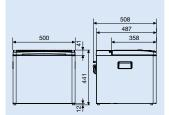
Ga

Sturdy housing and functional design

Noiseless operation

Ice cube tray included

Value for money!



Product	Ref. No.	
CombiCool RC 1200 EGP, 50 mbar	9105202819	D, CH, A
CombiCool RC 1200 EGP, 30 mbar with hose, only permitted for use on a gas socket [coupling]	9105202823	D, CH, A
CombiCool RC 1200 EGP, 30 mbar	9105202820	DK, FI, N, S
CombiCool RC 1200 EGP, 30 mbar	9105202822	F, I, E, NL
CombiCool RC 1200 EGP, 28-37 mbar	9105202821	UK

More country-specific models on request.

#### Dometic CombiCool RC 1600 EGP

Absorption coolers for 12 volts, 230 volts and gas



Gross capacity		33 litres
Connections		230 volts AC 12 volts DC Gas
Input rating	230 volts/12 volts gas	75 watts 10.5 g/h
Consumption	230 volts 12 volts gas min./max.	1.35 kWh/24 h 150 Ah/24 h 187/252 g/24 h
Cooling capacity	у	Up to 30°C below ambient temperature
Insulation		CFC-free polyurethane foam
System		Absorption cooling
Material		Housing made from coated sheet steel
Colour		Silver/grey
Weight		16 kg
Quality features		Piezo ignition, thermostat regulation in 230-volt mode, 3-stage flame regulation in gas mode, vertical space for 1.5- and 2-litre bottles, recessed grips, sturdy cabinet, ice cube tray
Test mark		Certified to European Gas Appliance Directive 90/396/EEC



Up to 30°C below ambient temperature



12/230 volts

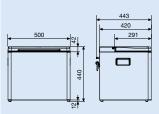


Gas

Sturdy housing and functional design

Noiseless operation

Ice cube tray included



Product	Ref. No.	
CombiCool RC 1600 EGP, 50 mbar	9105200001	D, CH, A
CombiCool RC 1600 EGP, 30 mbar with hose, only permitted for use on a gas socket [coupling]	9105200021	D, CH, A
CombiCool RC 1600 EGP, 30 mbar	9105200002	DK, FI, N, S
CombiCool RC 1600 EGP, 28-37 mbar	9105200003	F, I, E, NL
CombiCool RC 1600 EGP, 28-37 mbar	9105200004	UK
More country-specific models on request.		

## **Dometic** CombiCool



## Refrigeration on wheels ...

The Dometic CombiCool RC 4000 EGP has been fitted with sturdy wheels and a pull-out telescopic handle. These make it so mobile it can follow you anywhere - you don't need to worry about how to carry drinks, snacks or food for the barbeque.

Storage volume of 33 litres and refrigeration performance up to 30°C below ambient temperature are offered by this noiseless absorption cooler. It will also supply the ice cubes to go in your chilled drink, thanks to the ice cube tray that is included. Cutlery and serviettes can be stored in the practical nets on the front of the appliance. In common with all 3-way refrigerators the CombiCool RC 4000 EGP can be run on three different power sources: 12-volt car battery, 230-volt mains power and gas. Enjoy maximum mobility with this top quality absorption fridge.



Pull-out telescopic handle and sturdy wheels for convenient transport

#### Dometic CombiCool RC 4000 EGP

Absorption cooler for 12 volts, 230 volts and gas



Gross capacity		33 litres	
Energy supply		230 volts AC 12 volts DC Gas	
Input rating	230 volts/12 volts Gas	80 watts 9.5 g/h	
Consumption	230 volts 12 volts Gas min./max.	1.40 kWh/24 h 160 Ah/24 h 156/230 g/24 h	
Cooling capacity		up to 30°C below ambient temperature	
Insulation System		Full foam insulation in CFC-free polyurethane foam	
		Absorption cooling	
Material		Injection-moulded plastic housing	
Colour Weight		Grey	
		16 kg	
Quality features		Piezo ignition, thermostat regulation in 230-volt mode, min-max regulation in gas mode, capacity for up to 56 cans [330 ml] or 10 large bottles [1.5 litres], vertical space for 1.5- and 2-litre bottles, ice cube tray, recessed grips, flat evaporator, sturdy cabinet, practical net pocket for magazines and accessories, pull-out telescopic handle, sturdy wheels	
Test mark		Certified to European Gas Appliance Directive 90/396/EEC	



4.27

Up to 30°C below ambient temperature



12/230 volts



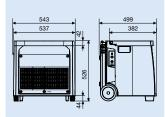
Gas

Sturdy wheels and pull-out telescopic handle

Two net pockets for accessories

Ice cube tray included

Noiseless operation



Product	Ref. No.	
CombiCool RC 4000 EGP, 50 mbar	9105200017	D, CH, A
CombiCool RC 4000 EGP, 30 mbar	9105200018	DK, FI, N, S
CombiCool RC 4000 EGP, 28-37 mbar	9105200019	F, I, E, NL
CombiCool RC 4000 EGP, 28-37 mbar	9105200020	UK

More country-specific models on request.



Recessed carrying grips for convenient transport by hand



Large, sturdy wheels



Spacious net pockets for accessories



Storage capacity: 10 1.5 litre bottles or 56 330 ml cans



The special lid construction of the RC 4000 EGP eliminates the need for a gasket



Evaporator provides space for an ice cube tray



Min-max regulation in gas mode, piezo ignition, thermostat regulation in 230-volt mode



Handy organiser for connection cables







## Compressor cooling

## Powerful and durable

#### **Even at extreme outside temperatures**

Excellent cooling performance regardless of the ambient temperature, versatile use — these are the distinguishing features of a compressor cooler. Choose from a large and well-proven range that leaves nothing to be desired. It extends from low-cost 230-volt basic models to built-in coolers for kitchenettes. All units are designed for mobile use and are as powerful as a domestic fridge.

| Most powerful and most durable cooling in mobile and "stationary" use

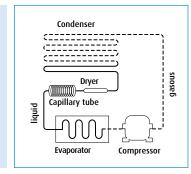
deep-freezing

- | **Excellent cooling performance** even at extreme ambient temperatures
- | Suitable for deep-freezing
- | Energy saving and superbly quiet operation
- Impeccable operation in inclined position
- | Suitable for operation with a solar panel

### **Compressor technology**

Compressor cooling appliances work with a CFC-free refrigerant that changes from liquid to gas as it flows through the evaporator. In the process the evaporator extracts heat from the refrigeration compartment – it's getting cold. The compressor draws in the gaseous refrigerant, compresses it and passes it on to the condenser. Here, the absorbed heat is released to the atmosphere. The refrigerant changes to the original liquid state and flows back to the evaporator, where the cycle starts again.

- | Problem-free operation with 12/24 volts DC or 12/24 volts and 100 240 volts AC
- | Refrigeration and deep-freezing
- | Excellent cooling performance even at extreme outside temperatures
- | Minimal power consumption
- | Integrated battery protection
- | Ideal for solar operation





### High-performance basic cooler

Excellent cooling and freezing performance regardless of the ambient temperature. Sturdy, functional, energy-saving. 40 litres capacity. Connection to 230 V AC mains socket – ideal for camping, leisure or as a stand-by freezer at home.

## Super-compact compressor coolers

Favourably priced entry-level compressor coolers. With performance and handling qualities that will ensure you will enjoy their benefits for years to come. Refrigeration and deep-freezing, 10.5 to 23 litre capacity. In addition, they feature a compact design which fits where others won't.

#### **WAECO** CoolFun CK

Pages 32 - 33

**WAECO** CoolFreeze CDF

Pages 34 - 37









CoolFun CK-40D

CoolFreeze CDF-11

CoolFreeze CDF-18

CoolFreeze CDF-25

## High-tech coolers

Pages 38 - 42

Unbeatable performance in all mobile applications. Excellent cooling and deep-freezing even at extreme ambient temperatures. Compact dimensions, energy-saving and quiet operation. Available in sizes from 31 to 106 litres, for 12/24 volts DC and 100 – 240 volts AC.





CoolFreeze CF-35

CoolFreeze CF-40

CoolFreeze CF-50

CoolFreeze CF-60

CoolFreeze CF-80

CoolFreeze CF-110

Pages 48 - 49

## Fridge/freezer with rechargeable battery

Super-cool – even if there's no external power available. Up to 18 hours independent operation with integrated battery, which can be recharged from the vehicle battery or a mains socket (optional mains adapter). With mains priority circuit and other comfort features.

#### Built-in coolers

WAECO CoolMatic CB built-in coolers are opened from the top. Featuring detachable cooling units, they are extremely compact and therefore ideal for installation in kitchenettes or benches.

#### **WAECO** CoolFreeze CF



Page 43 WAECO CoolMatic CB





CoolMatic CB-36

CoolMatic CB-40

CoolFreeze CF-32UP

## **WAECO** CoolFun CK



## For camping, home and leisure

Powerful compressor cooler for 230 volts



This portable fridge not only cools your drinks, it will keep frozen food reliably "on ice". The temperature is continuously variable from +10°C to −15°C.

The WAECO CoolFun CK-40D compressor cooler can be a genuine alternative to an absorption unit. Ready for operation on 12 volts, 230 volts or gas, absorption coolers are very flexible in use. However, their cooling performance will largely depend on the ambient temperature.

The **CoolFun CK-40D**, by contrast, provides **extra-ordinary energy efficiency** even at high outside temperatures. It is the best choice if you are looking for a portable **230-volt cooler** with excellent performance and **low power consumption**.



### Cooler and freezer all in one: for indoors or out, every day and holiday

The multi-purpose fridge/freezer CoolFun CK-40D is a **highly efficient** quick chiller. It comes with a **powerful AC compressor, extra-strong insulation and an all-round rubber seal.** The cooling temperature is continuously variable from +10°C to -15°C. Wear-free refrigeration circuit. Ready for connection to 230 volts.



Easy-to-read digital temperature display



Room for it all: even for 2-litre bottles standing upright



Safe storage of sensitive food: deep-freezing up to −15°C

## **WAECO** CoolFreeze CDF



## **Ice-cold mobility!**

## Slimline compressor coolers at nice prices

The three coolers in the WAECO CoolFreeze CDF series like to travel as much as you do. And are as hassle-free to handle as a thermoelectric cooler. Its remarkably low weight, shoulder strap, and carry handle/s make it absolutely "portable" and ready to go anywhere. And stowage won't ever be a problem: the highly compact design means it will fill any niche perfectly. Additional plus points really start to add up when it comes to performance: refrigeration and deep-freezing up to -18°C with minimal energy consumption! And the pricing? So convincing that you won't be able to resist ...


#### The benefits of the WAECO CoolFreeze CDF at a glance:

- Excellent cooling and deep-freezing even at extreme outside temperatures
- Slim, slender design
- > Very comfortable to carry
- Energy saving and superbly quiet operation
- > Impeccable operation in inclined position
- > 12/24 volts DC
- 230-volt connection with low-priced mains adapter
- Suitable for operation with a solar panel

## The compressor sensation

All the advantages now available in pocket-size format!

The WAECO CoolFreeze CDF-11, which is suitable for deep-freezing, represents a new era in the world of compressor coolers. And that in a size which previously seemed impossible. As incredibly compact as a thermoelectric BordBar and therefore an optimum fit – in corners, cabinets and in (towing) vehicles – strapped in on the passenger or rear seat. 10.5 litre volume, refrigeration and deep-freezing down to –18°C, regardless of high ambient temperatures. Only 8.8 kg in weight, and the shoulder strap makes it comfortable to carry.



#### **WAECO CoolFreeze CDF-11**

Portable compressor cooler for refrigeration and deep-freezing



Gross capacity	approx. 10.5 litres	
Voltage	12/24 volts DC	
Power input	approx. 30 watts	
Temperature range	+10°C to −18°C, continuously variable via electronic thermostat	
Power consumption	0.36 kWh/24 h	
Insulation	CFC-free polyurethane foam	
System	Compressor with integrated control electronics, low voltage protection (can be disabled), electronic fuse/automatic reverse pole protection	
Material	Housing and lid PP	
Colour	Pale grey/dark grey	
Weight	approx. 8.8 kg	
Quality features	Electronic thermostat with digital temperature display, 3-stage battery monitor, LED interior light, adjustable shoulder strap, two drink holders, easy and secure fastening with the vehicle safety belt	
Scope of delivery	DC connection cable	
Test mark	CE, e-approved to 2006/28/EC (Automotive EMC Directive)	

# Product Ref. No. CoolFreeze CDF-11 9105100007 Optional extras: Mains adapter 230 V > 24 V EPS-100W

#### NEW



Temperature range +10°C to -18°C



Suitable for solar operation

Extremely compact design

Two integrated drink holders

Securely fastened in a vehicle using the vehicle's own seat belts

230-volt connection with low-priced mains adapter (pages 90 – 93)



Two practical drink holders, convenient access with one hand



Enough room for the day's provisions, extra compartment for small snacks



Display with digital temperature readout



Connection cable for 12/24 volts DC, battery monitor can be disabled

## Compressor cooling "light"

Fridge and freezer all in one

Another "flyweight": the WAECO CoolFreeze CDF-18 is also remarkably light for a compressor cooler. At just 11.5 kg, it is extremely comfortable to transport using the sturdy carry handle. Thanks to optimised interior and exterior dimensions, the cooler provides a whopping 18 litre capacity and easily holds 2-litre bottles. In terms of performance, the CDF-18 qualifies as a true heavyweight: refrigeration and deep-freezing up to –18°C with minimal energy consumption!



#### **WAECO CoolFreeze CDF-18**

Portable compressor cooler for refrigeration and deep-freezing



Gross capacity	approx. 18 litres		
Voltage	12/24 volts DC		
Power input	approx. 35 watts		
Average running time	10% at +20°C ambient temperature 18% at +32°C ambient temperature both at +5°C interior temperature		
Power consumption	Power input x average running time		
Temperature range	+10°C to $-18$ °C, continuously variable via electronic thermostat		
Insulation	CFC-free PU foam		
System	Compressor with integrated control electronics, low-voltage protection adjustable for leisure or starter battery by means of a slide switch, electronic fuse/automatic reverse pole protection, dynamically ventilated wire tube condenser, aluminium rollbond evaporator		
Material	Cabinet: PP; lid: PE		
Colour	Body: pale grey/dark grey; lid: dark grey		
Weight	арргох. 11.5 kg		
Quality features	Detachable fold-up lid, sturdy carrying handle, vertical space for standing 2-litre bottles		
Scope of delivery	DC connection cable		
Test marks	CE, TÜV/GS, e-approved to 2006/28/EC (Automotive EMC Directive)		

	X	*	XX	

4.29

Temperature range +10°C to -18°C

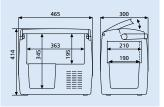


Suitable for solar operation

Energy saver: short running times with reinforced insulation: consumes only 0.29 Ah/h to reach +5°C interior temperature at +20°C ambient temperature

Insulating protective cover as accessory (page 45)

230-volt connection with low-priced mains adapters (pages 90 – 93)



Product	Ref. No.
CoolFreeze CDF-18	910510000
<b>Optional extras</b> Mains adapter 230 V > 24 V	EPS-100W



Easy to operate, secure closing mechanism



Insulating protective cover

Robust, elegant, extremely comfortable carrying handle



IC-CF-18

Vertical insertion of the folding grid: space for standing 2-litre bottles



Salad underneath, bottles above: the horizontal folding grid arranges everything



Left: continuously variable electronic thermostat; right: two-stage battery monitor

# Fits into every niche

Slim size, nice price

It fits where others won't: with its tall and slim design, the WAECO CoolFreeze CDF-25 effortlessly slides into narrow gaps and niches in your (recreational) vehicle. It can be secured in place by a fixing kit – available as an optional extra. It is convenient to transport and provides 23 litres capacity for refrigeration or deepfreezing. Power consumption? Minimal. All in all, a cool insider tip for price-conscious buyers!



#### **WAECO CoolFreeze CDF-25**

Compressor cooler for refrigeration and deep-freezing



Gross capacity	approx. 23 litres (19 l for refrigeration/deep-freezing, 4 l for fresh food)
Voltage	12/24 volts DC
Power input	approx. 35 watts
Average running time	15% at +20°C ambient temperature 19% at +32°C ambient temperature both at +5°C interior temperature
Power consumption	Power input x average running time
Temperature range	+10°C to -18°C, continuously variable via electronic thermostat
Insulation	CFC-free PU foam
System	Compressor with integrated control electronics, low voltage protection adjustable for leisure and starter battery by means of a slide switch, electronic fuse/automatic reverse pole protection, dynamically ventilated wire tube condenser, aluminium rollbond evaporator
Material	Cabinet: PP, lid: PE
Colour	Body: pale grey/dark grey; lid: dark grey
Weight	approx. 12.5 kg
Quality features	Detachable lid (lid mount at the front), vertical space for standing 2-litre bottles, interior light
Scope of delivery	DC connection cable, detachable wire basket
Test marks	CE, TÜV/GS, e-approved to 2006/28/EC (Automotive EMC Directive)

425	550 182 123 9 285	260

Product	Ref. No.
CoolFreeze CDF-25	9105100003
Optional extras	
Mains adapter 230 V > 24 V	EPS-100W
Universal fixing kit	UFK-C
Insulating protective cover	IC-CF-25



4.29

Temperature range +10°C to -18°C



Suitable for solar operation

Slim body – minimal space consumption

Insulating protective cover and fixing kit as accessories (pages 44 – 45)

230-volt connection with low-priced mains adapters (pages 90 – 93)





Closing mechanism: easy to use and super-safe



Left: continuously variable electronic thermostat; right: two-stage battery monitor




Robust lid hinge, sturdy injection moulded cabinet



Space for upright storage of 2-litre bottles across the entire base

## **WAECO** CoolFreeze CF



# Premium boxes for all applications

# High-tech unlimited

Compressor technology at its best – that's the term used to describe the **CoolFreeze series coolers CF-35 to CF-110. The high-performance appliances can be operated on almost any mains network.** Whether 12, 24, 100 or 240 volts – the integrated power supply unit recognises each voltage and adjusts itself accordingly.

CoolFreeze CF series coolers feature optimised dimensions and are easy to transport. Their generous capacity makes them ideal for use in motorhomes and caravans, on boats or yachts – wherever mobile refrigeration is required.

Optional accessories include **fridge slides** for convenient slide-out access and a **fixing kit** for a firm and secure hold in the vehicle.

CoolFreeze CF-35 to CF-110 – the significant benefits at a glance:

- CF special electronics with digital temperature display
- > 12/24 volts DC and 100 240 volts AC
- Excellent cooling performance even at extreme ambient temperatures
- > Deep-freeze functionality
- > Energy saving and superbly quiet operation
- Impeccable operation in inclined position
- > Suitable for operation with a solar panel



**CoolFreeze CF-35** 

CoolFreeze CF-40

CoolFreeze CF-50

**NEW! CoolFreeze CF-60** 

**CoolFreeze CF-80** 

CoolFreeze CF-110

#### CF special electronics with digital temperature display, soft start and turbo cooler

The six CoolFreeze coolers CF-35 to CF-110 are equipped with the CF special electronics system featuring the following functions:

- > Intelligent, automatic turbo cooler
- > 3-stage battery protection to be set on the digital display
- > 4-digit display readout
- > Digital display in Celsius or Fahrenheit
- > Free temperature setting on the display
- > Display of current interior temperature
- > Status and error indication by 2 separate LEDs
- > Memory function saves the last settings



Turbo power with economy. The CF special electronics system gives the compressor a soft and power-saving start at 2500 rpm. If the preset temperature is not reached within a short period of time or a temperature below -12°C has been set, the turbo cooler switches on automatically to boost the compressor speed. As soon as a preset temperature up to -12°C has been reached, the system switches back to economy mode (except if a temperature below -12°C has been set).

The outcome: fast yet economical cooling from +10°C to -18°C.



Standard interior light for a clear overview in the dark



Ready for connection to 12/24 volts DC and 100 - 240 volts AC with mains priority circuit



A smart organiser: detachable wire basket (all models except CF-35); CF-40/CF-50: wire basket with grid divider



Convenient transport with ergonomically shaped recessed grips and sturdy, detachable

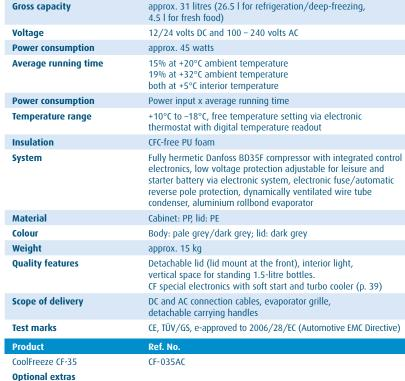
> Fridge slides and fixing kit as accessory (p. 44) > Insulating protective covers as accessory (p. 45)

#### WAECO CoolFreeze CF-35 4.10

Compressor cooler for refrigeration and deep-freezing with CF special electronics







SLD-060

UFK-C

IC-CF-35

**SLD-060W** 

#### WAECO CoolFreeze CF-40

Compressor cooler for refrigeration and deep-freezing with CF special electronics

Fridge slide, long

Fridge slide, wide

Universal fixing kit

Insulating protective cover

Insulating protective cover



Gross capacity	approx. 37 litres (31 l for refrigeration/deep-freezing, 6 l for fresh food)
Voltage	12/24 volts DC and 100–240 volts AC
Power input	approx. 45 watts
Average running time	18% at +20°C ambient temperature 22% at +32°C ambient temperature both at +5°C interior temperature
Power consumption	Power input x average running time
Temperature range	+10°C to $-18$ °C, free temperature setting via electronic thermostat with digital temperature readout
Insulation	CFC-free PU foam
System	As for CF-35
Material	Cabinet: PP, lid: PE
Colour	Body: pale grey/dark grey, lid: dark grey
Weight	approx. 16 kg
Quality features	Detachable lid (lid mount at the front), interior light, vertical space for standing 2-litre bottles. CF special electronics with soft start and turbo cooler (p. 39)
Scope of delivery	DC and AC connection cables, removable wire basket, detachable carrying handles
Test marks	CE, TÜV/GS, e-approved to 2006/28/EC (Automotive EMC Directive)
Product	Ref. No.
CoolFreeze CF-40	CF-040AC
<b>Optional extras</b> Fridge slide, long	SLD-060
Fridge slide, wide	SLD-060W
Universal fixing kit	UFK-C

IC-CF-40

CF special electronics with soft start and turbo cooler

Temperature range

+10°C to -18°C

Suitable for

solar operation

12/24 volts DC and

100 - 240 volts AC

Protective cover, fridge

slides and fixing kit

as accessories (pages 44 – 45)



#### WAECO CoolFreeze CF-50 4.10

Compressor cooler for refrigeration and deep-freezing with CF special electronics



Gross capacity	approx. 49 litres (41 l for refrigeration/deep-freezing, 8 l for fresh food)
Voltage	12/24 volts DC and 110 – 240 volts AC
Power input	approx. 45 watts
Average running time	15% at +20°C ambient temperature 19% at +32°C ambient temperature both at +5°C interior temperature
Power consumption	Power input x average running time
Temperature range	+10°C to -18°C, free temperature setting via electronic thermostat with digital temperature readout
Insulation	CFC-free PU foam
System	As for CF-35
Material	Cabinet: PP, lid: PE
Colour	Body: pale grey/dark grey; lid: dark grey
Weight	approx. 18 kg
Quality features	Detachable lid (plug-in lid mount, variable left/right), interior light, vertical space for standing 2-litre bottles.  CF special electronics with soft start and turbo cooler (p. 39)
Scope of delivery	As for CF-40
Test marks	CE, TÜV/GS, e-approved to 2006/28/EC (Automotive EMC Directive)



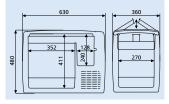
Temperature range +10°C to -18°C



Suitable for solar operation



12/24 volts DC and 100 – 240 volts AC



Product	Ref. No.	
CoolFreeze CF-50	CF-050AC	
Optional extras		
Fridge slide, long	SLD-060	
Fridge slide, wide	SLD-060W	
Universal fixing kit	UFK-C	
Insulating protective cover	IC-CF-50	

Protective cover, fridge slides and fixing kit as accessories (pages 44 – 45)

#### **WAECO CoolFreeze CF-60**

Compressor cooler for refrigeration and deep-freezing with CF special electronics



Gross capacity	approx. 59 litres (51 I for refrigeration/deep-freezing, 8 I for fresh food)
Voltage	12/24 volts DC and 100–240 volts AC
Power input	approx. 45 watts
Average running time	18% at +20°C ambient temperature, 22% at +32°C ambient temperature, both at +5°C interior temperature
Power consumption	Power input x average running time
Temperature range	+10°C to -18°C, free temperature setting via electronic thermostat with digital temperature readout
Insulation	CFC-free polyurethane foam
System	see CF-35
Material	Cabinet: PP; lid: PE
Colour	Body: pale grey/dark grey; lid: dark grey
Weight	approx. 21.6 kg
Quality features	Detachable lid (plug-in lid mount, variable left/right), interior light, vertical space for 2-litre bottles, CF special electronics with soft start and turbo cooler (p. 39)
Scope of delivery	DC and AC connection cables, removable wire basket, detachable carrying handles
Test marks	CE, TÜV/GS, e-approved to 2006/28/EC (Automotive EMC Directive)

630 352 128 270 270

Product	Ref. No.
CoolFreeze CF-60	CF-060AC
<b>Optional extras</b> Fridge slide, long	SLD-060
Fridge slide, wide	SLD-060W
Universal fixing kit	UFK-C
Insulating protective cover	IC-CF-60

CF-50/CF-60: Detachable lid, folds up transversely, variable lid mounts





CF special electronics with soft start and turbo cooler



#### WAECO CoolFreeze CF-80 4.10

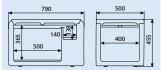
Large-capacity cooler for refrigeration and deep-freezing with CF special electronics



Gross capacity	approx. 80 litres (73 l for refrigeration/deep-freezing, 7 l for fresh food)
Voltage	12/24 volts DC and 100 – 240 volts AC
Power input	approx. 65 watts
Average running time	12% at +20°C ambient temperature 22% at +32°C ambient temperature both at +5°C interior temperature
Power consumption	Power input x average running time
Temperature range	+10°C to -18°C, free temperature setting via electronic thermostat with digital temperature readout
Insulation	CFC-free PU foam
System	Fully hermetic Danfoss BD50F compressor with integrated control electronics, low voltage protection adjustable for leisure and starter battery via electronic system, electronic fuse/automatic reverse pole protection, dynamically ventilated fin condenser, aluminium rollbond evaporator
Material	Cabinet: coated sheet steel, top and base: PP, lid: PE
Colour	Body: pale grey/dark grey, lid: pale grey
Weight	approx. 31 kg
Quality features	Detachable lid (screw-on lid mount, variable left/right), sturdy latches and hinges, interior light, vertical space for 2-litre bottles. CF special electronics with soft start and turbo cooler (p. 39)
Scope of delivery	DC and AC connection cables, removable wire basket, detachable carrying handles
Test marks	CE, TÜV/GS, e-approved to 2006/28/EC (Automotive EMC Directive)

Temperature range +10°C to −18°C
Suitable for solar operation
DE CAC
12/24 volts DC and 100 – 240 volts AC
Jumbo coolers
for personal and
professional use

Fridge slides and protective covers as accessories (pages 44 – 45)



Product	Ref. No.
CoolFreeze CF-80	CF-080AC
<b>Optional extras:</b> Fridge slide, long	SLD-110
Fridge slide, wide	SLD-110W
Insulating protective cover	IC-CF-80

#### **WAECO CoolFreeze CF-110**

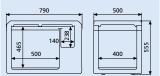
Large-capacity cooler for refrigeration and deep-freezing with CF special electronics



Gross capacity	approx. 106 litres (93 l for refrigeration/deep-freezing, 13 l for fresh food)
Voltage	12/24 volts DC and 100 – 240 volts AC
Power input	approx. 65 watts
Average running time	14% at +20°C ambient temperature 25% at +32°C ambient temperature both at +5°C interior temperature
Power consumption	Power input x average running time
Temperature range	+10°C to –18°C, free temperature setting via electronic thermostat with digital temperature readout
Insulation	CFC-free PU foam
System	As for CF-80
Material	Cabinet: coated sheet steel, top and base: PP, lid: PE
Colour	Body: pale grey/dark grey, lid: pale grey
Weight	approx. 33 kg
Quality features	Detachable lid (screw-on lid mount, variable left/right), sturdy latches and hinges, interior light, vertical space for 2-litre bottles. CF special electronics with soft start and turbo cooler (p. 39)
Scope of delivery	DC and AC connection cables, removable wire basket, detachable carrying handles
Test marks	CE, TÜV/GS, e-approved to 2006/28/EC (Automotive EMC Directive)

CF special electronics with soft start and turbo cooler





Product	Ref. No.
CoolFreeze CF-110	CF-110AC
Optional extras: Fridge slide, long	SLD-110
Fridge slide, wide	SLD-110W
Insulating protective cover	IC-CF-110

# **Truly independent**

Integrated battery-run fridge/freezer

Tried-and-tested on Australia's most beautiful and loneliest beaches – and now available here: the CoolFreeze CF-32UP provides refrigeration and deepfreezing up to –18°C. And that's for up to 18 hours without an external power supply!

Far from civilisation and even from your vehicle, the required power is delivered by the **integrated battery** in the compressor cooler. It is charged from the 12- or 24-volt car battery or the mains before use and simply switched on when necessary. The matching mains adapter comes as a separate accessory.

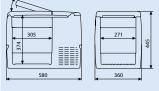


#### **WAECO CoolFreeze CF-32UP**

Compressor cooler/freezer with rechargeable battery



Test marks	CE, TÜV/GS, E-approved according to UN-ECE R10 directive	
Scope of delivery	DC connection cable, wire basket, detachable carrying handles	
Quality features	Intelligent battery monitor to prevent excessive discharging of the vehicle battery, display with digita temperature readout, temperature adjustable with tw buttons in 1°C steps, simultaneous charging and cooling, battery charging state indicated by LED, battery low warning	
Weight	approx. 24 kg	
Colour	Body: pale grey/dark grey; lid: dark grey	
Material	Cabinet: PP; lid: PE	
System	Fully hermetic Danfoss BD35F compressor with integrated control electronics, low-voltage protection electronic fuse/automatic reverse pole protection, dynamically ventilated wire tube condenser, aluminium rollbond evaporator	
Insulation	CFC-free PU foam	
Temperature range	+10°C to -18°C, continuously variable via electronic thermostat with digital temperature displa	
Power consumption	Power input x average running time	
Average running time	18% at +20°C ambient temperature 22% at +32°C ambient temperature both at +5°C interior temperature	
Operation with battery	Up to 18 hours with fully charged battery at +5°C interior and +32°C ambient temperature	
Charging time	12 to 15 hours	
Power input	approx. 45 watts (cooling only) approx. 72 watts (cooling and charging)	
Voltage	12/24 volts DC	
Gross capacity	approx. 31 litres	



	directive	
Product	Ref. No.	
CoolFreeze CF-32UP	9105100001	
Optional extras Mains adapter 110 – 240 V > 24 V Fridge slide, long Fridge slide, wide Universal fixing kit	MPS-50 SLD-060 SLD-060W UFK-C	



4.10

Temperature range +10°C to -18°C



Suitable for solar operation

With integrated battery for up to 18 hours operation without external power

> Fridge slides and fixing kit as accessories (pages 44 – 45)

230-volt connection with low-priced mains adapters (pages 90 – 93)



An extra control panel for the battery: ON/OFF switch, LED display showing the battery charging state

#### Fridge slides, long and wide version

For CoolFreeze CF-32UP / CF-35 / CF-40 / CF-50 / CF-60

For fastening of WAECO CoolFreeze coolers in vehicles and for convenient loading and unloading



Material / Colour	Powder coated metal/grey		
Weight	11.5 kg		
Dimensions (W x H x D) mm	SLD-060 Retracted: 421 x 85.4 x 760 Extended: 421 x 85.4 x 1418  SLD-060W		
	Retracted: 789 x 85.3 x 475 Extended: 789 x 85.3 x 938		
Quality features	50 kg max. load capability, tie-down straps included in the set		

Ref. No.

4.10

4.10

### for CF-32UP/CF-35/40/50/60 SLD-060W Fridge slides, long and wide version

For CoolFreeze CF-80 / CF-110

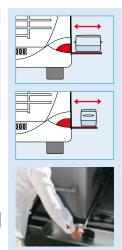
For fastening of WAECO CoolFreeze coolers in vehicles and for convenient loading and unloading

Fridge slide, wide

Fridge slide, long for CF-32UP/CF-35/40/50/60 SLD-060



Material / Salara	Book to control or stall / cons		
Material / Colour	Powder coated metal / grey		
Weight	19.4 kg		
Dimensions (W x H x D) mm	SLD-110 Retracted: 574 x 85.4 x 909 Extended: 574 x 85.4 x 1677  SLD-110W Retracted: 939 x 85.3 x 690 Extended: 939 x 85.3 x 1368		
Quality features	100 kg max load capability, tie-down straps included in the set		



Product	Ref. No.
Fridge slide, long for CF-80/110	SLD-110
Fridge slide, wide for CF-80 / 110	SLD-110W

#### **Universal fixing kit**

For CoolFreeze CDF-25, CF-32UP, CF-35, CF-40, CF-50, CF-60 For fastening of WAECO CoolFreeze coolers in vehicles



Material	Powder coated metal
Colour	Black
Scope of delivery	Two frame sections, adjustable strap with snap lock, set of screws

Product	Ref. No.
Product	Kel. No.
Universal fixing kit	UFK-C

## For a firm and secure hold in the vehicle

4.10





# **Protective covers for CoolFreeze coolers**

## The functional all-round protection for your coolers

Does the zest for outdoor adventure take you over rough terrain at times? Go ahead, the **insulating protective cover** makes your CoolFreeze cooler fit for tough challenges. The cover protects the valuable appliance from moisture, dust and dirt. It also provides effective insulation, improving the unit's cooling capacity by a full 2°C – at the same energy consumption. The robust and functional all-round protection is available for CoolFreeze models CDF-18 / 25 and CF-35 to CF-110.



#### **Insulating protective covers**

For CoolFreeze CDF-18, CDF-25, CF-35, CF-40, CF-50, CF-60, CF-80, CF-110



Material, outside	High-quality silver-grey Oxford nylon, lid and base in robust, rubber coated, black nylon
Material, inside	Aluminium coated polyester
Colour, sides	Silver grey
Colour, lid and base	Black
Quality features	Detachable lid and base, outside pockets to store small items, four fixing rings to secure the box safely in the vehicle

Extra protection and insulation for your cooler

4.10

Product	<b>Weight</b> (kg)	Ref. No.	
Protective cover for CoolFreeze CDF-18	арргох 1.0	IC-CF-18	
Protective cover for CoolFreeze CDF-25	арргох 1.1	IC-CF-25	
Protective cover for CoolFreeze CF-35	арргох 1.3	IC-CF-35	
Protective cover for CoolFreeze CF-40	арргох 1.5	IC-CF-40	
Protective cover for CoolFreeze CF-50	арргох 2.0	IC-CF-50	
Protective cover for CoolFreeze CF-60	approx 2.0	IC-CF-60	
Protective cover for CoolFreeze CF-80	approx 2.2	IC-CF-80	
Protective cover for CoolFreeze CF-110	approx 2.4	IC-CF-110	







... and connection sockets



Practical outside pockets for small items



Top insulation in aluminium coated polyester

## **WAECO** CoolMatic CB



# **Built-in coolers for mobile kitchens**

Cooling comfort in confined spaces

There's no space left on board your motorhome or yacht to accommodate a refrigerator? Take a look at CoolMatic CB, two built-in coolers specifically designed for permanent fitting in confined spaces. Where height and width is limited, they use the depth of the cupboard space instead. In this way, they make optimum use of the available space, while perfectly matching the design of the interior.

A smart solution in confined spaces: the cooling unit can be fitted to the side of the cooler (left/right), or up to

1.5 metres away.

## CoolMatic CB-36 / CB-40

A matching built-in cooler for every demand:

CoolMatic CB-36 and CB-40 with 36 or 40 litres volume for refrigeration and deep-freeze cooling. Both units owe their extraordinary performance to the tried and tested **Danfoss BD35F compressor**. This high-tech compressor ensures minimal power consumption, impeccable operation in inclined positions and superbly quiet running.

Designed for connection to 12/24 volts (automatic switch-over), the appliances are perfectly suited for operation with a solar unit. The energy required for cooling can just as easily come from the mains hook up. All you have to do is connect the low-priced mains adapter.



CB-40

### WAECO CoolMatic CB-36 / CB-40

Built-in coolers for mobile kitchens



	CD-30	CD-40	
Gross capacity	approx. 36 litres	approx. 40 litres	
Voltage	12/24 volts DC		
Average Power consumption	approx. 45 watts		
Average running time	15% at +20°C ambient temperature, 25% at +32°C ambient temperature, both at +5°C interior tempera	17% at +20°C ambient temperature, 27% at +32°C ambient temperature, sture	
Power consumption	Power input x average running time		
Temperature range	From normal refrigeration to **-deep-freezing		
Insulation	40 mm solid polyurethane foam		
System	Fully hermetic Danfoss BD35F compressor with integrated contrelectronics, low-voltage protection, electronic fuse/automatic reverse pole protection, detachable cooling unit (1.5 m supply cable), three-sided, statically ventilated wire tube condenser mounted on a base plate foamed tublar evaporator aluminium rollbond evaporator fitted inside (invisible) (invisible)		
Material	Outside: zinc coated sheet steel, inside: stainless steel, base: shock-resistant plastic		
Colour	Body: grey, decor panel: pale grey		
Weight	18.5 kg	20.0 kg	
Quality features	Separate lid inside with sealing and insulation		
Test marks	CE, e-approved according to 2006/28/EC (Automotive EMC Directive)		

CB-36



4.12

From normal refrigeration to \*\* -deep-freezing



Suitable for solar operation

Cool solutions in confined spaces

Room for 2-litre bottles standing upright



Detachable cooling unit (1.5 m supply cable)

230-volt connection with low-priced mains adapters (pages 90 – 93)

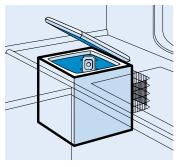
	ı		
СВ	-40		

Product	Ref. No.
CoolMatic CB-36	CB-036
CoolMatic CB-40	CB-040
<b>Optional extras</b> Mains adapter 230 V > 24 V	FPS-100W
	2. 5 . 0 0 1.
Mains adapter 110 – 240 V > 24 V	MPS-35

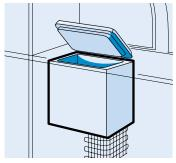
## **Compact and adaptable**

One of them is bound to fit the space: the CoolMatic CB-36 with the cooling unit attached to the side, or the CB-40 with the attachment underneath. Where space is restricted, the cooling units can be detached and installed up to 1.5 m away.

For elegant aesthetics, the lids can be supplied with decors to match the interior design of your onboard kitchen.



Plenty of space lengthwise? Then take the CB-36 with the cooling unit attached to the side.



Space to spare in the depth?
That makes the CB-40 the ideal solution.







# Cool convenience on board

# Refrigerators for your motorhome or caravan

## Two powerful cooling systems, each with a different emphasis:

Are you in the market for a new motorhome refrigerator? Choose from the most comprehensive range currently available.

For a better overview: the Dometic brand is synonymous with noiseless, efficient absorption refrigerators that can also be operated using gas. Compressor technology is found in WAECO brand refrigerators,

which are distinguished by their low energy consumption and are outstandingly suited to solar operation.

We provide both cooling systems in a wide range of different models. A solution which is tailor made for you and your recreational vehicle is bound to be among them!

# Maximum independence

# Refrigeration with gas and electricity

## Absorption refrigerators for greater freedom on the move

Do you always know where your journey will take you? You don't have to when you have a Dometic absorption refrigerator on board. It can easily cope with three different power sources. When you are far away from civilisation gas operation is recommended so as not to run down the vehicle battery. If a mains connection is available – all the better. Another huge advantage to Dometic absorption refrigerators: they are completely silent.









Gas operation

230-volt connection

12-volt connection

# High performance cooling ...

# ... even in the hottest conditions

### Compressor refigerators - supercool in every situation

The legendary performance and reliability of WAECO compressor refrigerators is due to the high-tech Danfoss compressors built into all of its models. They ensure faultless service even when faced with tropical temperatures or inclined positions. All this at minimal energy consumption – WAECO compressor refrigerators are both efficient and quiet. They are ready for connection to 12/24 volts and supplied with a rectifier for mains operation. Alternatively you can tap into the sun's energy as they are ideally suited for solar operation.





12/24-volt connection

## **Dometic**



# **Absorption refrigerators**







Noiseless, durable, ready for use anywhere

## Tailor-made models for recreational vehicles, awnings, holiday homes

A long history of unparalleled success lies behind Dometic's absorption refrigerators. They have been the first choice in original fittings for leading motorhome manufacturers for decades now. For good reason: thanks to a design that avoids the use of moving parts, they are completely silent, highly resistant to wear and tear, and easy to maintain.

Other advantages are ease of use and the freedom they afford camping and caravanning enthusiasts. With a choice of power options – battery, mains current or gas – and the widest possible range of models, anything and everything is possible with a Dometic absorption refrigerator.

# For awnings, hunting cabins, holidays homes

The free-standing absorption refrigerators even work in places without a mains supply. Because alongside electricity, they can also use gas as their energy source. Moreover, they also boast perfect interior features – just like your fridge at home.

#### **Dometic** CombiCool / RGE





# The slim size for old and new campervans

Well proven classics: the smallest RV absorption refrigerators ever built. A perfect fit for the tight kitchenettes of most campervan, old or new. Available in two versions: for gas and 12 volts, or for gas, 12 volts and 230 volts.

#### **Dometic** RM 122 / RM 123

Pages 56 - 57





NEW

RM 122

RM 123

# The fridges of the future

Pages 58 - 69

They are here – the motorhome fridges of tomorrow! The 8-series from Dometic combines contemporary product design with maximum efficiency. **The removable freezer compartment** is the first of its kind in the world and the subject of an exclusive patent. Large décor panels lend the refrigerators a unique furniture character. Available in various design options to suit specific demands. Capacities from 80 to 190 litres, with or without wheel arch cut-out.

## **Dometic** 8-Series





RMD 8555

**RMS 8500** 

CombiCool RF 60

## The classic models

Pages 70 - 75

The compact refrigerators in the legendary 4-series have been installed in millions of caravans and motorhomes around the world! Their optimised exterior dimensions conceal a surprisingly spacious interior. Available in capacities from 40 to 97 litres.

## **Dometic** 4-Series










RM 4401 LM

## **Dometic**



# Fridges for awnings and holiday cottages

The free-standing absorption refrigerators from Dometic give you all the comforts of home. Take a look inside: everything is tidy and in its place thanks to the well thought-out interior.

Storage compartments, adjustable shelves, freezer compartment and multi-purpose boxes included in all larger-size models – just like your fridge at home. Though the absorption fridges have one significant advantage over domestic models – they can be gas operated. This is a major advantage when you are

right off the beaten track and mains power. Another pleasant feature is their silent running. They won't disturb your sleep even if your bed is right next to the fridge. Designed for use in holiday cottages, log cabins, outward bound centres and under awnings.

# Free-standing absorption refrigerators

Page 54

Hassle-free operation on 12 volts, 230 volts and gas. Powerful refrigeration performance up to 30°C below ambient temperature. Compact cabinet for easy transport. Functional interior with adjustable shelves.

### **Dometic** CombiCool









CombiCool RF 60

# Free-standing 2-way absorption refrigerator

Page 55

Generous cooling capacity, large freezer compartments. Operation with 230-volt mains power and gas. Well thought-out interior with home-style features. Cooling performance up to 30°C below ambient temperature; up to -12°C in the freezer compartment.

## **Dometic** RGE







230-volt connection



**Dometic RGE 2000** 

# Powered by a dream team trio: Refrigerator for 230 V, 12 V, gas

Mobile, convenient, versatile: the Dometic CombiCool RF 60 absorption refrigerator is a cool tip for camping and caravan enthusiasts. Its particular strength is its ability to transform three energy sources [12 volts, 230 volts or gas] into amazing cooling power.

So flexible you can easily take it to wherever you need a refrigerator: to the awning, the patio, or to the summerhouse. The CombiCool RF 60 has a spacious 60-litres interior – well equipped like your fridge at home.

Absorption refrigeration works noiselessly. Therefore, the RF 60 won't disturb anyone's sleep, even if it's placed close to a bed. Enjoy your sleep and have a great day starting with a fresh breakfast!

#### Dometic CombiCool RF 60

Absorption refrigerator for 12 volts, 230 volts and gas



Gross capacity	/	approx. 60 litres
Energy supply		230 volts AC 12 volts DC Gas
Input rating	230 volts/12 volts Gas	110 watts 14.8 g/h
Consumption	230 volts 12 volts Gas min./max.	1.9 kWh/24 h 220 Ah/24 h 325/375 g/24 h
Cooling capac	ity	up to 30°C below ambient temperature
Insulation		Full foam insulation in CFC-free polyurethane foam
System		Absorption cooling
Material		Cabinet of coated sheet steel, door in high-quality plastic
Colour		Silver
Weight		26 kg
Quality feature	es	Piezo ignition, thermostat regulation in 230-volt and gas mode, two door shelves, adjustable shelves, flame indicator, door locking with vent option
Test mark		Certified to European Gas Appliance Directive 90/396/EEC



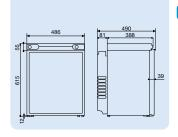
4.27



Gas

Door locking with vent option

**Noiseless operation** 



Product	Ref. No.	
CombiCool RF 60, 50 mbar	9105700002	D, CH, A
CombiCool RF 60, 30 mbar supplied with hose, only permitted for use on a gas socket [coupling]	9105700057	D, CH, A
CombiCool RF 60, 30 mbar	9105700003	DK, FI, N, S
CombiCool RF 60, 28-37 mbar	9105700004	F, I, E, NL
CombiCool RF 60, 28-37 mbar	9105700005	UK
More country-specific models on request.		



## Dual-energy refrigerators - high performance, ease of use

No power socket in sight? Never mind, because the free-standing absorption refrigerator DOMETIC RGE 2000 can use alternative power sources. In locations without mains supply they can chill using gas. And without a sound.

And yet they give their all - and can chill to 30°C below ambient temperature. In the freezer compartment the is just as well equipped: adjustable shelves, door racks temperature sinks to -12°C. At 97 litres, this appliance

provides the dimensions of a household refrigerator. And and bottle fingers in the bottom door rack.

#### Dometic RGE 2000 4.28

Absorption refrigerator for 230 volts and gas



Gross capacity with freezer compartment thereof freezer compartment		97 litres 10.5 litres	
Energy supply		230 volts AC/Gas	
Input rating	230 volts Gas	135 watts 18 g/h	
Consumption	230 volts Gas	2.6 kWh/24 h 270 g/24 h	
Cooling capacity		up to 30°C below ambient temperature, freezer compartment up to -12°C	
Insulation		Full foam insulation in CFC-free polyurethane foam	
System		Absorption cooling	
Material		Cabinet: coated sheet steel, door: coated sheet steel	
Colour		White	
Weight		33.3 kg	
Quality feature	es	Ergonomic door handle, door with magnetic seal, variable door mounts, flexible arrangement of shelves, bottom door rack with bottle fingers to hold larger bottles in place, thermostat control, gas operation with piezo ignition, control panel with protection cover for electric and gas thermostat	
Test mark		Certified to European Gas Appliance Directive 90/396 EEC	





Product	Model
Dometic RGE 2000	RGE 2000



# The slim size for old and new campervans

Two compact classics that have stood the test of time: Dometic RM 122 and RM 123 absorption fridges are very popular with the owners of vintage campervans, such as VW split screen, bay window or VW T25. The predecessor models they are replacing have been installed millions of times over. Reason enough for many RV wholesalers and dealers in the UK to keep the Dometic classics on stock.

Just 380 mm wide, 440 mm deep and 585 mm tall, Dometic RM 122 and RM 123 are the smallest RV absorption refrigerators ever built worldwide. So they will easily fit in the tight kitchenettes of most campervan conversions, old and new.

Equal in size, weight and capacity, the two compact fridges vary in terms of energy supply and comfort features. The RM 122 piezo ignition model runs on 12 volts DC or gas, while the RM 123 copes with 12 volts DC, gas as well as mains power and comes with an electronic reignition device which automatically relights the flame if it blows out.

#### Dometic RM 122 - with Piezo ignition

Absorption refrigerator for 12 volts and gas, single-door model, 380 mm wide

#### Dometic RM 123 - with reigniter ignition

Absorption refrigerator for 12 volts, 230 volts and gas, single-door model, 380 mm wide



Gross capacity		31 litres	
Energy supply		12 volts DC 28 mbar butane + 37 mbar propane	230 volts AC/50 Hz 12 volts DC 28 mbar butane + 37 mbar propane
Input rating	230 volts 12 volts Gas	- 75 watts 8.6 g/h	75 watts 75 watts 8.6 g/h
Consumption	230 volts/12 volts Gas	1.3 kWh/24 h 140 g/24 h	
Cooling capacity		Refrigerator +7°C	

RM 122

Cooling capacity

Cooling capacity

Cooling capacity

Refrigerator +7°C at ambient temperatures up to 32°C [equivalent to climate class N]

Insulation

Pentane-blown foam [CFC-/HFC-free]

Material

Outside cabinet: skin plate
Outside frame: polystyrene
Inside cabinet: vacuum-moulded polystyrene



Weight 15 kg

Quality features

Super-compact outside dimensions, door with magnetic seal and security latch, flexible arrangement of shelves

RM 122: thermostatic control for gas operation,

gas operation with Piezo ignition

RM 123: thermostatic control for 230-volt and
gas operation,
electronic reigniter ignition

RM 123

Approvals

Certified to European Gas Appliance Directive 90/396/EEC, e-approved to 2006/28/EC [Automotive EMC Directive]



4.28

Refrigerator +7°C



RM 123: 12/230 volts



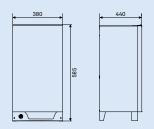
Gas

Slim size – ideal for tight campervan kitchens

RM 122: Gas operation with Piezo ignition

RM 123: Electronic reigniter ignition





Product	Ref. No.
Dometic RM 122	9105201003
Dometic RM 123	9105202494













# The 8-series: the fridges of the future

Easy to use, stylish and ultra-efficient: the Dometic 8-series sets new standards for absorption refrigerators. Innovative designs and colourful accents transform the high-quality appliances into stylish design pieces. On the outside, décor panels help them blend in with the furniture while the inside is illuminated with energy-efficient LED lights that radiate a pleasantly cool blue light. A host of user-friendly features add the finishing touch.

# Product highlights at a glance



#### Removable freezer compartment – patented worldwide innovation

Thanks to an innovative clip system the freezer compartment can be removed quickly and easily to increase refrigerator capacity if required and reduce energy consumption. A world first that is exclusive to the 8-series.



#### 2. Flexible arrangement of shelves

The improvements are clear to see. Easy-to-move shelves that can be positioned as needed. Just like at home ...



#### 3. Innovative door system

Practical and convenient for daily use: the new locking system with fingertip opening. All models with AES system are equipped with an acoustic alarm that warns if the door is accidentally left ajar. 8-series refrigerators can be supplied with door hinges on the left or right as required.



#### 4. New control panel design

Future-orientated design also distinguishes the control panel, which is integrated perfectly into the refrigerator cabinet. For extra comfort and convenience, the refrigerators feature a user-friendly LED display with intuitive menu as well as visual alarm [MES model] or, respectively, visual and acoustic alarms [AES models].



#### Modular freshness system

The vegetable compartment can be partitioned. Moreover, it can be removed and cleaned in the dishwasher, just like the ergonomically designed door shelves with leakage protection.

## Three ignition systems for a variety of demands



The **AES system** [Automatic Energy Selector] automatically selects the best source of energy, thereby guaranteeing efficient cooling performance. Alternatively, you can also set the energy type manually. Thermostatic regulation for all energy types. All AES refrigerator feature a solar input S+ for operation using 12 V solar voltage.



The **MES system** [Manual Energy Selector] is equipped with electronic reigniter ignition. This senses when the flame has gone out and reignites it. Simple, manual selection of the type of energy to be used. Thermostatic regulation for all energy types.



**Battery ignition** ignites the gas at the touch of a button. As soon as the flame goes out, the gas is automatically shut off. Thermostatic regulation with 230 volt and gas operation.

# The product name code for the 8-series


Every fridge in this new series has a "name" that consists of a letter code followed by a four-digit number. These indicate the finish and features of that particular appliance.

The letter code RM stands for a standard model, RMD for a two-door model, RMS means it is a wheel-arch model, and RML denotes a large-capacity fridge.

An initial 8 in the four-digit combination indicates that the refrigerator is part of the 8-series. If that is followed by a 4, it indicates that the fridge is 486 mm wide. A 5 refers to a width of 525 mm. The third digit stands for the depth, a 0 in this position indicates the standard depth of 569 mm, a 5 for 624 mm comfort depth.

The last digit reveals the type of ignition "your" refrigerator uses: 5 stands for AES, 1 for MES and 0 for battery-powered ignition.















# Overview of replacement models for the 7-series

You already own a 7-series refrigerator and would like to replace it with the corresponding model from the 8-series? Here you can decide which models best suits your needs.

Old mode	el 486 mm
RM 7270	Battery ignition, wheel-arch model
RM 7271	MES, wheel-arch model
RM 7360	Battery ignition
RM 7361	MES

Old mode	el 525 mm
RM 7290	Battery ignition, wheel-arch model
RM 7291	MES, wheel-arch model
RM 7295	AES, wheel-arch model
RM 7400	Battery ignition
RM 7401	MES
RM 7405	AES
RM 7551	MES
RM 7555	AES
RM 7651	MES
RM 7655	AES
RM 7851	MES
RM 7855	AES

New mod	del 486 mm
RMS 8400	Battery ignition, wheel-arch model
RMS 8401	MES, wheel-arch model
RM 8400	Battery ignition
RM 8401	MES

New mod	del 5	25 mm
RMS 8500	Battery ignition, wheel-arch mo	del
RMS 8501	MES, wheel-arch model	
RMS 8505	AES, wheel-arch model	
RM 8500	Battery ignition	
RM 8501	MES	
RM 8505	AES	
RM 8551	MES	
RM 8555	AES	
RMD 8501	MES	
RMD 8505	AES	
RMD 8551	MES	
RMD 8555	AES	

4.28

Dometic RM 8400 - with battery-powered ignition

Dometic RM 8401 - with Manual Energy Selector [MES]

8-series absorption refrigerator for 12 volts, 230 volts and gas Single-door models, 486 mm wide



Gross capacity		without freezer compartment with freezer compartment incl. freezer compartment	95 litres 90 litres 8 litres
Energy supply	ergy supply  230 volts AC/50 Hz 12 volts DC Liquefied petroleum gas 30 mbar/category		r/category I <sub>3 B/P</sub>
Input rating	230 volts 12 volts Gas	125 watts 120 watts 18.3 g/h	
Consumption	230 volts/12 volts Gas	2.0 to 2.2 kWh/24 h 250 to 270 g/24 h	
Cooling capacit	у	Refrigerator +7°C, freezer compartment up to -12°C at ambient temperatures up to 32°C [equivalent to climate class SN]	
Insulation		Pentane-blown foam [CFC-/HFC-free]	
System	Absorption cooling		
Material	terial Cabinet, door and panel: plastic		
Colour		Cabinet: black-grey, door: silver-	grey
Dimensions [W x H x D]		486 x 821 x 569 mm	
Weight		with freezer compartment 27.5 kg	
Quality features		Patented removable freezer compartment, fingertip door opening, interior light, door with magnetic seal, replaceable door seals, door locking with vent option, user-friendly control panel, flexible arrangement of shelves, ergonomic door shelves with leakage protection	
		RM 8400: Gas operation with ba ignition, thermostatic control for and gas operation	
		RM 8401: Manual Energy Select with electronic gas ignition, therr control for all operating modes	
Test marks		Certified to European Gas Appliance Directive 90/396/EEC, e-approved to 2006/28/EC [Automotive EMC Directive]	



Refrigerator +7°C freezer compartment up to -12°C



12/230 volts



Gas

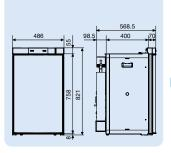
Replaceable door seals

RM 8400: Gas operation with battery-powered ignition

RM 8401: Manual Energy Selector [MES] with electronic gas ignition



Patented, easy-to-remove freezer compartment



Product	Model
Dometic RM 8400, door hinge left	RM 8400, door hinge left
Dometic RM 8400, door hinge right	RM 8400, door hinge right
Dometic RM 8401, door hinge left	RM 8401, door hinge left
Dometic RM 8401, door hinge right	RM 8401, door hinge right

**Dometic RMS 8400** – with battery-powered ignition

Dometic RMS 8401 - with Manual Energy Selector [MES]

8-series absorption refrigerators for 12 volts, 230 volts and gas Single-door models, 486 mm wide, **wheel-arch cut-out** 



Gross capacity		without freezer compartment with freezer compartment incl. freezer compartment	85 litres 80 litres 8 litres
Energy supply 230 volts AC/50 Hz 12 volts DC Liquefied petroleum gas 30 mbar/catego		ar/category I <sub>3 B/P</sub>	
Input rating	230 volts 12 volts Gas	125 watts 120 watts 18.3 g/h	
Consumption	230 volts/12 volts Gas	2.0 to 2.2 kWh/24 h 250 to 270 g/24 h	
Cooling capacit	ty	Refrigerator +7°C, freezer compartment up to -12°C at ambient temperatures up to 32°C [equivalent to climate class SN]	
Insulation Pentane-blown foam [CFC-/HFC-free]		C-free]	
System		Absorption cooling	
Material		Cabinet, door and panel: plastic	
Colour Cabinet: black-grey		Cabinet: black-grey, door: silver	-grey
Dimensions [W x H x D]		486 x 821 x 569 mm	
Weight		with freezer compartment 25.0 kg	
Quality features	S	Patented removable freezer compartment, fingertip door opening, interior light, door with magnetic seal, replaceable door seals, door locking with vent option, user-friendly control panel, flexible arrangement of shelves, ergonom door shelves with leakage protection	
	RMS 8400: Gas operation with battery-povignition, thermostatic control for 230-volt and gas operation		
		RMS 8401: Manual Energy Sele with electronic gas ignition, ther control for all operating modes	
Test marks		Certified to European Gas Appliance Directive 90/396/EEC, e-approved to 2006/28/EC [Automotive EMC Directive]	



4.28

Refrigerator +7°C freezer compartment up to -12°C



12/230 volts



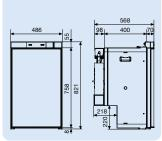
Replaceable door seals

RMS 8400: Gas operation with battery-powered ignition

RMS 8401: Manual Energy Selector [MES] with electronic gas ignition



Patented, easy-to-remove freezer compartment



Product	Model
Dometic RMS 8400, door hinge left	RMS 8400, door hinge left
Dometic RMS 8400, door hinge right	RMS 8400, door hinge right
Dometic RMS 8401, door hinge left	RMS 8401, door hinge left
Dometic RMS 8401, door hinge right	RMS 8401, door hinge right

Dometic RMS 8500 - with battery-powered ignition

Dometic RMS 8501 - with Manual Energy Selector [MES]

Dometic RMS 8505 - with Automatic Energy Selector [AES]

8-series absorption refrigerators for 12 volts, 230 volts and gas  $\,$ 

Single-door models, 525 mm wide, wheel-arch cut-out



RMS 8500

Gross capacity		without freezer compartment 96 litres with freezer compartment 90 litres incl. freezer compartment 9 litres	
Energy supply		230 volts AC/50 Hz 12 volts DC Liquefied petroleum gas 30 mbar/category I <sub>3 B/P</sub>	
Input rating	230 volts 12 volts Gas	125 watts 120 watts 18.3 g/h	
Consumption	230 volts/12 volts Gas	2.0 to 2.2 kWh/24 h 250 to 270 g/24 h	
Cooling capacit	у	Refrigerator +7°C, freezer compartment up to -12°C at ambient temperatures up to 32°C [equivalent to climate class SN]	
Insulation		Pentane-blown foam [CFC-/HFC-free]	
System		Absorption cooling	
Material		Cabinet, door and panel: plastic	
Colour		Cabinet: black-grey, door: silver-grey	
<b>Dimensions [W x H x D]</b> 525 x 821 x 569 mm		525 x 821 x 569 mm	
Weight		with freezer compartment 25.5 kg	
Quality features		Patented removable freezer compartment, fingertip door opening, interior light, door with magnetic seal, replaceable door seals, door locking with vent option, user-friendly control panel, flexible arrangement of shelves, ergonomic door shelves with leakage protection	
		RMS 8500: Gas operation with battery-powered igniter, thermostatic control for 230-volts- and gas operation	
		RMS 8501: Manual Energy Select with electronic gas ignition, therm control for all operating modes	
		RMS 8505: Automatic Energy Se with electronic gas ignition, thern control for all operating modes	
Test marks		Certified to European Gas Appliance Directive 90/396/EEC, e-approved to 2006/28/EC [Automotive EMC Directive]	



4.28

Refrigerator +7°C freezer compartment up to -12°C



12/230 volts



Gas

Replaceable door seals

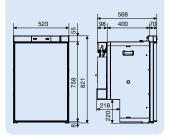
RMS 8500: Gas operation with battery-powered ignition

RMS 8501: Manual Energy Selector [MES] with electronic gas ignition

RMS 8505: Automatic Energy Selector [AES] with electronic gas ignition



Patented, easy-to-remove freezer compartment



#### oduct Mod

Dometic RMS 8500, door hinge left Dometic RMS 8500, door hinge right Dometic RMS 8501, door hinge left Dometic RMS 8501, door hinge right Dometic RMS 8505, door hinge left

Dometic RMS 8505, door hinge right

RMS 8500, door hinge left RMS 8500, door hinge right RMS 8501, door hinge left RMS 8501, door hinge right RMS 8505, door hinge left RMS 8505, door hinge right Dometic RM 8500 - with battery-powered ignition

**Dometic RM 8501** – with Manual Energy Selector [MES]

Dometic RM 8505 - with Automatic Energy Selector [AES]

8-series absorption refrigerators for 12 volts, 230 volts and gas

Single-door models, 525 mm wide



RM 8501

Gross capacity		without freezer compartment with freezer compartment incl. freezer compartment	106 litres 100 litres 9 litres
Energy supply		230 volts AC/50 Hz 12 volts DC Liquefied petroleum gas 30 mbar/category I <sub>3B/P</sub>	
Input rating	230 volts 12 volts Gas	135 watts 130 watts 18.3 g/h	
Consumption	230 volts/12 volts Gas	2.0 to 2.2 kWh/24 h 250 to 270 g/24 h	
Cooling capacit	ty	Refrigerator +7°C, freezer compartment up to -12°C at ambient temperatures up to 32°C [equivalent to climate class SN]	
Insulation		Pentane-blown foam [CFC-/HFC-free]	
System		Absorption cooling	
Material		Cabinet, door and panel: plastic	
Colour		Cabinet: black-grey, door: silver-grey	
Dimensions [W	x H x D]	525 x 821 x 569 mm	
Weight		with freezer compartment	27.8 kg
Quality features	5	Patented removable freezer compartment, fingertip door opening, interior light, door with magnetic seal, replaceable door seals, door locking with vent option, user-friendly control panel, flexible arrangement of shelves, ergonomic door shelves with leakage protection	
		RM 8500: Gas operation with b igniter, thermostatic control for and gas operation	2 1
		RM 8501: Manual Energy Selection of the selectronic gas ignition, thermost operating modes	
		RM 8505: Automatic Energy Se electronic gas ignition, thermos operating modes	
Test marks		Certified to European Gas Appl 90/396/EEC, e-approved to 200 [Automotive EMC Directive]	



4.28

Refrigerator +7°C freezer compartment up to -12°C



12/230 volts



Gas

Replaceable door seals

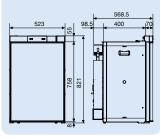
RM 8500: Gas operation with battery-powered ignition

RM 8501: **Manual Energy Selector** [MES] with electronic gas ignition

RM 8505: **Automatic Energy** Selector [AES] with electronic gas ignition



Patented, easy-to-remove freezer compartment



Product	Model
Dometic RM 8500, door hinge left	RM 8500, door hinge left
Dometic RM 8500, door hinge right	RM 8500, door hinge right
Dometic RM 8501, door hinge left	RM 8501, door hinge left
Dometic RM 8501, door hinge right	RM 8501, door hinge right
Dometic RM 8505, door hinge left	RM 8505, door hinge left
Dometic RM 8505, door hinge right	RM 8505, door hinge right

4.28

Refrigerator +7°C freezer compartment up to -12°C

12/230 volts

Replaceable door seals

RM 8551: Manual Energy Selector [MES] with electronic gas ignition

RM 8555: Automatic Energy Selector [AES] with electronic gas ignition

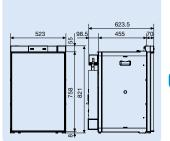
**Dometic RM 8551** – with Manual Energy Selector [MES]

Dometic RM 8555 - with Automatic Energy Selector [AES]

8-series absorption refrigerators for 12 volts, 230 volts and gas Single-door models, 525 mm wide



Gross capacity		without freezer compartment with freezer compartment incl. freezer compartment	122 litres 115 litres 12 litres
Energy supply		230 volts AC/50 Hz 12 volts DC Liquefied petroleum gas 30 mbar/category I <sub>3 B/P</sub>	
Input rating	230 volts 12 volts Gas	135 watts 130 watts 18.3 g/h	
Consumption	230 volts/12 volts Gas	2.1 to 2.3 kWh/24 h 250 to 270 g/24 h	
Cooling capaci	ty	Refrigerator +7°C, freezer compartment up to -12°C at ambient temperatures up to 32°C [equivalent to climate class SN]	
Insulation		Pentane-blown foam [CFC-/HFC-free]	
System		Absorption cooling	
Material		Cabinet, door and panel: plastic	
Colour		Cabinet: black-grey, door: silver-grey	
Dimensions [W x H x D]		525 x 821 x 624 mm	
Weight		with freezer compartment 29.0 kg	
Quality features	S	Patented removable freezer confingertip door opening, interior I magnetic seal, replaceable door locking with vent option, user-frpanel, flexible arrangement of s door shelves with leakage prote control for all operating modes	ight, door with seals, door iendly control helves, ergonomic
		RM 8551: Manual Energy Selec with electronic gas ignition	tor [MES]
		RM 8555: Automatic Energy Se with electronic gas ignition	lector [AES]
Test marks		Certified to European Gas Appli 90/396/EEC, e-approved to 200 [Automotive EMC Directive]	



Product	Model
Dometic RM 8551, door hinge left	RM 8551, door hinge left
Dometic RM 8551, door hinge right	RM 8551, door hinge right
Dometic RM 8555, door hinge left	RM 8555, door hinge left
Dometic RM 8555, door hinge right	RM 8555, door hinge right



Patented, easy-to-remove freezer compartment

Dometic RML 8551 - with Manual Energy Selector [MES] Dometic RML 8555 - with Automatic Energy Selector [AES] XXL cooling

4.28

8-series absorption refrigerators for 12 volts, 230 volts and gas Single-door model, 525 mm wide



RML 8555

Gross capacity		without freezer compartment with freezer compartment incl. freezer compartment	189 litres 179 litres 33 litres
Energy supply	Energy supply 230 volts AC/50 Hz 12 volts DC Liquefied petroleum gas 30 mbar/category		ar/category I <sub>3 B/P</sub>
Input rating	230 volts 12 volts Gas	190 watts 170 watts 22.5 g/h	
Consumption	230 volts/12 volts Gas	3.0 to 3.2 kWh/24 h 360 to 380 g/24 h	
Cooling capacity  Refrigerator +7°C, freezer compartment up to -12°C at ambient temperatures up to 32°C [equivalent to climate class SN]		up to 32°C	
Insulation		Pentane-blown foam [CFC-/HFC-free]	
System		Absorption cooling	
Material		Cabinet: coated sheet steel Door and panel: plastic	
Colour		Cabinet: black-grey, door: silver	-grey
Dimensions [W x H x D]		525 x 1245 x 626 mm	
Weight		with freezer compartment 44.5 kg	
Quality features	3	Patented removable freezer compartment, fingertip door opening, interior light, door with magnetic seal, replaceable door seals, door locking with vent option, user-friendly control panel, flexible arrangement of shelves, ergonomic door shelves with leakage protection, thermostati control for all operating modes	
		RML 8551: Manual Energy Sele with electronic gas ignition	ctor [MES]
		RML 8555: Automatic Energy S with electronic gas ignition	elector [AES]
Test marks		Certified to European Gas Appliance Directive 90/396/EEC, e-approved to 2006/28/EC [Automotive EMC Directive]	



freezer compartment up to -12°C





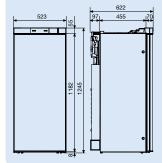
Replaceable door seals

RML 8551: Manual Energy Selector [MES] with electronic gas ignition

RML 8555: **Automatic Energy** Selector [AES] with electronic gas ignition



Patented, easy-to-remove freezer compartment



Dometic RML 8551, door hinge left Dometic RML 8551, door hinge right Dometic RML 8555, door hinge left Dometic RML 8555, door hinge right

RML 8551, door hinge left RML 8551, door hinge right RML 8555, door hinge left RML 8555, door hinge right



Removable, spacious freezer compartment



XXL-size refrigerator compartment





Integrated control panel with indicator lamp visible on the outside



Open the door using the tips of your fingers, LED display





New design, enhanced technology and materials mean more space and less weight at the same output compared to two-door refrigerators of the same size from the 7-series.

# New in the 8-series: Large-volume two-door model

The same dimensions and the same performance as the successfully tried-and-tested Dometic 7-series, but with 9% more volume and weighing up to 4 kg less. By repositioning the control panel in a recess, the volume could be increased. An indicator lamp remains visible on the outside to warn you in an emergency. Technical improvements and the use of extra-lightweight materials have allowed a considerable reduction in weight.

Behind separate doors for the cooler and freezer compartments, the RMD models in the 8-series provide just as much room for keeping produce fresh as a refrigerator at home. The interior features are absolutely perfect. The spacious freezer compartments feature frame heating, which can be switched on at the touch of a button and prevent the doors from freezing to the housing.

RMD 8551/5 190 litres

35 litres

38.5 kg

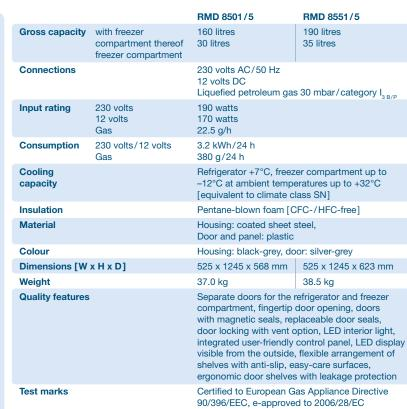
#### Dometic RMD 8501 / RMD 8551 - with Manual Energy Selector [MES] Dometic RMD 8505 / RMD 8555 - with Automatic Energy Selector [AES]

8-series absorption refrigerators for 12 volts, 230 volts and gas

Two-door model, 525 mm wide



	1
RMD 8555	
Décor panel with frame	





4.28

Refrigerator +7°C freezer compartment up to -12°C



12/230 volts



Separate doors for freezer compartment and refrigerator

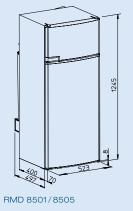
Freezer compartments with switch-operated frame heater

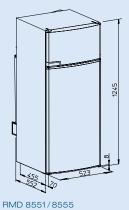
More volume thanks to the integrated operating panel

Replaceable door seals

RMD 8501/8551: **Manual Energy Selector** [MES] with electronic gas ignition

RMD 8505/8555: **Automatic Energy** Selector [AES] with electronic gas ignition





Product
Dometic RMD 8501, left-hinged door
Dometic RMD 8501, right-hinged door
Dometic RMD 8551, left-hinged door
Dometic RMD 8551, right-hinged door
Dometic RMD 8505, left-hinged door
Dometic RMD 8505, right-hinged door
Dometic RMD 8555, left-hinged door
Dometic RMD 8555, right-hinged door

Model
RMD 8501, left-hinged door
RMD 8501, right-hinged door
RMD 8551, left-hinged door
RMD 8551, right-hinged door
RMD 8505, left-hinged door
RMD 8505, right-hinged door
RMD 8555, left-hinged door
RMD 8555, right-hinged door

[Automotive EMC Directive]



# The 4-series: compact classics

Their reputation is legendary. The tried and tested refrigerators of the 4-series have won innumerable fans among owners of small motor-homes and caravans. They offer astounding value for money and are designed to suit the limited space available in compact leisure vehicles yet are themselves astonishingly roomy.

Food storage capacity ranges from 40 litres up to as much as 97 litres and is easily divided into temperature zones – vegetables at the bottom, meat and dairy products at the top. Nearly all models in the 4-series are equipped with a freezer compartment [except RM 4181 M] and are available with an easy-to-use electronic reignition [except RM 4230 L, RM 4210 and RM 4400 L].

- Designed for smaller recreational vehicles
- Low weight, optimised interior and exterior dimensions
- Secure door locking with vent option
- Adjustable shelves, additional shelves inside the door
- Available with Piezo or reigniter ignition

# Product highlights at a glance



#### User-friendly control panel

ON/OFF switch and turning knob for all functions - the control panel combines functionality with aesthetics.



#### Adjustable shelves

The refrigerator room can be divided as desired – thanks to the adjustable shelf system. The shelves are easy to clean and feature a retaining bar at the front edge to hold the fridge content in place when the vehicle is in inclined position.



#### Secure door locking with vent option

The fridge models RM 4211 LM, RM 4281 LM and RM 4401 LM feature a locking system that keeps the door firmly shut tight in every situation. In vent position it provides sufficient ventilation when the refrigerator is not in use.

# The product name code for the 4-series

Every fridge in this series has a "name" that consists of the letter code RM followed by a four-digit number and one or two additional letters. These indicate the finish and features of that particular appliance.

An initial 4 in the four-digit combination indicates that the refrigerator is part of the 4-series.

If that is followed by a 1 it indicates that the fridge is 401 mm wide. If the second digit is a 2 then the fridge is 486 mm wide while a 4 indicates a width of 525 mm.

The last digit refers to the type of ignition. A 0 indicates Piezo ignition while a 1 stands for reigniter ignition.

If the four-digit combination is followed by the letter L then the fridge has an interior light. An M indicates a double lock top and bottom. The combination LM indicates that both features are "on board".

### **RM 4281 LM**

Series: 4 | Width: 486 mm | Ignition system: reigniter

Double locking top and bottom

Interior light

#### Dometic RM 4181 M - with reigniter ignition

4-series absorption refrigerator for 12 volts, 230 volts and gas Single-door model, 401 mm wide



Gross capacity		40 litres
Energy supply		230 volts AC/50 Hz 12 volts DC Liquefied petroleum gas 30 mbar/category I <sub>3 B/P</sub>
Input rating	230 volts 12 volts Gas	105 watts 100 watts 14.7 g/h
Consumption	230 volts/12 volts Gas	2.2 kWh/24 h 240 g/24 h
Cooling capaci	ty	+7°C at ambient temperatures up to 32°C [equivalent to climate class SN]
Insulation		Pentane-blown foam [CFC-/HFC-free]
System		Absorption cooling
Material		Cabinet: coated sheet steel Door: plastic, panel: coated aluminium
Colour		Cabinet: grey, door: grey
Dimensions [W	' x H x D]	401 x 617 x 451 mm
Weight		18.0 kg
Quality features	5	Door with magnetic seal, variable door hinge, double door locking top and bottom with vent option, user-friendly control panel, adjustable shelf, thermostatic control for 230-volt operation, electronic reigniter ignition, 3-stage manual gas control
Test marks		Certified to European Gas Appliance Directive 90/396/EEC, e-approved to 2006/28/EC [Automotive EMC Directive]



4.28

Refrigerator +7°C



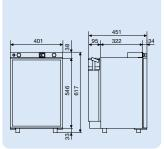
12/230 volts



Gas

Electronic reigniter ignition

Extremely compact absorption refrigerator



Product	Model	
Dometic RM 4181 M	RM 4181 M	

## Dometic RM 4210 - with Piezo ignition

Dometic RM 4211 LM - with reigniter ignition

4-series absorption refrigerators for 12 volts, 230 volts and gas

Single-door models, 486 mm wide



Gross capacity		with freezer compartment 60 litres incl. freezer compartment 5 litres
Energy supply		230 volts AC/50 Hz 12 volts DC Liquefied petroleum gas 30 mbar/category I <sub>3 B/P</sub>
Input rating	230 volts 12 volts Gas	125 watts 120 watts 18.3 g/h
Consumption	230 volts/12 volts Gas	2.3 kWh/24 h 310 g/24 h
Cooling capacit	ty	Refrigerator +7°C, freezer compartment up to -12°C at ambient temperatures up to 32°C [equivalent to climate class SN]
Insulation		Pentane-blown foam [CFC-/HFC-free]
System		Absorption cooling
Material		Cabinet: coated sheet steel Door: plastic, panel: coated aluminium
Colour		Cabinet: grey, door: grey
Dimensions [W	x H x D]	486 x 618 x 474 mm
Weight		20.7 kg
Quality features	S	Door with magnetic seal, variable door hinge, user-friendly control panel, flexible arrangement of shelves, thermostatic control for 230-volt operation, 3-stage manual gas control
		<b>RM 4210</b> : Gas operation with Piezo ignition, door locking with vent option
		RM 4211 LM: electronic reigniter ignition, interior light, double door locking top and bottom with vent option
Test marks		Certified to European Gas Appliance Directive 90/396/EEC, e-approved to 2006/28/EC [Automotive EMC Directive]



4.28

Refrigerator +7°C freezer compartment up to -12°C



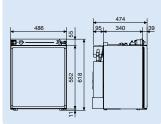
12/230 volts



Gas

RM 4210: Gas operation with Piezo ignition

RM 4211 LM: Electronic reigniter ignition



Product	Model
Dometic RM 4210	RM 4210
Dometic RM 4211 LM	RM 4211 LM

#### Dometic RM 4230 L - with Piezo ignition

4-series absorption refrigerator for 12 volts, 230 volts and gas Single-door model, 486 mm wide, **wheel arch cut-out** 



Gross capacity with freezer compartment 70 litres incl. freezer compartment 5 litres  Energy supply 230 volts AC/50 Hz	
12 volts DC Liquefied petroleum gas 30 mbar/catego	γ Ι <sub>3Β/Ρ</sub>
Input rating         230 volts         125 watts           12 volts         120 watts           Gas         18.3 g/h	
Consumption         230 volts/12 volts         2.4 kWh/24 h           Gas         310 g/24 h	
Cooling capacity  Refrigerator +7°C, freezer compartment up -12°C at ambient temperatures up to 32°C [equivalent to climate class SN]	
Insulation Pentane-blown foam [CFC-/HFC-free]	
System Absorption cooling	
Material Cabinet: coated sheet steel Door: plastic, panel: coated aluminium	
Colour Cabinet: grey, door: grey	
<b>Dimensions [W x H x D]</b> 486 x 821 x 474 mm	
Weight 22.2 kg	
Quality features  Interior light, door with magnetic seal, var door hinge, door locking with vent option, arrangement of shelves, thermostatic con 230-volt operation, gas operation with Pie ignition, 3-stage manual gas control	flexible trol for
Test marks  Certified to European Gas Appliance Direction 90/396/EEC, e-approved to 2006/28/EC [Automotive EMC Directive]	ctive

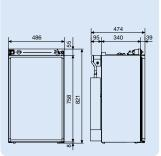
Product	Model
Dometic RM 4230 I	RM 4230 I

#### Dometic RM 4281 LM - with reigniter ignition

4-series absorption refrigerator for 12 volts, 230 volts and gas Single-door model, 486 mm wide, straight door



758



Gross capacity		with freezer compartment 80 litres incl. freezer compartment 5 litres
Energy supply		230 volts AC/50 Hz 12 volts DC Liquefied petroleum gas 30 mbar/category I <sub>3 B/P</sub>
Input rating	230 volts 12 volts Gas	125 watts 120 watts 18.3 g/h
Consumption	230 volts/12 volts Gas	2.5 kWh/24 h 270 g/24 h
Cooling capacit	ty	Refrigerator +7°C, freezer compartment up to -12°C at ambient temperatures up to 32°C [equivalent to climate class SN]
Dimensions [W	x H x D]	486 x 821 x 474 mm
Weight		23.0 kg
Quality features	5	Interior light, door with magnetic seal, variable door hinge, double door locking top and bottom with vent option, flexible arrangement of shelves, thermostatic control for 230-volt and gas peration, electronic reigniter ignition
Further technic	al data	As for Dometic RM 4230 L

Product	Model
Dometic RM 4281 LM	RM 4281 LM



4.28

Refrigerator +7°C freezer compartment up to -12°C

12/230 volts

Gas operation with Piezo ignition



Refrigerator +7°C freezer compartment up to -12°C



12/230 volts



Gas

Electronic reigniter ignition

# Dometic RM 4400 L - with Piezo ignition

Dometic RM 4401 LM - with reigniter ignition

4-series absorption refrigerators for 12 volts, 230 volts and gas

Single-door models, 525 mm wide



Gross capacity		with freezer compartment 97 litres including freezer compartment 10.5 litres
Energy supply		230 volts AC/50 Hz 12 volts DC Liquefied petroleum gas 30 mbar/category I <sub>3 B/P</sub>
Input rating	230 volts 12 volts Gas	125 watts 120 watts 18.3 g/h
Consumption	230 volts/12 volts Gas	2.6 kWh/24 h 270 g/24 h
Cooling capaci	ty	Refrigerator +7°C, freezer compartment up to -12°C at ambient temperatures up to 32°C [equivalent to climate class SN]
Insulation		Pentane-blown foam [CFC-/HFC-free]
System		Absorption cooling
Material		Cabinet: coated sheet steel Door: plastic, panel: coated aluminium
Colour		Cabinet: grey, door: grey
Dimensions [W	x H x D]	525 x 805,5 x 537 mm
Weight		RM 4400 L: 29.0 kg, RM 4401 LM: 29.0 kg
Quality features	S	Interior light, door with magnetic seal, variable door hinge, flexible arrangement of shelves, thermostatic control for 230-volt and gas operation
		RM 4400 L: gas operation with Piezo ignition, door locking with vent option
		<b>RM 4401 LM</b> : electronic reigniter ignition, double door locking top and bottom with vent option
Test marks		Certified to European Gas Appliance Directive 90/396/EEC, e-approved to 2006/28/EC [Automotive EMC Directive]



4.28

Refrigerator +7°C freezer compartment up to -12°C



12/230 volts

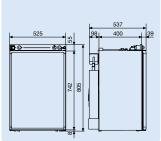


Gas

RM 4400 L: gas operation with Piezo ignition

RM 4401 LM: electronic reigniter ignition

Full-width freezer compartment

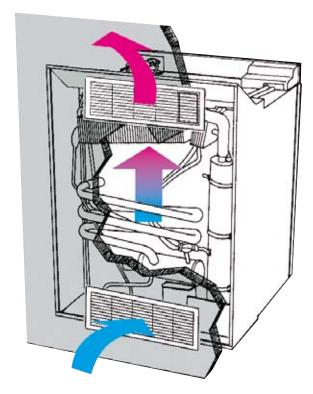


Product	Model	
Dometic RM 4400 L	RM 4400 L	
Dometic RM 4401 LM	RM 4401 LM	

## Perfect ventilation for perfect performance

Sufficient ventilation prevents heat build-up behind the refrigerator and contributes decisively to functioning at its maximum cooling capacity.

Further advantages of the specially-developed ventilation systems: it facilitates service and maintenance, e.g. for cleaning the burner, easy access **without** having to remove the refrigerator. The ventilation grills are attached on the outside of the vehicle. The lower grill guides cool air to the rear of the refrigerator, the upper grill allows heated air to escape. Both ventilation grills feature a comfortable sliding lid and a bracket for the condensation hose.




# Optional extras for ventilation for the 8- / 4-series







Ventilation grill for two-door models: The ventilator grill LS 300 can be used as an upper and lower ventilation grill. Attached to the outside of the vehicle.



**Roof ventilation**: When your vehicle's awning is on the same side as the refrigerator we recommend you use the R 500 roof ventilation. It is installed in combination with the ventilation grills LS 200 or LS 300, depending on the type of refrigerator.



**Ventilation set**: It speeds up the airflow, cools the condenser and so provides perfect air intake and outlet for the absorption refrigerator. Extremely easy to install. Particularly recommended for high outside temperatures or intense sunlight.

Dometic ventilation is thermostat-controlled and runs on 12 volts. The only product of its type which fulfils the e1 regulations.



Winter set for LS 300 for two-door models: The polyurethane foam ventilation grill gives this refrigerator particularly high insulation values. Even at ambient temperatures as low as -30°C the winter set ensures maximum performance from the absorption unit when running on gas or electricity. At temperatures above 5°C we recommend using a standard cover.

## Comfort and replacement accessories for the 8-/4-series



No cracked eggs! Up to six eggs can be stored in the **egg shelf** with no risk of breakage! Simply place it on the grid or in the door rack. Suitable for all refrigerators in the 4-, 7- and 8-series.



A breath of fresh air! The Dometic **active carbon filter** eliminates smells in all refrigerators, coolers and other closed receptacles such as wardrobes or storage compartments. It is effective for up to one year, can be easily replaced and disposed of in an ecologically sound manner with the household rubbish.



Instantaneous ignition: The **battery ignition** can be retrofitted for all Piezo ignition refrigerators with plastic dashboard holders which were manufactured after the 1st July, 1998. Simply press and hold the button until the gas has ignited. Easy installation, fast battery change.

# Optional extras for ventilation for the 8- / 4-series

Ventilation grill / winter set / roof ventilation / ventilation set



Ventilation grill with frame and winter cover         LS 100, top, white       9105900012         LS 100, top, beige       9105900011         LS 200, bottom, white       9105900014         LS 200, bottom, beige       9105900013         LS 300, white       9105900015         Roof ventilation     R 500, white       9105900020	
LS 100, top, beige 9105900011 LS 200, bottom, white 9105900014 LS 200, bottom, beige 9105900013 LS 300, white 9105900015  Roof ventilation R 500, white 9105900020	
LS 200, bottom, white 9105900014 LS 200, bottom, beige 9105900013 LS 300, white 9105900015  Roof ventilation R 500, white 9105900020	
LS 200, bottom, beige 9105900013 LS 300, white 9105900015  Roof ventilation R 500, white 9105900020	
LS 300, white 9105900015  Roof ventilation R 500, white 9105900020	
Roof ventilation R 500, white 9105900020	
R 500, white 9105900020	
R 500, white 9105900020	
·	
and the second s	
Ventilator	
Ventilation set 9105900007	
Winter covers	
WA 120/130 [set] 9105900018 top/bottom, for LS100/LS200, white	
WA 120/130 [set] 9105900019	
top/bottom, for LS100/LS200, beige	
EWS 300 9105900017	
for LS 300, white	

Components for perfect ventilation

4.28

## Convenience and replacement accessories for the 8- / 4-series

Egg shelf / active carbon filter / battery ignition



Product	Ref. No.	
Egg shelf	9105900009	
Active carbon filter	9105900008	
Battery ignition	9105900010	

4.28





# **Compressor refrigerators**

Unbeatable performance

# Home-like cooling comfort

Equipped with Danfoss high-tech compressors, the well-proven refrigerators of the WAECO CoolMatic series provide outstandingly intensive, long-lasting refrigeration for mobile applications. Their operation is perfectly reliable even in tilted positions and high ambient temperatures. They work economically, extremely quietly, and on solar energy, too.

The various models of the CoolMatic series satisfy all requirements a camper fridge has to meet. There's a matching appliance for every size of vehicle and for every room situation. The interior features compare extremely well with your domestic fridge too ...

in every detail

# Premium refrigerators

Pages 80 - 84

Tropical-rated compressor refrigerators with luxury equipment: separate \*\*\* freezer compartment, double door lock, Cool Blue interior light and a lot more. Excellent, functional design in stainless steel look.



# Compact entry-level model

Page 85

39-litre capacity and cool CR looks: the CRP-40 built-in refrigerator is ideal for smaller recreational vehicles and for confined spaces.

# **WAECO** CoolMatic CRP



Camper fridges with absorption dimensions

CoolMatic CRP-40

Pages 86 - 89

The same dimensions as commonly used absorption refrigerators – but considerably more useful capacity and cooling performance. MDC refrigerators need no gas supply, and no ventilation either. Ideal for operation with a solar unit.



# **WAECO** CoolMatic CR



# First class, please!

# Premium refrigerators in stainless look

Elegant matt silver, award-winning design, features galore, perfect finish, well-proven compressor technology: the exclusive WAECO CoolMatic CR refrigerators satisfy the most discriminating demands.

Take for example their excellent cooling performance: the compressor appliances are tropical-rated equivalent to DIN EN ISO 7371. The separately insulated \*\*\* freezer compartment keeps a constant -18°C even at an ambient

temperature of +43°C, while the rest of the refrigerator maintains the desired +5°C to +7°C.

Features include a bottle holder, functional trays, vegetable bins – the same equipment as your fridge at home. The double door-locking device (top and bottom) provides safety in every position, even on a tilt. The door can be hung on either side and provides a dual "close-or-vent" function.



# Premium design with Cool Blue light inside

You prefer to travel in style? The perfect finish and high-grade interior of CoolMatic CR refrigerators is very impressive. First-class materials, sparkling surfaces and the aesthetic Cool Blue interior light are all part of the elegant CoolMatic CR design. A feast for the eye.



# **Recessed door grips**

Comfort to get hold of: the recessed door grips allow for gentle and easy opening of CoolMatic doors. Slightly lifting the grip is enough to unlock the door. You can feel the difference: there is no protruding handle to catch yourself on. Slim grips blend harmoniously with the elegant design of the refrigerator doors.





# **Functional cooling space**

The interior design of CoolMatic CR refrigerators is both intelligent and functional. A large bottle holder and a lidded container on the inside door, a vegetable bin and a storage tray provide ample space for fresh food. The CR-110 and the CR-140 feature an additional storage tray, two drawers and one or, respectively, two open door trays.



# Separately insulated \*\*\* freezer compartment – tropical-rated

Cool cocktails with ice-cubes? Any time! All CoolMatic CR refrigerators feature a separately insulated \*\*\* freezer compartment. The thickly foamed evaporator and the extra-strong insulation ensure that a constant  $-18^{\circ}$ C is maintained in the freezer compartment and the desired  $+5^{\circ}$ C to  $+7^{\circ}$ C in the rest of the refrigerator – even when ambient temperatures reach tropical ratings ( $+43^{\circ}$ C).





# Patented lock: close or vent

The doors of CoolMatic CR refrigerators feature a patented locking mechanism. In cooling mode, the door is fastened top and bottom for double safety. Thus CoolMatic refrigerators will be firmly shut tight – even if the fridge contents push against the door from inside. The "vent" position keeps the door slightly open and provides ventilation when the fridge is not in use.





# Installation with standard or flush-mount frame

To install a CoolMatic CR refrigerator in your galley choose the standard or flush-mount installation frame from WAECO's range of accessories. Both options will keep your refrigerator securely in place. Using the flush-mount frame makes for a particularly elegant solution, as the refrigerator door is fitted flush with the other units rather than protruding.

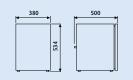
#### WAECO CoolMatic CR-50 4.24

Premium built-in refrigerator in stainless steel finish for motorhomes, caravans, yachts and boats





CR-50
Built-in dimensions (W x H x D)
380 x 534 x 447 mm (without door)
With standard frame:
384 x 536 x 447 mm
With flush-mount frame:
406 x 536 x 495 mm



Gross capacity       approx. 48 litres including 5-litre freezer compartment         Voltage       12/24 volts DC         Average power consumption       approx. 40 watts         Current consumption       1.4 Ah/h at +25°C ambient temperature 1.7 Ah/h at +32°C ambient temperature 2.7 ambient temperature 3.7 ambient temperature 4.7 ambient		
Average power consumption  Current consumption  1.4 Ah / h at +25°C ambient temperature 1.7 Ah / h at +32°C ambient temperature both at +5°C interior temperature and -18°C in the freezer compartment  CFC-free polyurethane foam  System  Fully hermetic Danfoss BD35F compressor with integrated control electronics, low-voltage protection, electronic fuse / automatic reverse pole protection, dynamically ventilated wire tube condenser, mechanical, continuously variable thermostat  Material  Stainless steel fittings, plastic interior, plastic door frame, body with coated metal frame body with coated metal frame (brushed stainless steel appearance)  Weight  19 kg  Quality features  Interior light, door with magnetic seal, variable door mounts and locks right / left, door with double lock (top / bottom) and dual function (locking / ventilation), separately insulated *** freezer compartment, additional, foamed rear-wall evaporator in the interior, easy-to-change decor panel  Test marks  CE, TÜV/GS, e-approved to 2004/104/EC	Gross capacity	approx. 48 litres including 5-litre freezer compartment
Current consumption  1.4 Ah / h at +25°C ambient temperature 1.7 Ah / h at +32°C ambient temperature both at +5°C interior temperature and -18°C in the freezer compartment  CFC-free polyurethane foam  System  Fully hermetic Danfoss BD35F compressor with integrated control electronics, low-voltage protection, electronic fuse / automatic reverse pole protection, dynamically ventilated wire tube condenser, mechanical, continuously variable thermostat  Material  Stainless steel fittings, plastic interior, plastic door frame, body with coated metal frame body with coated metal frame (brushed stainless steel appearance)  Weight  19 kg  Quality features  Interior light, door with magnetic seal, variable door mounts and locks right / left, door with double lock (top / bottom) and dual function (locking / ventilation), separately insulated *** freezer compartment, additional, foamed rear-wall evaporator in the interior, easy-to-change decor panel  Test marks  CE, TÜV/GS, e-approved to 2004/104/EC	Voltage	12/24 volts DC
1.7 Ah/h at +32°C ambient temperature both at +5°C interior temperature and -18°C in the freezer compartment  Insulation  CFC-free polyurethane foam  System  Fully hermetic Danfoss BD35F compressor with integrated control electronics, low-voltage protection, electronic fuse / automatic reverse pole protection, dynamically ventilated wire tube condenser, mechanical, continuously variable thermostat  Material  Stainless steel fittings, plastic interior, plastic door frame, body with coated metal frame  Colour  Body: black, door frame: silver, door panel: matt-silver (brushed stainless steel appearance)  Weight  19 kg  Quality features  Interior light, door with magnetic seal, variable door mounts and locks right / left, door with double lock (top / bottom) and dual function (locking / ventilation), separately insulated *** freezer compartment, additional, foamed rear-wall evaporator in the interior, easy-to-change decor panel  Test marks  CE, TÜV/GS, e-approved to 2004/104/EC	Average power consumption	approx. 40 watts
Fully hermetic Danfoss BD35F compressor with integrated control electronics, low-voltage protection, electronic fuse / automatic reverse pole protection, dynamically ventilated wire tube condenser, mechanical, continuously variable thermostat  Material Stainless steel fittings, plastic interior, plastic door frame, body with coated metal frame  Colour Body: black, door frame: silver, door panel: matt-silver (brushed stainless steel appearance)  Weight 19 kg  Quality features Interior light, door with magnetic seal, variable door mounts and locks right / left, door with double lock (top / bottom) and dual function (locking / ventilation), separately insulated *** freezer compartment, additional, foamed rear-wall evaporator in the interior, easy-to-change decor panel  Test marks CE, TÜV/GS, e-approved to 2004/104/EC	Current consumption	1.7 Ah/h at +32°C ambient temperature both at +5°C interior temperature
control electronics, low-voltage protection, electronic fuse / automatic reverse pole protection, dynamically ventilated wire tube condenser, mechanical, continuously variable thermostat  Material Stainless steel fittings, plastic interior, plastic door frame, body with coated metal frame  Colour Body: black, door frame: silver, door panel: matt-silver (brushed stainless steel appearance)  Weight 19 kg  Quality features Interior light, door with magnetic seal, variable door mounts and locks right / left, door with double lock (top / bottom) and dual function (locking / ventilation), separately insulated *** freezer compartment, additional, foamed rear-wall evaporator in the interior, easy-to-change decor panel  Test marks CE, TÜV/GS, e-approved to 2004/104/EC	Insulation	CFC-free polyurethane foam
body with coated metal frame  Colour  Body: black, door frame: silver, door panel: matt-silver (brushed stainless steel appearance)  Weight  19 kg  Quality features  Interior light, door with magnetic seal, variable door mounts and locks right / left, door with double lock (top / bottom) and dual function (locking / ventilation), separately insulated *** freezer compartment, additional, foamed rear-wall evaporator in the interior, easy-to-change decor panel  Test marks  CE, TÜV/GS, e-approved to 2004/104/EC	System	control electronics, low-voltage protection, electronic fuse / automatic reverse pole protection, dynamically ventilated wire
(brushed stainless steel appearance)  Weight 19 kg  Quality features Interior light, door with magnetic seal, variable door mounts and locks right / left, door with double lock (top / bottom) and dual function (locking / ventilation), separately insulated *** freezer compartment, additional, foamed rear-wall evaporator in the interior, easy-to-change decor panel  Test marks CE, TÜV/GS, e-approved to 2004/104/EC	Material	
Quality features  Interior light, door with magnetic seal, variable door mounts and locks right/left, door with double lock (top/bottom) and dual function (locking/ventilation), separately insulated *** freezer compartment, additional, foamed rear-wall evaporator in the interior, easy-to-change decor panel  Test marks  CE, TÜV/GS, e-approved to 2004/104/EC	Colour	
locks right / left, door with double lock (top / bottom) and dual function (locking / ventilation), separately insulated *** freezer compartment, additional, foamed rear-wall evaporator in the interior, easy-to-change decor panel  Test marks  CE, TÜV/GS, e-approved to 2004/104/EC	Weight	19 kg
	Quality features	locks right / left, door with double lock (top / bottom) and dual function (locking / ventilation), separately insulated *** freezer compartment, additional, foamed rear-wall evaporator in the
	Test marks	

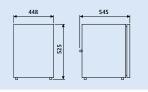
Product	Ref. No.
CoolMatic CR-50	CR-0050E
Standard installation frame for CR-50	EST-0050E
Flush-mount installation frame for CR-50	EFM-0050E
Additional optional extra	
Mains adapter 110-240 V > 24 V	MPS-35

#### **WAECO CoolMatic CR-65**

Premium built-in refrigerator in stainless steel finish for motorhomes, caravans, yachts and boats



CR-65
Built-in dimensions (W x H x D)
448 x 525 x 492 mm (without door)
With standard frame:
452 x 527 x 492 mm
With flush-mount frame:
474 x 527 x 540 mm



Gross capacity	approx. 64 litres including 7.2-litre freezer compartment
Voltage	12 / 24 volts DC
Average power consumption	approx. 45 watts
Current consumption	1.6 Ah/h at +25°C ambient temperature 1.9 Ah/h at +32°C ambient temperature both at +5°C interior temperature and -18°C in the freezer compartment
Insulation	CFC-free polyurethane foam
System	As for CR-50
Material	Stainless steel fittings, plastic interior, plastic door frame, body with coated metal frame
Colour	Body: black, door frame: silver, door panel: matt-silver (brushed stainless steel appearance)
Weight	20 kg
Quality features	As for CR-50
Test marks	CE, TÜV/GS, e-approved to 2004/104/EC (Automotive EMC Directive)

Product	Ref. No.
CoolMatic CR-65	CR-0065E
Standard installation frame for CR-65	EST-0065E
Flush-mount installation frame for CR-65	EFM-0065E
Additional optional extra	
Mains adapter 110-240 V > 24 V	MPS-35



Normal cooling and \*\*\*
freezer compartment



Suitable for solar operation



Tropical-rated (equivalent to DIN EN ISO 7371)

Condensation drainage via hose connection or collection tank

Separately insulated \*\*\*
freezer compartment

4 installation points for fastening from inside

Easy-to-change decor panel

Right-hinged door as standard

Standard or flush-mount installation frame available as accessory

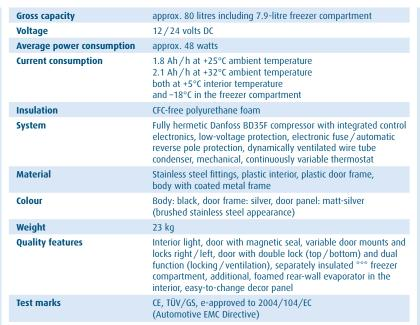
230-volt connection with low-priced mains adapters (p. 90 – 93)

#### WAECO CoolMatic CR-80 4.24

Premium built-in refrigerator in stainless steel finish for motorhomes, caravans, yachts and boats



CR-80
Built-in dimensions (W x H x D)
475 x 640 x 475 mm (without door)
With standard frame:
479 x 642 x 475 mm
With flush-mount frame:
501 x 642 x 523 mm





Normal cooling and \*\*\*
freezer compartment



Suitable for solar operation



Tropical-rated (equivalent to DIN EN ISO 7371)

Condensation drainage via hose connection or collection tank

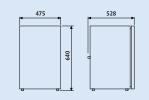
Separately insulated \*\*\*
freezer compartment

4 installation points for fastening from inside

Easy-to-change decor panel

Right-hinged door as standard

Standard or flush-mount installation frame available as accessory



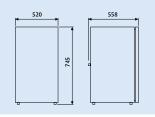
Product	Ref. No.
CoolMatic CR-80	CR-0080E
Standard installation frame for CR-80	EST-0080E
Flush-mount installation frame for CR-80	EFM-0080E
Additional optional extra	
Mains adapter 110-240 V > 24 V	MPS-35

## **WAECO CoolMatic CR-110**

Premium built-in refrigerator in stainless steel finish for motorhomes, caravans, yachts and boats



CR-110
Built-in dimensions (W x H x D)
520 x 745 x 505 mm (without doors)
With standard frame:
524 x 747 x 505 mm
With flush-mount frame:
546 x 747 x 553 mm



Gross capacity	approx. 108 litres including 10.2-litre freezer compartment
Voltage	12 / 24 volts DC
Average power consumption	approx. 50 watts
Current consumption	2.2 Ah/h at +25°C ambient temperature 2.5 Ah/h at +32°C ambient temperature both at +5°C interior temperature and -18°C in the freezer compartment
Insulation	CFC-free polyurethane foam
System	As for CR-80
Material	Stainless steel fittings, plastic interior, plastic door frame, body with coated metal frame
Colour	Body: black, door frame: silver, door panel: matt-silver (brushed stainless steel appearance)
Weight	28 kg
Quality features	As for CR-80
Test marks	CE, TÜV/GS, e-approved to 2004/104/EC (Automotive EMC Directive)

Product	Ref. No.
CoolMatic CR-110	CR-0110E
Standard installation frame for CR-110	EST-0110E
Flush-mount installation frame for CR-110	EFM-0110E
Additional optional extra Mains adapter 110–240 V > 24 V	MPS-35

230-volt connection with low-priced mains adapters (p. 90 – 93)

# **WAECO** CoolMatic CR / CRP



# **CoolMatic CR-140**

> 136-litre capacity including 11.5-litre \*\*\* freezer compartment, separately insulated

> Enhanced equipment: bottle holder, two spacious drawers, diverse storage trays

- > Ideal temperature regulation, optimal temperature distribution due to additional evaporator integrated in the interior
- > Tropical-rated equivalent to DIN EN ISO 7371
- > Double door lock (top / bottom), door lock with dual function (locking / ventilation)

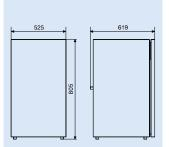
**WAECO CoolMatic CR-140** 4.24

Premium built-in refrigerator in stainless steel finish for motorhomes, caravans, yachts and boats



**Built-in dimensions** (W x H x D) 525 x 805 x 619 mm (without door) With standard frame: 529 x 807 x 569 mm With flush-mount frame: 551 x 807 x 619 mm

Gross capacity	approx. 136 litres including 11.5-litre freezer compartment
Voltage	12 / 24 volts DC and 100 – 240 volts AC
Average power consumption	approx. 65 watts
Current consumption	2.3 Ah/h at +25°C ambient temperature 2.6 Ah/h at +32°C ambient temperature both at +5°C interior temperature and -18°C in the freezer compartment
Insulation	CFC-free polyurethane foam
System	Fully hermetic Danfoss BD50F compressor with integrated control electronics, low-voltage protection, electronic fuse/automatic reverse pole protection, dynamically ventilated wire tube condenser, mechanical, continuously variable thermostat
Material	Stainless steel fittings, plastic interior, plastic door frame, body with coated metal frame
Colour	Body: black, door frame: silver, door panel: matt-silver (brushed stainless steel appearance)
Weight	32 kg
Quality features	Interior light, door with magnetic seal, variable door mounts and locks right/left, door with double lock (top/bottom) and dual function (locking/ventilation), separately insulated *** freezer compartment, additional, foamed rear-wall evaporator in the interior, easy-to-change decor panel
Test marks	CE, TÜV/GS, e-approved to 2004/104/EC (Automotive EMC Directive)



Product	Ref. No.
CoolMatic CR-140	9105600002
Standard installation frame for CR-140	9105900001
Flush-mount installation frame for CR-140	9105900003



12/24 volts DC and

100-240 volts AC as standard

> Normal cooling and \*\*\* freezer compartment



Suitable for solar operation



**Tropical-rated** (equivalent to **DIN EN ISO 7371)** 



12 / 24 volts DC and 100-240 volts AC

Condensation drainage via hose connection or collection tank

Separately insulated \* freezer compartment

> Right-hinged door as standard

Standard or flush-mount installation frame available as accessory





# Small and smart at a good price

# Compact refrigerator, elegant looks

With its matt-silver door panel the WAECO CoolMatic CRP-40 adds an elegant touch to the interior of smaller recreational vehicles. Inside, it is amazingly spacious: 39 litres cooling capacity including a generously dimensioned

freezer compartment. Well-proven Danfoss compressor technology makes for excellent cooling results, tailormade installation frames for a flawless finish.

WAECO CoolMatic CRP-40 4.24

Premium built-in refrigerator in stainless steel finish for motorhomes, caravans, yachts and boats



Gross capacity	approx. 39 litres including 5.3-litre freezer compartment
Voltage	12/24 volts DC
Average power input	approx. 40 watts
Average running time	23% at +20°C ambient temperature, 35% at +32°C ambient temperature, both at +5°C interior temperature
Current consumption	Power input x average running time
Insulation	CFC-free polyurethane foam
System	Fully hermetic Danfoss BD35F compressor with integrated control electronics, low-voltage protection, electronic fuse / automatic reverse pole protection, aluminium rollbond evaporator, mechanical, continuously variable thermostat, statically ventilated wire tube condenser
Material	Stainless steel fittings, plastic interior, body of coated sheet steel
Colour	Body: black, door frame: silver, door panel: matt-silver (brushed stainless steel appearance)
Weight	18 kg
Quality features	Door with magnetic seal, variable door mounts and locks right / left, door with double lock (top / bottom) and dual function (locking / ventilation), easy-to-change decor panel.  Where space is limited, the cooling unit can be fitted up to 1.5 m away from the refrigerator.
Test marks	CE, E-approved to 2006/28/EC (Automotive EMC Directive)

Ref. No.
9105600001
EST-0050E
EFM-0050E
MPS-35



# **WAECO** CoolMatic MDC



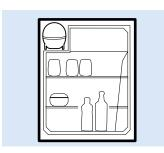
# Compressor refrigerators in absorption dimensions

Tailor-made for your motorhome or caravan

CoolMatic MDC compressor refrigerators fit into your recreational vehicle as if they had been made to measure. This is because they have the same outer dimensions as commonly used absorption refrigerators but offer a considerably larger useful capacity. So they can easily replace them.

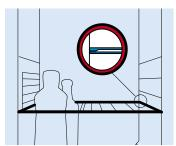
Here are some more reasons to convert: CoolMatic MDC refrigerators provide excellent cooling performance at extreme ambient temperatures and in inclined position. They work quietly and economically. Due to their outstanding energy efficiency, CoolMatic MDC refrigerators are ideally suited for operation with a solar unit.

# Optimum utilisation of space



#### Interior

Space is in short supply on board a motorhome or caravan. Therefore, it's important to make the most of what's available. The interior design of the **CoolMatic MDC refrigerators** is a good example of how this can be done. Its optimum utilisation of space in height, width and depth, the **spacious freezer compartments**, the vertical space for **1.5-litre bottles** as well as the absence of unnecessary decorative elements illustrate the **well thought-out design**.




#### **Details**

All **interior shelves are adjustable in height** and have a **retaining bar** at the front edge. A **special fixing device** makes sure that they stay firmly in place in all situations. **Fold-up sections in the shelves** provide additional room for large bottles or bulky items.

# Compressor refrigerators









Spacious, separate freezer compartments for frozen food

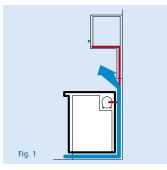


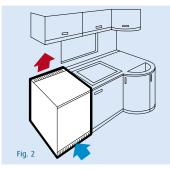
Convenience day and night: interior light as standard



Left or right opening – either is possible with the variable door mounts

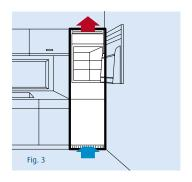
# **Ventilation**

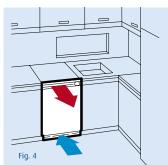




A big advantage with the CoolMatic MDC series: there is no need to install a gas supply, and no need to drill holes in the body of your motorhome or caravan! An air intake/outlet is unnecessary either, provided you ensure adequate ventilation elsewhere.

When installing your MDC refrigerator, you should always leave a small gap between it and the wall **(Fig. 1)**. In the example given in **Fig. 2**, air intake is ensured by the gap between the fridge bottom and the floor. Air outlet is via





the shutter at the top rear of the refrigerator. Of course, you can also install your refrigerator at eye level. In that case, there should be enough space for air intake between the floor and the wall. Air outlet is via the shutter at the refrigerator front **(Fig. 3)**.

Another example of how to provide optimum ventilation is shown in **Fig. 4**: air intake and outlet is through two shutters, at the top and bottom of the refrigerator front.

#### WAECO CoolMatic MDC-50

Compressor refrigerator in absorption dimensions



Gross capacity	approx. 43 litres including approx. 4-litre freezer compartment
Voltage	12/24 volts DC
Average power input	approx. 45 watts
Average running time	25% at +20°C ambient temperature, 40% at +32°C ambient temperature, both at +5°C interior temperature
Insulation	35 mm solid polyurethane foam
System	Fully hermetic Danfoss BD35F compressor with integrated control electronics, low-voltage protection, electronic fuse / automatic reverse pole protection, statically ventilated wire tube condenser, aluminium rollbond evaporator, mechanical, continuously variable thermostat
Material	Body in plastic, middle section in coated sheet steel, inside door lining and interior: polystyrene
Colour	Door frame / body: grey, door panel: pale grey
Weight	15 kg
Quality features	Interior light, door with magnetic seal, variable door hinges and locks (right / left), door with double lock (top / bottom) and dual function (locking / ventilation)
Scope of delivery	Height-adjustable, coated folding grille with retaining bar and fixtures
Test marks	CE, TÜV/GS, e-approved to 2006/28/EC (Automotive EMC Directive)

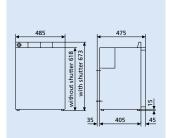
Product	Ref. No.	
CoolMatic MDC-50	MDC-050	
Optional extras		
Ventilation panel	8000G-003	
Mains adapter 230 V > 24 V	EPS-100W	
Mains adapter 110-240 V > 24 V	MPS-35	

#### **WAECO CoolMatic MDC-65**

Compressor refrigerator in absorption dimensions



Gross capacity	approx. 64 litres including approx. 10-litre freezer compartment
Voltage	12/24 volts DC
Average power consumption	approx. 45 watts
Average running time	30% at +20°C ambient temperature, 45% at +32°C ambient temperature, both at +5°C interior temperature
Insulation	35 mm solid polyurethane foam
System	Fully hermetic Danfoss BD35F compressor with integrated control electronics, low-voltage protection, electronic fuse / automatic reverse pole protection, statically ventilated wire tube condenser, aluminium rollbond evaporator, mechanical, continuously variable thermostat
Material	Body in plastic, middle section in coated sheet steel, inside door lining and interior: polystyrene
Colour	frame / body: grey, door panel: pale grey
Weight	20 kg
Quality features	Interior light, door with magnetic seal, variable door hinges and locks (right/left), door with double lock (top/bottom) and dual function (locking/ventilation)
Scope of delivery	Height-adjustable, coated folding grille with retaining bar and fixtures
Test marks	CE, TÜV/GS, e-approved to 2006/28/EC (Automotive EMC Directive)



Product	Ref. No.
CoolMatic MDC-65	MDC-065
Optional extras	
Ventilation panel	8000G-002
Mains adapter 230 V > 24 V	EPS-100W
Mains adapter 110-240 V > 24 V	MPS-35



4.11

Normal cooling +10°C to +2°C and \*\*\* freezer compartment 0°C to -18°C



Suitable for solar operation

Ventilation panel available as accessory

Large freezer compartment in the MDC-65

Right-hinged door as standard

230-volt connection with low-priced mains adapters (p. 90 – 93)

#### WAECO CoolMatic MDC-90 4.11

Compressor refrigerator in absorption dimensions



Gross capacity	approx. 90 litres including approx. 10-litre freezer compartment
Voltage	12 / 24 volts DC
Average power consumption	approx. 45 watts
Average running time	35% at +20°C ambient temperature, 50% at +32°C ambient temperature, both at +5°C interior temperature
Insulation	35 mm solid polyurethane foam
System	Fully hermetic Danfoss BD35F compressor with integrated control electronics, low-voltage protection, electronic fuse / automatic reverse pole protection, statically ventilated wire tube condenser, aluminium rollbond evaporator, mechanical, continuously variable thermostat
Material	Body in plastic, middle section in coated sheet steel, inside door lining and interior: polystyrene
Colour	Door frame / body: grey, door panel: pale grey
Weight	28 kg
Quality features	Interior light, door with magnetic seal, variable door hinges and locks (right/left), door with double lock (top/bottom) and dual function (locking/ventilation)
Scope of delivery	Two height-adjustable, coated folding grilles with retaining bar and fixtures, ventilation panel
Test marks	CE, TÜV/GS, e-approved to 2006/28/EC (Automotive EMC Directive)



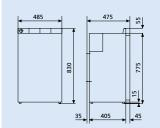
Normal cooling +10°C to +2°C and \*\*\* freezer compartment 0°C to -18°C



Suitable for solar operation

Ventilation panel included Large freezer

Right-hinged door as standard



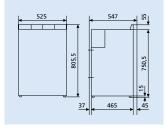
Product	Ref. No.
CoolMatic MDC-90	MDC-090
Optional extras	
Mains adapter 230 V > 24 V	EPS-100W
Mains adapter 110−240 V > 24 V	MPS-35

#### **WAECO CoolMatic MDC-110**

Compressor refrigerator in absorption dimensions



Gross capacity	approx. 110 litres including approx. 13-litre freezer compartment
Voltage	12/24 volts DC
Average power consumption	approx. 45 watts
Average running time	40% at +20°C ambient temperature, 55% at +32°C ambient temperature, both at +5°C interior temperature
Insulation	35 mm solid polyurethane foam
System	Fully hermetic Danfoss BD35F compressor with integrated control electronics, low-voltage protection, electronic fuse / automatic reverse pole protection, statically ventilated wire tube condenser, aluminium rollbond evaporator, mechanical, continuously variable thermostat
Material	Body in plastic, middle section in coated sheet steel, inside door lining and interior: polystyrene
Colour	Door frame / body: grey, door panel: pale grey
Weight	30.5 kg
Quality features	Interior light, door with magnetic seal, variable door hinges and locks (right/left), door with double lock (top/bottom) and dual function (locking/ventilation)
Scope of delivery	Two height-adjustable, coated folding grilles with retaining bar and fixtures, ventilation panel
Test marks	CE, TÜV/GS, e-approved to 2006/28/EC (Automotive EMC Directive)



Product	Ref. No.
CoolMatic MDC-110	MDC-110
<b>Optional extras</b> Mains adapter 230 V > 24 V	EPS-100W
Mains adapter 110-240 V > 24 V	MPS-35

230-volt connection with low-priced mains adapters (p. 90 – 93)









# Electronic accessories for coolers and refrigerators

Handy helpers on board

Limitations on using your mobile fridge? Don't accept them, but overcome them – with the right kind of product from the WAECO CoolPower range. WAECO CoolPower stands for electronic accessories which decisively expand the application possibilities of mobile refrigeration – regardless of whether you've got a thermoelectric or compressor-powered cooling appliance.

The CoolPower voltage monitor keeps the cooler going without exhausting the vehicle battery. You'd like to run your 12-volt thermoelectric cooler from the 24-volt

battery of your utility vehicle? Go ahead – it's no problem with a CoolPower voltage converter. You want a mains connection for your portable compressor cooler, if possible worldwide? Even if that connection is not provided as standard, you can enjoy fresh snacks and cool drinks in your holiday home or hotel room thanks to the CoolPower mains adapter.

The CoolPower range offers a solution to any refrigeration problem and to any on-board situation – a solution to depend on!



# Mobile cooling with 230 volts!

Mains hook-up for your thermoelectric 12-volt cooler. With the CoolPower EPS 817 mains adapter, you can run your cooler from a mains supply in a hotel room, at a campsite or at home.

#### **WAECO** thermoelectric coolers

WAECO CoolPower EPS 817, mains adapter 230 volts > 12 volts

Page 92



For operating WAECO compressor appliances at 230 volts, the CoolPower EPS 100 is the product to use. It provides an automatic mains priority circuit for 12/24 volt vehicle batteries, is suitable for mobile use and for permanent installation in the vehicle.

#### WAECO compressor coolers:

WAECO CoolPower EPS 100, mains adapter 230 volts > 24 volts

Page 93



# Mains power worldwide!

Boundless energy: WAECO CoolPower multi-voltage mains adapters operate in an input voltage range from 110 to 240 volts AC. Therefore, you and your WAECO cooling appliance will cope with the mains supplies of nearly all continents (Europe, America, Asia).

WAECO compressor cooling appliances with Danfoss BD35F compressor:

WAECO CoolPower MPS 35 mains adapter 110-240 volts > 24 volts

Page 93

WAECO compressor cooling appliances and all models with BD50F compressor:

WAECO CoolPower MPS 50 mains adapter 110 – 240 volts > 24 volts

Page 93



# Always the perfect battery voltage!

WAECO CoolPower voltage monitors make sure you won't have any problems, even if you forgot to disconnect your cooler when you parked the car. When the battery voltage drops, the unit automatically switches the cooler off – and back on again when the voltage returns to normal.

#### **WAECO** thermoelectric coolers:

WAECO CoolPower M 50U voltage monitor 12 volts

Page 92

#### **WAECO** compressor coolers:

Good for you - these units come with an integrated voltage monitor as standard!



# How you turn 24 volts into 12 volts!

You've got a 12-volt cooler, but your motorhome, your truck or your boat has a 24-volt connection? Don't worry. Take the cooler anyway, but don't forget the voltage converter. That way you can be sure your 12-volt unit is supplied with the right type of voltage.

#### WAECO thermoelectric coolers:

WAECO CoolPower 804K, voltage converter 24 volts > 12 volts

Page 92

#### **WAECO** compressor coolers:

12/24-volt connection available as standard; no need for a converter!

#### WAECO CoolPower M50U 3.17

Voltage monitor for 12-volt applications

Always the perfect battery voltage: voltage monitor integrated in the supply cable,

for universal 12-volt applications with cigarette lighter socket as output.

Enables automatic cut-off at low battery voltage and cut-in at normal voltage. Status indicated by LEDs.



Cut-off voltage	11.6 volts DC
Cut-in voltage	12.8 volts DC
Current	5 A max
Quality features	Status read-out by LEDs, ready for connection with cigarette lighter plug
Test marks	e-approved to 2006/28/EC (Automotive EMC Directive)

Protects the vehicle battery from excessive discharging

Designed for universal use

12-volt coolers in 24-volt vehicles

Product	Ref. No.
Voltage monitor 12 V 5 A	M-50U-12

# WAECO CoolPower 804 K 3.17

Voltage converter 24 volts > 12 volts

For operation of thermoelectric coolers and other insulated electric consumers that are connected to the battery for longer times.



Input voltage	20-30 volts DC
Output voltage	12.5 volts DC ±10%
Energy efficiency	max. 90%
Short-time load	6 A/70 watts
Continuous load	4 A / 48 watts
No-load current input max.	60 mA
Dimensions (W x H x D)	53 x 45 x 120 mm
Weight	0.25 kg
Quality features	Energy-saving switch mode design with connection socket
Test marks	e-approved to 2006/28/EC (Automotive EMC Directive)

Product	Ref. No.
Voltage converter 24 V > 12 V	804K-2412

# WAECO CoolPower EPS 817 3.17

Mains adapter for connecting thermoelectric 12-volt cooling appliances to the 230-volt mains supply. Ideal for use at home, in a hotel, on a campsite, in a weekend cottage etc.



Input voltage	230 volts AC / 50 Hz
Output voltage	13 volts DC
Continuous load	6 A
Dimensions (W x H x D)	115 x 65 x 170 mm
Weight	0.6 kg
Test marks	GS, CE

Product Ref. No.
Mains adapter 230 V > 12 V EPS-817U

Problem-free mains operation for thermoelectric 12-volt cooling appliances

#### WAECO CoolPower EPS 100 3.17

Mains adapter for hassle-free connection of 12-/24-volt cooling appliances to the 230-volt mains. Suitable for all WAECO compressor cooling appliances – except for those with Danfoss BD50F compressor.



Input voltage	230 volts AC
Output voltage	25 volts DC
Automatic priority	100 watts
Battery voltage	12/24 volts DC
Output current	4 A
Dimensions (W x H x D)	115 x 65 x 170 mm
Weight	approx. 0.7 kg
Quality features	Switch mode, automatic priority for mains operation
Test mark	CE

Mains power for all WAECO compressor appliances – except those with Danfoss BD50F compressor

Ideal for permanent installation

Automatic priority circuit for mains operation

Product	Ref. No.
Mains adapter 230 V → 24 V	EPS-100W

#### **WAECO CoolPower MPS 35**

Mains adapter for hassle-free connection of 12-/24-volt cooling appliances to 110-240-volt mains systems. Suitable for all WAECO cooling appliances with Danfoss BD35F compressor.



Input voltage	110-240 volts AC
Output voltage	25 volts DC
Output power	110 watts
Battery voltage	12/24 volts DC
Output current	3 A
Dimensions (W x H x D)	115 x 55 x 160 mm
Weight	approx. 0.7 kg
Quality features	Switch mode, automatic priority for mains operation
Test marks	GS, CE
TOST IIIOTIO	03, 62

Mains power for all WAECO compressor appliances with Danfoss BD35F compressor

3.17

Ideal for permanent installation

Automatic priority circuit for mains operation

Product	Ref. No.
Mains adapter 110-240 V > 24 V	MDC-35

#### WAECO CoolPower MPS 50

Mains adapter for hassle-free connection of 12-/24-volt cooling appliances to 110-240-volt mains systems. Suitable for all WAECO cooling appliances with Danfoss BD35F/BD50F compressor.



Input voltage	110-240 volts AC
Output voltage	27 volts DC
Output power	150 watts
Battery voltage	12/24 volts DC
Output current	6 A
Dimensions (W x H x D)	120 x 70 x 200 mm
Weight	approx. 1 kg
Quality features	Switch mode, automatic priority for mains operation
Test mark	CE

Mains power for all WAECO compressor appliances with Danfoss BD35F / BD50F compressor

3.17

Ideal for permanent installation

Automatic priority circuit for mains operation

Product	Ref. No.
Mains adapter 110−240 V > 24 V	MPS-50





# **Dometic**



# Dometic air conditioners: Travelling the pleasant way

The idea of going on holiday in your recreational vehicle is to explore new ground – not going without the comfort you are used to at home. A Dometic air conditioner enables you to enjoy the same pleasant temperatures wherever you are. Powered by strong and energy-saving technology it offers high cooling performance for optimum comfort. The humidity in the air is effectively reduced, dirt and dust particles are filtered out. That's how Dometic air conditioners ensure you always travel in comfort.

# Climate as desired

**Take your pick:** the Dometic range offers air conditioners in all performance categories – including models with manual temperature control or automatic air conditioning, with integrated heating or a heat pump. Roof mounting allows for maximum efficiency and use of space. An ingenious system based on nature's own example: warm air is drawn in and cooled down, while cool air sinks down naturally. The under-bench air conditioner is a genuine innovation in climate control technology: supplied with a heat pump, it offers cooling as well as heating.

Hot or cold days, roof mounting or installation inside the vehicle: Dometic has the right solution for every situation!

Roof air conditioners



- Fast and easy roof mounting: normally the air conditioners simply replaces the existing roof window. Dometic roof air conditioners have been adapted to the measurements of commonly used roof windows.
- Efficient operation: roof air conditioners use the physical principle that cold air sinks. The cold air streams are spread in the vehicle interior in an energy-saving manner and without performance loss.





- Under-bench installation: retain full use of the roof window of your caravan or motorhome. The roof load and outside dimensions of the vehicle are not affected. The air distribution can be flexibly adapted to the specific situation inside the vehicle.
- High energy efficiency: the heat pump principle enables a cooling capacity of 2500 watts and an amazing 3000 watts of heating power at a maximum power draw of 1100 watts!





# Dometic



# Extras for refreshing independence

The Dometic air conditioning programme gives wide scope for individual planning: it has the matching solution for every installation need, every desired comfort level and every budget. A comprehensive range of accessories guarantees total independence from an external power supply. Regardless of where you decide to stop, the right type of Dometic generator makes you independent from the 230-volt mains supply. A DC kit powers your air conditioner during the journey.

#### Generators – autonomous 230-volt stationary operation

Enjoy your holidays, far from all the crowds and noise – yet still in perfect comfort. A Dometic generator allows you to run your air conditioner wherever you are, even when no mains supply is available. The well-proven units are

available in different performance ratings. Choose the model to match your Dometic air conditioner, and remember to add a little "extra" capacity for tools, domestic appliances, or charging the vehicle batteries.

#### Which generator matches which air conditioner?

•				
TEC 29	/29LPG/30EV	TEC 40	T 2500 H	T 4000 H
CA 1000				
B 1100S				
B 1500S				
B 1600PLUS				
B 2200				
B 2600				
B 3200				
HB 2500				

For more information about generators and technical details see p. 118 – 125, or visit www.dometic-waeco.com/en/generators



## 12-volt DC kits for air conditioning while driving

Dometic air conditioners give you perfect climate Which kit matches which air conditioner? control wherever you are: at your holiday destination and on the way there. For many models we offer matching DC kits for mobile operation from the 12-volt vehicle battery.

With a DC kit you can run your Dometic air conditioner while driving to boost the capacity of your vehicle A/C. You can choose from three models with different performance levels, features and functions [not designed for heating].

	DC-Kit-1	DC-Kit-2	DC-Kit-3
CA 1000			
B 1600PLUS			
B 2200			
HB 2500			



#### DC-Kit-1 / DC-Kit-2

Standard model with 1000 or 1600 watts continuous output. Inverter with sinusoidal output voltage. Charging current distributor with low-voltage protection. Mains priority circuit. Remote control.



#### DC-Kit-3

Comfort model with 1500 watts continuous output. Highquality sine wave inverter. Additional 230-volt socket for other electric appliances. Charging current distributor with low-voltage protection. Mains priority circuit. Remote control.

# Perfect energy management with charging current distributor

All three DC kits come standard with a charging current distributor with low-voltage protection. The charging current distributor enables optimal energy efficiency while driving. With its assistance, the air conditioner can be perfectly integrated into the vehicle's energy management system. The unit regulates the current distribution between the starter battery, supply battery and the generator. At the same time, it prevents overload of batteries or onboard electronics. If the generator's capacity is insufficient and the energy required is drawn from the batteries, the charging current distributor turns the air conditioner off for a short period of time to prevent excessive discharging of the starter battery.

Once the batteries have been recharged, the system is automatically turned on again.



# **Dometic**

## Air conditioners



# **B 1100S**



#### **B 1500S**



**B 1600PLUS** 

[watts/Btu/h]
Heating capacity [watts]
Power consumption

**Cooling capacity** 

Cooling/heating [watts] Heat pump [watts] Input voltage

**Current consumption** Cooling/heating [A] Heat pump [A]

**Necessary circuit protection** [Campsite, A, delay fuse] Refrigerant

**Dimensions**  $[W \times H \times D mm]$ Roof opening [W x D mm]

Roof thickness [mm] Weight [kg]

Test marks

1000/3400

450/-

230 volts AC/50 Hz

2.3/—

R134a

565 x 199 x 690 400 - 435 x 400 - 435

35 – 50

TÜV/GS, e-approved to EMC automotive directive

1000/3400

500/800

800

230 volts AC/50 Hz

2.1/3.5

4 R407c

650 x 235 x 980 400 x 400 25 – 45 29

E-approved to EMC automotive directive



1500/5200

800

650/800

230 volts AC/50 Hz

2.9/3.5

4 R407c

650 x 235 x 980

400 x 400 25 – 45 33

E-approved to EMC automotive directive

1500/5200

800

650/800

230 volts AC/50 Hz

2.9/3.5

4

R407c

650 x 235 x 980

400 x 400

30 - 80

33

F-approved to FMC automotive directive

## Air distribution









Remote control
Number of blower speeds
Functions

Temperature pre-setting [+17°C to +30°C] Automatic mode Cooling

No

Thermostat temperature Cooling/heating Air filter

No

Thermostat temperature Cooling/heating Air filter

Night-time control Temperature pre-setting [+18°C to +40°C] Automatic mode Cooling/heating Lighting ON/OFF

Number of air vents

Air vent functions

turned or adjusted in tilt Super-compact design, 22 kg, just 20 cm high

Can be closed separately,

1 [front]

Adjustable in tilt

1 [front]

Adjustable in tilt Continuous air flow

2 [1 each front/rear]

regulation for all outlets

Extra-flat air diffuser system

Extra-flat air diffuser system Air diffuser with integrated lighting

Best for vehicle length

Special features

















Optional: DC kits

for 12-volt operation Optional: **Matching generators**  up to 5 m

DC-Kit-1

DC-Kit-3

TEC 29, TEC 29LPG, TEC 30EV, TEC 40, T 2500H up to 5 m

TEC 29, TEC 29LPG, TEC 30EV, TEC 40, T 2500H

TEC 29, TEC 29LPG, TEC 30EV, TEC 40, T 2500H



DC-Kit-2 DC-Kit-3

TEC 29, TEC 29LPG, TEC 30EV, TEC 40, T 2500H

# B 2200 2200/7500 1200 910/1200 230 volts AC/50 Hz

4.0/5.2

R407c

650 x 235 x 980 400 x 400 30 - 80 34

E-approved to EMC automotive directive

<u> </u>	
JEW	
	I Dent
	IEW

B 2600

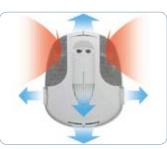
# B 3200

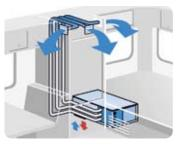


2500/8500	3200/10900	2500/8500
3300*	1600	3000**
1200/1350 1350	1350/1600	900/1100 1100
230 volts AC/50 Hz	230 volts AC/50 Hz	230 volts AC/50 Hz
4.0/5.2 5.2	6.3/6.9	3.9/4.8 4.8
6	10	6
R407c	R407c	R410a
650 x 235 x 980	737 x 245 x 1025	400 x 280 x 710
400 x 400	355 x 355	_
30 – 80	110	_
40.5	45	24.9
e-approved to EMC automotive directive	E-approved to EMC automotive directive	E-approved to EMC automotive directive










Yes	Yes	No	Yes
4	4	3	3
Night-time control Timer Temperature pre-setting [+18°C to +40°C] Automatic mode Cooling/heating Lighting ON/OFF	Night-time control Timer Temperature pre-setting [+18°C to +40°C] Automatic mode Cooling/heating Lighting ON/OFF	Thermostat temperature control Cooling/heating/recirculating air	Clock Temperature pre-setting [+18°C to +40°C] Automatic mode Cooling/heating
2 [1 each front/rear]	2 [1 each front/rear]	5 [1 each front/rear/ left/right/bottom]	3 air outlets [optional] to be fitted as required
Continuous air flow regulation for all outlets	Continuous air flow regulation for all outlets	Can be closed separately	
Air diffuser with integrated lighting	Energy-efficient heat pump system	Air circulation mode can be activated separately	Energy-efficient heat pump system









up to 8 m









8 m plus

TEC 29, TEC 29LPG,

DC-Kit-3

TEC 29, TEC 29LPG, TEC 30EV, TEC 40, T 4000H

TEC 29, TEC 29LPG, TEC 30EV, TEC 40, T 2500H TEC 29, TEC 29LPG, TEC 30EV, TEC 40, T 4000H

TEC 30EV, TEC 40, T 4000H



# The clever compact class

This air conditioner fits any RV and any budget! The favourably priced Dometic CA 1000 is amazingly compact. At a flat height of 20 cm it is ideal for installation in smaller caravans, motorhomes and panel vans.

The powerful compressor system is quick and easy to install – in an existing or newly cut roof opening. Due to its low starting current, the CA 1000 works simply everywhere and without fail, even on campsites with low electrical circuit protection. Two optional DC kits are available for mobile operation. Small is smart – welcome to the compact class of vehicle air conditioning!

- Super compact, aerodynamic design, low weight
- Perfect installation results, air conditioner adjusts to the roof thickness
- Energy-saving, pleasantly quiet running
- Two blower speeds, manual or automatic operation
- Temperature and blower speed set by control panel
- Designed for stationary operation [230 volts]
- In combination with DC-Kit-1 or DC-Kit-3 also for mobile operation [12 volts]
- Impeccable operation on all European campsites due to low starting current [< 3 A]</li>



## Two different air zones in one vehicle

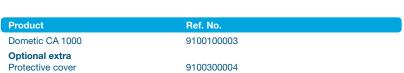
Optimum conditions for living and sleeping: Dometic CA 1000 brings domestic standards to your mobile home. The ultra-compact, space-saving design allows for problem-free installation of two units on the roof of larger caravans to create separate air zones inside. The roof load is relatively low, as the weight of two CA 1000s is virtually the same as a conventional single roof air conditioner. Given you have a large enough vehicle, you can also combine the CA 1000 with other Dometic air conditioners.

Dometic CA 1000 2.08

Roof air conditioner with 1000-watt cooling capacity, for 230-volt stationary operation, 12-volt mobile operation with optional DC kit



Cooling capacity	1000 watts/3400 Btu/h
Power consumption	450 watts
Input voltage	230 volts AC/50 Hz
Current consumption	2.3 A
Necessary circuit protection [campsite]	3 A delay fuse
Number of blower speeds	2/automatic
Thermostat temperature control	yes
Refrigerant	R134a
Dimensions [W x H x D]	565 x 199 x 690 mm
Roof opening/roof thickness	400 – 435 x 400 – 435 mm/35 – 50 mm For a smaller roof thickness, use shorter bolts
Weight	approx. 22 kg*
Test marks	TÜV/GS, e-approved to EMC automotive directive
Scope of delivery	Roof air conditioner, mounting frame, air diffuser unit, fixing materials, installation and operating instructions
* plus fixing materials	







Cooling



For 230 V AC stationary operation

Four individually adjustable air vents

Digital control panel display shows temperature and blower speed

2.08

2.08

DC-Kit-1
Standard kit for 12-volt mobile operation, optional accessory



400 – 435 mm

Current consumption [12 volts DC]	30 to 40 A	
Recommended generator capacity	≥ 75 A	
Recommended total battery capacity	≥ 80 Ah	
Continuous output	1000 watts	
Dimensions [W x H x D]		
Inverter	210 x 77 x 300 mm	

**Scope of delivery**: Inverter [sine-wave-like output voltage, with mains priority circuit], remote control incl. 5 m control cable, 2 battery cables 16 mm² [1.5 m long], 230-volt connection cable, charging current distributor with relay

Product	Ref. No.
DC-Kit-1 standard kit	040000000
for 12-volt mobile operation	9100300003



For operation on 12 volts DC

# DC-Kit-3 Comfort kit for 12-volt mobile operation, optional accessory



 Current consumption [12 volts DC]
 30 to 40 A

 Recommended generator capacity [depending on the power drawn by additional electrical appliances]
 ≥ 75 A

 Recommended total battery capacity
 ≥ 80 Ah

 Continuous output
 1500 watts

 Dimensions [W x H x D] Inverter
 191 x 88 x 415 mm

 Mains priority circuit
 190 x 80 x 80 mm

**Scope of delivery**: Sine wave inverter, remote control incl. 7.5 m control cable, mains priority circuit with 2 power sockets, 2 battery cables 35 mm² [1.5 m long], 2 pieces of 230-volt connection cable, charging current distributor with power relay

Product	Het. No.
DC-Kit-3 comfort kit for 12-volt mobile operation	9100300002



For operation on 12 volts DC



# With extra-flat air diffuser unit

Flat, aerodynamic and pleasantly quiet: the B 1100S roof air conditioner excels with its high performance and low energy consumption. That means it is even better than the well-proven forerunner model, which has been chosen by leading manufacturers of recreational vehicles for years. Its ultra-flat design reduces vibration and, what's more, makes installation even easier.

With the Dometic B 1500S, we offer you an optimised version of one of the most popular air conditioners in Europe. Having the same size and aerodynamics as the B 1100S, it offers an extra 500 watts in performance. Both models feature an extra flat air diffuser unit which gives you more headroom, for example, when opening the bathroom door without catching at the top.

- Flat, aerodynamic design
- Perfect installation results, air conditioner adjusts to the roof thickness
- Extra-flat air diffuser unit
- Pleasantly quiet operation
- Two-speed blower with improved air circulation
- Temperature and blower speed set by control panel
- Additional heating function
- Safe operation, tilt-insensitive up to 10 degrees
- Designed for stationary operation [230 volts]
- Circuit protection for campsites: 4 A delay fuse




## Easy-fit system

Safe fastening with just four bolts – the easy-fit system makes it possible [available for Dometic B 1100S and B 1500S models].

Perfect installation results are guaranteed, because your air conditioner will adjust to any roof thickness between 25 and 45 mm. For roof thicknesses up to 75 mm thick you can use an adapter to get a neat finish.



#### Extra-flat and easy to operate



A comfortable climate – it's child's play now: the air diffuser unit of the S series uses three sensor switches and one rotary knob. ON, select blower speed, activate cooling or heating mode, set the desired temperature – then lean back and relax. **The extra-flat design saves valuable space inside.** 





# Air conditioning comfort for larger vehicles

One of the most popular air conditioners in Europe has been improved, equipped with additional luxury features and is available in three different output versions. The result is the Dometic B 1600PLUS, B 2200 and B 2600 compressor roof air conditioners.

Designed for medium and large recreation vehicles, it is easy to install with perfect results. Additional benefits include the user-friendly remote control and integrated lighting. This compact unit delivers fresh, dehumidified air free from dust and dirt. Thanks to a patented diffuser system, air distribution is possible front or back separately, or both front and back together. Heating? That's also easy for this deluxe air conditioner which quickly becomes an absolute must-have accessory on board.


- Flat, aerodynamic design
- Perfect installation results, air conditioner adjusts to the roof thickness
- Pleasantly quiet operation
- Individual air flow regulation with automatic blower control
- Convenient remote control
- Control panel with integrated lighting
- Additional heating function
- Energy-efficient heat pump system [B 2600 only]
- Safe operation, tilt-insensitive up to 10 degrees
- Designed for stationary operation [230 volts]
- B 1600PLUS/B 2200 can also be used with DC-Kit-2 or DC-Kit-3 accessories for mobile operation [12 volts]
- Circuit protection for campsites: 4 A [B 1600PLUS] or 6 A [B 2200, B 2600] delay fuse

# Innovative air distribution

What makes the Dometic B 1600PLUS, B 2200 and B 2600 air conditioners so convenient? They are equipped with an elegant diffuser unit which offers several extras. You can direct the air flow just as you want using a slide switch on the air diffuser unit:

front only, back only, or front and back together. Four lamps fitted and concealed behind the cover produce a gentle, unobtrusive light.





#### Convenient remote control

At the touch of a button, you can control all the functions of your Dometic air conditioner easily with the remote control. The digital display shows the selected settings, such as temperature, fan speed, battery status, timer etc.



- 1 ON/OFF
- 2 Temperature setting
- 3 Fan speed
- 4 Operating mode
- 5 Digital status display

# B 2600: air conditioner with efficient heat pump technology

From a technical point of view, the B 2600 offers a special feature as it is the very first Dometic roof air conditioner to be fitted with an energy-efficient heat pump system.

That means the B 2600 provides extremely powerful cooling and heating in particular, despite using less energy


than other comparable systems. The innovative Dometic air distribution allows you to direct the flow of air and the amount as and when you need it. All the major features can be controlled using the multi-functional remote control.

#### **Dometic B 1600PLUS**

2.10

Roof air conditioners with 1500-watt cooling capacity, for 230-volt stationary operation,

#### 12-volt mobile operation with optional accessory kit



Cooling capacity	1500 watts/5200 Btu/h
Heating capacity [230-volt mode only]	800 watts
Power consumption for cooling/heating mode	650/800 watts
Input voltage	230 volts AC/50 Hz
Current consumption for cooling/heating mode	2.9/3.5 A
Necessary circuit protection [campsite]	4 A delay fuse
Number of blower speeds	4/automatic
Thermostat temperature control	yes
Refrigerant	R407c
Dimensions [W x H x D]	650 x 235 x 980 mm
Roof opening/roof thickness	400 x 400 mm/30 to 80 mm
Weight	approx. 33 kg
Test marks	E-approved to EMC automotive directive
Scope of delivery	Roof air conditioner, remote control, air diffuser unit, mounting frame, fixing materials, installation and operating instructions



Remote control

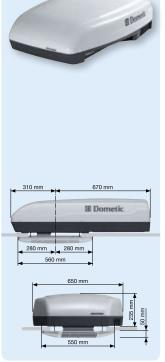
Product	Ref. No.
Dometic B 1600PLUS	9100100007

# Dometic B 2200

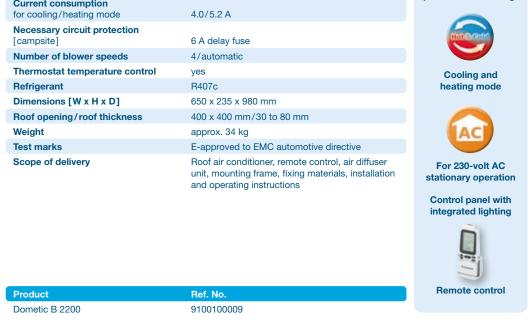
2.10

Roof air conditioner with 2200-watt cooling capacity for 230-volt stationary operation, 12-volt mobile operation with optional accessory kit



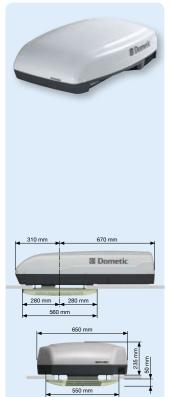


Cooling capacity	2200 watts/7500 Btu/h
Heating capacity [230-volt mode only]	1200 watts
Power consumption for cooling/heating mode	910/1200 watts
Input voltage	230 volts AC/50 Hz
Current consumption for cooling/heating mode	4.0/5.2 A
Necessary circuit protection [campsite]	6 A delay fuse
Number of blower speeds	4/automatic
Thermostat temperature control	yes
Refrigerant	R407c
Dimensions [W x H x D]	650 x 235 x 980 mm
Roof opening/roof thickness	400 x 400 mm/30 to 80 mm
Weight	approx. 34 kg
Test marks	E-approved to EMC automotive directive
Scope of delivery	Roof air conditioner, remote control, air diffuser unit, mounting frame, fixing materials, installation and operating instructions



#### Dometic B 2600 2.10

Roof air conditioner with 2500-watt cooling capacity, for 230-volt stationary operation



Cooling capacity	2500 watts/8500 Btu/h
Heating capacity* [heat pump capacity]	3300 watts
Power consumption for cooling/heating mode	1200/1350 watts
Input voltage	230 volts AC/50 Hz
Current consumption for cooling/heating mode	4.0/5.2 A
Fuse	6 A delay fuse
Number of blower speeds	4/automatic
Thermostat temperature control	yes
Refrigerant	R407c
Dimensions [W x H x D]	650 x 235 x 980 mm
Roof opening/roof thickness	400 x 400 mm/30 to 80 mm
Weight	approx. 40.5 kg
Test marks	E-approved to EMC automotive directive
Scope of delivery	Roof air conditioner, remote control, air diffuser unit, mounting frame, fixing materials, installation and operating instructions

up to 8 m vehicle length Heat pump technology



**NEW** 

For 230-volt AC stationary operation

Control panel with integrated lighting



Maximum heating capacity = heat pump capacity Whenever the ambient temperature drops, the heat pump reduces its energy efficiency.

Product	Ref. No.
Dometic B 2600	9102900102

DC-Kit-2 2.08 Standard kit for 12-volt mobile operation, optional accessory kit for B 1600PLUS and B 2200



Current consumption [12 volts DC]	100 to 150 A
Recommended generator capacity	≥ 150 A
Recommended total battery capacity	≥ 250 Ah
Continuous output	1600 watts
Dimensions [W x H x D]	
Inverter	210 x 77 x 410 mm

Scope of delivery: Inverter [sine-wave-like output voltage, with mains priority circuit], remote control incl. 5 m control cable, 2 battery cables 25 mm<sup>2</sup> [1.5 m long], 230-volt connection cable, charging current distributor with power relay

Product	Ref. No.
DC-Kit-2 standard kit	
for 12-volt mobile operation	9100300001



For 12-volt mobile operation

#### DC-Kit-3 Deluxe kit for 12-volt mobile operation, optional accessory kit for B 1600PLUS and B 2200



Current consumption [12 volts DC]	81 to 113 A
Recommended generator capacity	≥ 120 A
Recommended total battery capacity	≥ 200 Ah
Continuous output	1500 watts
Dimensions [W x H x D]	
Inverter	191 x 88 x 415 mm
Mains priority circuit	190 x 80 x 80 mm

Scope of delivery: Sine wave inverter, remote control incl. 7.5 m control cable, mains priority circuit with 2 power sockets, 2 battery cables 35 mm² [1.5 m long], 2 pieces of 230-volt connection cable, charging current distributor with power relay

Product	Ref. No.
DC-Kit-3 deluxe kit for 12-volt mobile	
operation	9100300002



For 12-volt mobile operation

2.08



## Air conditioning in a class of its own

#### Welcome to the professional class!

Its powerful cooling capacity makes the Dometic B 3200 ideal for using in utility vehicles and large motorhomes.

It doesn't matter whether it's scorching hot or freezing cold outside, you can always rely on the B 3200. It cools or heats effectively and quietly – delivering filtered, pleasant dehumidified air. The new, ergonomic air diffuser unit is extremely easy to use.

- The most powerful air conditioner in the Dometic range
- Perfect installation results, air conditioner adjusts to the roof thickness
- Pleasantly quiet running
- Three blower speeds for maximum flexibility
- Temperature and blower speed set by control panel
- Additional, powerful heating function [1600 watts]
- Safe operation, tilt-insensitive up to 8 degrees
- Designed for stationary operation [230 volts]
- Mobile operation [230 volts] possible with generators
- Circuit protection for campsites: 7 A delay fuse




### Top performance under extreme conditions

Plenty of power: the Dometic B 3200 has energy to spare even under extreme conditions. Its 3200-watt cooling capacity is easily sufficient for a mobile home with several rooms. Which makes it ideal for large motorhomes and commercial vehicles, for journeys into regions with a hot climate or high temperature fluctuations.

By selecting the right accessories, you can use your B 3200 just about everywhere. A Dometic generator, for instance, makes you independent from the 230-volt mains [see p. 118 – 125].




#### ■ The new control panel: elegant, ergonomic, easy to operate



Simply ingenious: the flat, ergonomic air diffuser of the B 3200 series has two rotary switches – one for the temperature and one for the blower speed. The air stream is vented in the vehicle interior via five nozzles and can be distributed by complete or partial opening or closing of the vents, respectively – just set it to what you find most comfortable.

Pleasantly flexible: the B 3200 cools or heats and purifies the air in the vehicle interior at the same time. The filter function may be activated even when the air conditioner and heater are switched off. Just turn to the grey symbol for circulation and breathe in purified air!





## The unique under-bench air conditioner

Experience the world's first under-bench air conditioner with genuine heating function! Regardless of whether it is tropically hot or unpleasantly cold outside: the climate inside your vehicle is always just right.

Based on efficient heat pump technology the Dometic HB 2500 provides high performance at low energy consumption. It purifies and dehumidifies the air, cools or warms it.

The air is evenly distributed to the different areas of the vehicle via three outlets. The position of these outlets is variable and can be individually adapted to your vehicle. All functions, which include night-time control and time programming, can be comfortably set by remote control. The benefits of under-bench installation are obvious: roof window, outer dimensions and the physical properties of your vehicle remain unaffected.

- Energy-efficient heat pump system for cooling and heating
- No extra roof load, roof window is retained
- Three blower speeds, air distribution can be adjusted as required
- Variable position of the air outlets
- Low-noise air circulation
- Low weight
- High operating comfort with multi-functional remote control
- Designed for stationary operation [230 volts]
- In combination with DC-Kit-3 also for mobile operation [12 volts]
- Circuit protection for campsites: 6 A delay fuse





Dometic HB 2500 2.10

Under-bench air conditioner with 2500-watt cooling capacity, for 230-volt stationary operation, 12-volt mobile operation with optional DC kit



Cooling capacity	2500 watts/8500 Btu/h
Heating capacity [heat pump capacity* plus heating resistor capacity]	3000 watts
Power consumption cooling/heating mode	900/1100 watts
Input voltage	230 volts AC/50 Hz
Current consumption cooling/heating mode	3.9/4.8 A
Necessary circuit protection [campsite]	6 A delay fuse
Number of blower speeds	3
Thermostat temperature control	yes
Refrigerant	R410a
Dimensions [W x H x D]	400 x 280 x 710 mm
Weight	approx. 24.9 kg
Test marks	E-approved to EMC automotive directive
Scope of delivery	Air conditioner, remote control, IR receiver, fixing materials, installation and operating instructions



Heat pump technology



For 230 V AC stationary operation



 $^{\star}$  Whenever the ambient temperature drops, the heat pump reduces its energy efficiency.

Product	Ref. No.
Dometic HB 2500	9100100010

#### **Accessories**

for customised air distribution solutions

27 mm



Product	Ref. No.
Circular air inlet grille [2 pieces] ø 190 mm	9100300018
Rectangular air inlet grille 240 x 240 mm	9100300017
Air outlet grille kit [3 pieces] ø 60 mm	9100300016
Curve 90°, ø 60 mm	9100300015
Flexible hose ø 60 mm x 10 m length	9100300019

2.10

## DC-Kit-3 Comfort kit for 12-volt mobile operation, optional accessory



Current consumption [12 volts DC]	90 A max
Recommended generator capacity	≥ 150 A
Recommended total battery capacity	≥ 250 Ah
Continuous output	1500 watts
Dimensions [W x H x D]	
Inverter	191 x 88 x 415 mm
Mains priority circuit	190 x 80 x 80 mm

**Scope of delivery**: Sine wave inverter, remote control incl. 7.5 m control cable, mains priority circuit with 2 power sockets, 2 battery cables 35 mm² [1.5 m long], 2 pieces of 230-volt connection cable, charging current distributor with power relay

E.	Product	Ref. No.
	DC-Kit-3 comfort kit for 12-volt mobile operation	9100300002



2.08

For operation on 12 volts DC











# Home comfort away from home

## With professional electronic accessories

## From mobile power supply to voltage converters

Enjoy the same home comforts on the road. The Dometic WAECO "Mobile Energy Systems" range includes everything you need for perfect power supply on the road.

Six powerful generators which supply the air conditioner with continuous power in stationary mode let you enjoy complete independence from the mains or on-board power supply. Battery care products prolong the service life of your on-board battery or batteries.

Charging converters and IUOU battery chargers ensure they are fully and gently charged. You don't have to go without the convenience of a 230-volt power socket when you are travelling – a wide range of inverters lets you use all the equipment you usually use at home. Voltage converters turn 12-volts into 24-volts (or vice versa), helping you to make more flexible use of your mobile equipment.

#### Generators

Mobile power generators by Dometic provide energy where mains power is unavailable.

### Mobile energy supply

High-quality, multi-functional device for camping and leisure. Power source for many commonly used appliances and highperformance battery jump starter.

### **Dometic** Generators

Pages 118 - 125



Pages 126 - 127



PowerPack MPS 500

### Battery care

**Dometic TEC 29** 

WAECO PerfectBattery accessories keep batteries in ship-shape condition, even after long periods of standstill. By recharging and float charging, they prevent premature battery ageing.

### Charging converters

WAECO PerfectCharge IU charging converters - ideal for voltage stabilisation and for charging the leisure battery while driving.

## **WAECO** PerfectBattery

Pages 128 – 129 WAECO PerfectCharge

Pages 130 - 131



PerfectBattery BR 12

PerfectCharge DC 08



## Battery chargers

This comprehensive range covers a wide scope of applications. WAECO PerfectCharge automatic chargers with IU0U or IU characteristics have been designed for fast and gentle charging of gel, AGM and wet batteries.

#### Inverters

230 volts on board - for laptops, espresso machines and more. Depending on the type of appliance, you can choose a WAECO inverter with modified sine voltage, or opt for a pure sine wave inverter.

## Voltage converters

They combine what was never intended to be combined: 12-volt appliances and 24-volt board batteries - and vice versa. The converters can also be used for battery charging.

## **WAECO** PerfectCharge



Pages 132 - 139

# **WAECO** PerfectPower **WAECO** PocketPower

**WAECO** SinePower



Pages 140 - 151

SinePower MSP352

### **WAECO** PerfectPower




Pages 152 - 153

PerfectPower DCDC10

PerfectCharge IU152A

## **Dometic**



# **Dometic generators**

# Mobile power generators for universal use

Dometic generators ensure reliable power supply wherever mains power is unavailable. This makes them a must-have accessory for outdoor enthusiasts seeking maximum freedom and independence.

High performance, modest fuel consumption and excellent product quality are the hallmarks of the entire series. Driven by petrol, diesel or gas engines, the tried and tested generators provide 230-volt power for use on the road or at the campsite. Ideal for

operating your air conditioner when there's no mains hook-up around, they will also supply your kitchen gadgets, office equipment or power tools.

The compact units can be fitted under the flooring or in an outside storage compartment. Operation is via the multi-information display included with each generator.

### **Dometic** TEC 29

The top seller in the range! Super-compact dimensions, light weight of just 44 kg and, with its 2600-watt capacity, just as powerful as conventional predecessor models. Petrol-fuelled engine, modest energy consumption, very quiet running. Suitable as a power source for all Dometic air conditioners.



**Dometic** TEC 29LPG

The tried and tested TEC 29 is now also available as a gas model. The same benefits, same performance, minimal noise and odour emissions, extremely high efficiency.



### **Dometic** TEC 30EV

Environment-friendly with diesel fuel, and the most economical generator in the range with a fuel consumption of 0.7 litres per hour. Purpose-designed for use in larger motorhomes and utility vehicles. Low-noise operation thanks to excellent sound insulation. Suitable as a power source for all Dometic air conditioners.

### **Dometic** TEC 40D

This low-noise diesel generator is new in the camping/caravan range and has already proved itself to be highly reliable in tough everyday use. It can get something going with 3500 watt continuous output using very little fuel. That is also enough to run two Dometic motorhome air conditioners at the same time.



Pages 122 – 123



**Dometic TEC 30EV** 

### **Dometic** T 2500H

Favourably priced, reliable appliance. Compact design, light weight. Low-noise, high-performance petrol engine [5.5 HP], economical consumption. 2000 watts continuous output – enough to supply several electrical appliances at the same time, or Dometic air conditioners of matching power rating.

Dometic T 4000H

A genuine mobile power station! Generous 3500-watt continuous output – plenty of power for two Dometic motorhome air conditioners. Tried and tested unit with high-performance petrol engine [9.0 HP].



Dometic T 2500H



Dometic T 4000H

Pages 124 - 125

## **Dometic**



## For normal unleaded petrol and liquid gas

## TEC 29 / TEC 29LPG - full power in the smallest of space

It is the most compact and the lightest unit in the range with only 44 kg. So it is easily accommodated in or on the vehicle. Providing 2600 watts of continuous output, it is as powerful as the conventional predecessor models, yet far quieter to run. High efficiency even at low revs or after a cold start. Hardly surprising that this economical TEC 29 petrol generator has become an absolute top seller. But it now has to compete with the new TEC 29LPG gas model. This achieves the same output with a modest fuel consumption, minimal noise and odour emissions. It offers campers even more flexibility because gas is always available on board.

- High continuous output ratings of 2.6 kW
- Low fuel consumption by adjusting the generator rpm according to the load applied
- Innovative inverter technology allows for parallel use of two units
- 12-volt output for battery charging with integrated charging regulator [10 amps max.]
- Robust design in stainless steel cabinet
- Easy to operate with illuminated multi-information display showing all the essential operating parameters
- High operating safety with integrated alarm functions
- Suitable as a power source for all Dometic air conditioners

#### Dometic TEC 29 3.39

#### 2.6 kW generator for 230 volts alternating current, fuelled by unleaded petrol



Output voltage	230 volts AC ± 1% [continuous]/ pure sine wave
Total distortion factor	1%
Frequency	50 Hz ± 1%
Max. starting current	33 A
Continuous output	2600 watts
Peak output	2900 watts
Engine output	4.0 kW [5.5 PS]
Fuel	Normal unleaded RON 91 petrol
Consumption	max. 1.2 l/h
Sound level at 7 m	54/59 dBA
Guaranteed sound level	86 dBA
Dimensions [W x H x D]	480 x 290 x 385 mm
Width with suspension	580 mm
Net weight	44.0 kg
Quality features	Remote control, 12-volt output for battery charging, automatic low-oil cut-off, electrical starter, protected against overload and short circuit, sound absorbing housing
Test marks	CE, E13

Product	Ref. No.
Dometic TEC 29	9102900007
Optional extras	
15-litre plastic tank, AG 101	9102900009
20-litres stainless steel tank, AG 100	9102900011
Hose set for AG 100/101, AG 150	9102900003
Flexible metal hose 25 mm, AG 125	9102900020

High continuous power output

Suitable as a power source for all Dometic air conditioners

Low consumption

Parallel operation of 2 x TEC 29 to double the output

Remote control for operating and displaying all the essential operating parameters

Fuelled by unleaded petrol

### **Dometic TEC 29LPG**

2.6 kW gas generator for 230-volts alternating current



Output voltage/curve	230 volts AC ± 1% [continuous]/ pure sine wave
Total distortion factor	1%
Frequency	50 Hz ± 1%
Max. starting current	33 A
Continuous output	2600 watts
Peak output	2900 watts
Engine output	4.0 kW [5.5 PS]
Fuel	LPG with min. 60% propane
Consumption	max. 1.0 kg/h
Sound level at 7 m	54 – 59 dBA
Guaranteed sound level	86 dBA
Dimensions [W x H x D]	480 x 290 x 385 mm
Width with suspension	580 mm
Weight	44.0 kg
Quality features	Remote control, 12-volt output for battery charging, automatic low-oil cut-off, electric ignition, electrical starter, protected against overload and short circuit, sound absorbing housing
Test marks	CE, E13

Product	Ref. No.
Dometic TEC 29LPG	9102900179
<b>Optional extra</b> Flexible metal hose 25 mm, AG 125	9102900020

3.39

High continuous output

**NEW** 

Suitable as a power source for all Dometic air conditioners

Low consumption

Parallel operation of 2 x TEC 29LPG to double the output

Remote control for operating and displaying all the essential operating parameters

Gas operation



## Power pack with diesel engines

#### TEC 30EV - extremely economical and low-noise

Specially designed for use in larger motorhomes and utility vehicles, the TEC 30EV provides powerful performance at minimal fuel consumption [0.7 litres diesel/h]. Excellent sound insulation makes for low-noise operation. State-of-the-art inverter technology prevents over- and under-supply of connected electrical appliances.

#### TEC 40D - powerful professional appliances

3500 watts continuous output with perfect sine wave voltage: Advanced inverter technology protects the connected appliances from voltage peaks and the generator from short circuiting. The TEC 40D has been tried and tested many times in tough everyday use due to its high reliability at low levels of power consumption. For a diesel generator of its class, it is extremely quiet [only 64 dBA at 7 metres].

- High continuous output ratings of 2.5 kW [TEC 30EV] or 3.5 kW [TEC 40EV]
- Low fuel consumption by adjusting the generator rpm according to the load applied
- Innovative inverter technology allows for parallel use of two TEC 30 or two TEC 40D units
- 12-volt output for battery charging with integrated charging regulator [10 amps max.]
- Robust design in stainless steel cabinet
- Easy to operate with illuminated multi-information display showing all the essential operating parameters
- High operational safety thanks to the integrated alarm function
- Suitable as a power source for all Dometic air conditioners

3.39

#### **Dometic TEC 30EV**

2.5 kW generator for 230 volts alternating current, fuelled by diesel



Output voltage/curve	230 volts AC ± 1% [continuous]/ pure sine wave $\sim$
Total distortion factor	1%
Frequency	50 Hz ± 1%
Max. starting current	33 A
Continuous power	2500 watts
Peak output	2900 watts
Engine output	3.3 kW [4.5 PS]
Fuel	Diesel
Consumption	max. 0.7 l/h
Sound level at 7 m	60 dBA
Guaranteed sound level	84 dBA
Dimensions [W x H x D]	465 x 465 x 466 mm
Width with suspension	572 mm
Net weight	70.0 kg
Quality features	Remote control, 12-volt output for battery charging, automatic low-oil cut-off, electrical starter, protected against overload and short circuit, sound absorbing housing
Test marks	CE, E13

Product	Ref. No.
Dometic TEC 30EV	9102900033
Optional extras	
15-litre plastic tank, AG 101	9102900009
20-litres stainless steel tank, AG 100	9102900011
Hose set for AG 100/101, AG 150	9102900003
Flexible metal hose 25 mm, AG 125	9102900020

High continuous power output

Suitable as a power source for all Dometic air conditioners

Very low consumption

Parallel operation of 2 x TEC 30EV [for continuous output of approx. 4800 watts]

Remote control for operating and displaying all the essential operating parameters

Fuelled by diesel

Dometic TEC 40D 3.39

3.5 kW generator for 230 volts alternating current, fuelled by diesel



Output voltage/curve	230 volts AC ± 1% [continuous]/ pure sine wave ~
Total distortion factor	1%
Frequency	50 Hz ± 1%
Max. starting current	45 A
Continuous power	3500 watts
Peak output	3900 watts
Engine output	4.7 kW [6.4 PS]
Fuel	Diesel
Consumption	max. 1.4 l/h
Sound level at 7 m	64 dBA
Guaranteed sound level	64 dBA
Dimensions [W x H x D]	765 x 457 x 467 mm
Width with suspension	765 mm
Weight	96.5 kg
Quality features	Remote control, 12-volt output for battery charging, automatic low-oil cut-off, electrical starter, protected against overload and short circuit, sound absorbing housing
Test marks	CE, E24

Product	Ref. No.
Dometic TEC 40D	9102900036
Optional extras	
15-litre plastic tank, AG 101	9102900009
20-litres stainless steel tank, AG 100	9102900011
Hose set for AG 100/101, AG 150	9102900003
Flexible metal hose 25 mm, AG 125	9102900020

#### NEW

High continuous output

Suitable as a power source for all Dometic air conditioners

Very low power consumption

Parallel operation of 2 x TEC 40D [for continuous output of approx. 7000 watts]

Remote control for operating and displaying all the essential operating parameters

Fuelled by diesel

## Dometic



## Enough "juice" for two Dometic air conditioners

#### T 2500H - cost-efficient and reliable

Tried and tested petrol generator with compact design and relatively low weight. Reliable, economical and ideal for supplying several appliances at the same time with 2000 watt continuous output. It is also suitable for operating the Dometic B 1100S, B 1500S, B 1600PLUS and B 2200 air conditioners.

#### T 4000H - power for two air conditioners

A mobile "power station" with a continuous output of 3500 watts - enough for two air conditioners [for example, Dometic B 1500S, B 1600PLUS, B 2600 or B 3200]. Or for other powerful appliances which require 230-volts alternating current. Powerful petrol engine [9.0 PS].

- High continuous output ratings of 2.0 kW [T 2500H] or 3.5 kW [T 4000H]
- 12-volt output for battery charging with optional charging regulator [10 amps max.]
- Robust design in stainless steel cabinet
- Remote control panel in the passenger compartment
- Innovative technology with electric ignition, electrical starter and automatic low-oil cut-off
- Wide choice of accessories including petrol tanks, exhaust extensions and silencers
- T 2500H: suitable for running selected Dometic air conditioners
- T 4000H: sufficient power for running two Dometic air conditioners

3.39

#### Dometic T 2500H

2.0 kW generator for 230 volts alternating current, fuelled by unleaded petrol



Output voltage/curve	230 volt AC ± 10% / pure sine wave voltage $\sim$
Total distortion factor	5%
Frequency	50 Hz ± 5%
Max. starting current	24 A
Continuous power	2000 watts
Peak output	2200 watts
Engine output	4.0 kW [5.5 PS]
Fuel	Normal unleaded RON 91 petrol
Consumption	max. 1.2 l/h
Sound level at 7 m	60 dBA
Guaranteed sound level	86 dBA
Dimensions [W x H x D]	530 x 290 x 385 mm
Width with suspension	640 mm
Net weight	50.0 kg
Quality features	Remote control, 12-volt output for battery charging, automatic low-oil cut-off, electric ignition, electrical starter, protected against overload and short circuit, sound absorbing housing
Test marks	CE, E3

 Product
 Ref. No.

 Dometic T 2500H
 9102900005

 Optional extras
 15-litre plastic tank, AG 101
 9102900009

 20-litres stainless steel tank, AG 100
 9102900011

 Hose set for AG 100/101, AG 150
 9102900003

 Flexible metal hose 25 mm, AG 125
 9102900020

 Battery charging regulator, AG 111
 9102900014

 Generator exhaust extension, AG 106
 9102900023

High continuous output

Low consumption

Remote control for operating and displaying all the essential operating parameters

Fuelled by normal unleaded petrol

### Dometic T 4000H

3.5 kW generator for 230 volts alternating current, fuelled by unleaded petrol



Output voltage/curve 230 volt AC pure sine w	C ± 10% / vave voltage
Total distortion factor 5%	
Frequency $50 \text{ Hz} \pm 5\%$	
Max. starting current 41 A	
Continuous output 3500 watts	
Peak output 3800 watts	
Engine output 6.6 kW [9.0	0 PS]
Fuel Normal unl	eaded RON 91 petrol
Consumption max. 2.3 I/	h
Sound level at 7 m 62 dBA	
Guaranteed sound level 89 dBA	
<b>Dimensions [W x H x D]</b> 660 x 355 x	c 480 mm
Width with suspension 775 mm	
Width with suspension 775 mm  Net weight 102.0 kg	
•	н

Product	Ref. No.
Dometic T 4000H	9102900006
Optional extras	
15-litre plastic tank, AG 101	9102900009
20-litres stainless steel tank, AG 100	9102900011
Hose set for AG 100/101, AG 150	9102900003
Flexible metal hose 25 mm, AG 125	9102900020
Battery charging regulator, AG 111	9102900014

3.39

For instance, suitable for operating two Dometic B 2200 air conditioners

High continuous output

Powerful engine

Remote control for operating and displaying all the essential operating parameters

Fuelled by normal unleaded petrol

## **WAECO** PowerPack



# A "power station" that makes your holiday

Multi-functional device for camping and leisure

When the PowerPack MPS 500 is on-board then everything runs smoothly on your holiday. Campers are always impressed with this "mobile power station" that provides you with indispensable functions when you're away from home. You can use the built-in 12-volt socket to run portable coolers or compressors for pumping up bike tyres or rubber rings. There's a second output for CD players and radios etc. Plus

a USB port for recharging mobile phones, iPods®, digital cameras, navigation systems. There's even a work lamp which you can use to illuminate awnings, storage compartments or the boot of your car at night. And if the vehicle battery ever goes flat, the MPS 500 functions as a jump starter. At a short-time starting current of 400 amps, it has enough power to jump-start even large-capacity diesel engines.

#### WAECO PowerPack MPS 500

Multifunctional unit, can be used for supplying power to the most diverse appliances and as a jump starter



#### **Features & functions**

- > Starting aid function (400 A short-time)
- > Energy supply with 4.5 volts, 6 volts, 9 volts, 12 volts output
- > Parking position for battery clamps in the carrying handle
- > USB port for charging mobile phones, PDAs, etc.
- › High-quality design in aluminium / plastic
- > Can also be used on damp ground, e.g. on lawns (base section water-proof up to 7 cm height)

Max. starting current	400 A short-time
Output voltages	4.5 volts, 6 volts, 9 volts, 12 volts
	5 volts (USB)
Max. continuous current	10 A at 12 volts
	1 A at 4.5 volts, 6 volts, 9 volts
	0.5 A (USB)
Lead gel battery	12 volts / 18 Ah, maintenance-free
Dimensions (W x H x D)	252 x 295 x 243 mm
Weight	10.5 kg

### Scope of delivery:

PowerPack MPS 500, 230 V mains adapter, DC cable, jump starter cable operating instructions

Product PowerPack MPS 500	Ref. No.
	PS-500-12





Connections for 12 volts, as well as 4.5 volts, 6 volts and 9 volts

3.20

**USB** port

**High-performance** PowerPack with 18 Ah battery

Integrated work lamp

Storage compartment for accessories

Compact, functional and handy

## **WAECO** PerfectBattery





## **Battery refresher**

A refreshing cure for your battery

All drivers dream of owning an "eternal battery", one that will never let them down. Their dream is reality now, thanks to the battery refresher. The super-compact appliance reduces sulphate build-up, which is so often the cause of premature failure in lead cell batteries. Even apparently useless batteries can be given a new lease of life. The refresher can be permanently connected to the vehicle battery. It treats the battery to an invigorating training programme – fully automatically, while you are driving.

When you switch the ignition off, the integrated voltage monitor deactivates the appliance.

The battery refresher is suitable for all types of 12-volt lead batteries. Ideal for passenger cars, it can also be used on motorhomes and boats. Given the long periods of standstill, the batteries in those vehicles are particularly susceptible to sulphate build-up.

#### **WAECO** PerfectBattery BR 12

Battery refresher 12 volts Extends the service life of batteries



#### Features & functions

- > Simply connected to the battery's minus and plus poles
- $\boldsymbol{\mathsf{^{>}}}$  Extends the battery's service life by reducing sulphate build-up
- › Prevents cold start problems
- > Maintains the full charging capacity for several years
- > Reduces hazardous waste and saves the environment
- > Suitable for batteries up to 300 Ah
- > Ideal for cars, motorhomes, boats

Battery voltage	12 volts DC
Cut-in voltage	> 12.6 volts ± 0.2 volts
Stand-by current	< 0.2 mA
Dimensions (W x H x D)	100 x 67 x 25 mm
Weight	0.12 kg
Test mark	e-approved to Automotive EMC Directive
Product	Ref. No.
PerfectBattery BR 12, 12 volts	MBR-100-12

A long life for lead acid batteries (wet, gel and AGM)

3.28

## **Battery conditioner**

## Training for the battery

## Three functions: conditioning - charging - back-up

PerfectBattery BC 100 is an inexpensive **battery conditioner that maintains lead batteries** from 10 to 150 Ah by gently simulating driving. As a result, the full capacity can be maintained even after months of standstill. Battery conditioners are ideal for summer vehicles such as soft-tops, motor cycles and motorhomes.

The BC 100 conditioner offers two useful extra functions. It serves as a **battery charger** for lead batteries (motor cycles, vintage cars) and can also be used as a **back-up power supply** unit. When a vehicle's starter battery has to be removed, the conditioner temporarily takes over the power supply to the appliances. In this way, stored data – e. q. in car radios – can be retained.

#### **WAECO PerfectBattery BC 100**

Battery conditioner, 12 volts

Three functions in one unit: conditioning, charging, back-up



#### **Features & functions**

- > For service and maintenance of all 12-volts lead batteries
- Simple connection to the cigarette lighter socket, or with battery clamps included in the delivery kit
- > For cars, motorhomes and boats
- > Short-circuit and reverse pole protection
- > Conditions batteries with a capacity from 10 Ah to 150 Ah
- > Charges batteries with a capacity from 10 to 30 Ah

Battery connections	1
•	
Input voltage	230 volts AC
Input voltage range	180 to 253 volts AC / 50 to 60 Hz
End-of charging voltage	13.8 volts DC
Float charging voltage	13.0 volts DC
Charging indicator	3 LEDs
Maximum charging current	1.0 A
Operating temperature	0°C to +50°C
Dimensions (W x H x D)	70 x 100 x 60 mm
Weight	0.45 kg
Quality features	Overload and short circuit protection
Test mark	CE

PerfectBattery BC 100, 12 volts MBCC-100

Fitness training for 12-volt hatteries

3.28

Bridges long periods of standstill

Can also be used as battery charger and back-up power supply





## **WAECO** PerfectCharge



## **IU-charging converters**

Full leisure battery recharge on the move

Many vehicle owners expect the electric generator to completely recharge leisure batteries during the drive. When the battery is beginning to fail, however, they quickly realise it often doesn't work that way. The reason is insufficient cabling (supply cables too long, cross

section too small), as frequently encountered in caravans. Electronics specialist WAECO has developed a neat solution for this problem: the **PerfectCharge IU charging converter**, available in **three performance categories**.



The IU charging converter is simply integrated into the wiring of the starter and leisure batteries. Raising the charging voltage to 14.2 volts, it ensures optimal charging during the drive.

The converter can be **switched on or off** by an external control signal, e.g. the D+ from the generator. You can also use a 12-volt switch.

Moreover, the charging converter **stabilises the voltage supply.** This makes it ideal for sensitive 12-volt appliances (e.g. navigation systems, LCD monitors), which require a **constant and stable voltage.** 

To benefit from the stabilising effect, the IU charging converter is integrated into the supply cord of the appliance. The unit **compensates for over- and under-voltage** in a range between 8 and 16 volts, thus preventing failure of or damage to the appliance.

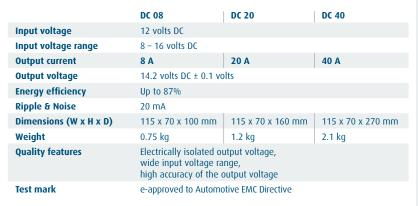
#### WAECO PerfectCharge DC 08 / DC 20 / DC 40

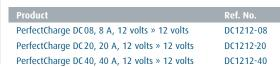
Charging converters and battery chargers in three performance categories, 8 A, 20 A and 40 A Ideal for charging the leisure battery while driving



#### Features & functions > High energy efficiency

- > Electrically isolated output voltage
- > Clean output voltage
- › Parallel operation possible
- > IU battery charging curve
- > Additional ON / OFF input
- > Stabilises the battery / generator voltage
- > Stabilises the on-board power supply during engine start
- > EMC optimised for the automotive industry



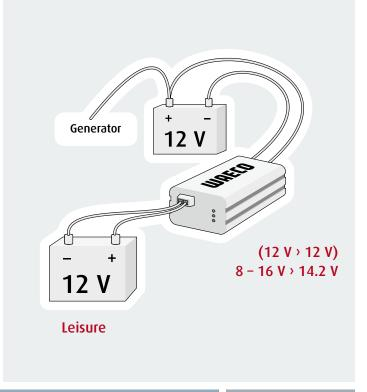


Gives the battery a full charge while driving

3.16

Stable voltage supply for sensitive 12-volt devices








## **WAECO** PerfectCharge







## **IUOU** chargers by WAECO

... give your batteries a longer life!

**Starter batteries and supply batteries are designed for different tasks.** To start the engine, starter batteries must initially supply a high current level and will then serve as an energy buffer with smaller partial cycles. Supply or on-board batteries, in contrast, are discharged at lower current levels over longer periods of time and then charged again. This means they are subjected to considerably higher loads. **Optimum charging technology is therefore the key to success.** 

IUOU battery chargers from WAECO ensure your batteries have a longer life, and prevent battery damage. They provide optimum charging for all types of leisure batteries (gel, AGM and wet), because they charge quickly and gently at the same time.

Our comprehensive product range covers everything from inexpensive compact chargers to professional units for simultaneous charging of several batteries.

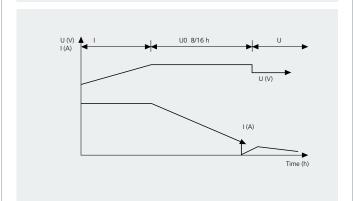
#### IUOU battery chargers – the benefits at a glance

- Fast and gentle charging with IUOU charging technology
- Suitable for all types of lead batteries (gel, AGM and wet batteries)
- > **High energy efficiency** with switch-mode technology
- > Stable voltage supply without power fluctuations
- > **Safe to use** with overload and short-circuit protection
- > Compact design, low weight
- > Easy to fit

#### Why fully charging the battery regularly is important

You expect a battery to have full capacity and high starting currents. However, it can only supply these when it is properly cared for. This includes regular recharging. This occurs during the journey, allowing the battery to serve its purpose for a number of days. A 100% full charge, as battery manufacturers stipulate, usually can't be attained this way. However it is still imperative to prevent sulphation and premature ageing of the battery. Using a WAECO battery charger with IUOU charging characteristics solves the problem, charging the battery gently and to 100% capacity. We recommend fully charging your battery at least once a month, which will maintain its condition at the same time. If you are not planning to use your leisure vehicle for a while, you should fully charge the battery beforehand.

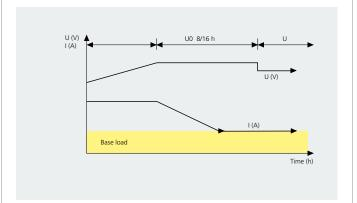
#### **IUOU** charging characteristics



## This fast and gentle charging technology represents an extension of the well-proven IU charging curve.

It includes the additional time constant 0 and a further constant voltage U for compensation charging. Like with IU charging characteristics charging is initially performed with a constant current. When the gas development voltage has been reached, the voltage is maintained at the same level until the charging current has fallen to a minimum. At that point the charging voltage is reduced to the float charging level – the charging process is completed.

#### Limited time of the U0 phase

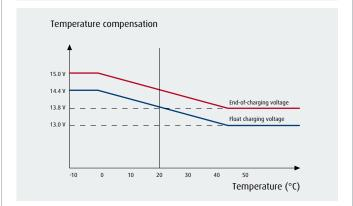


To prevent overcharging when power is drawn from the battery while charging, the duration of the UO phase is limited.

Ideally, the system should switch from the main charging voltage U0 to the float charging voltage U when the battery is 100% charged. A good indication for a fully charged battery is a low current intake.

If an electrical appliance exerts a current load on the battery during the charging phase (e.g. when a light is on), the charging current will never reach the low current value required by the system to switch over to the U phase. As the U0 phase is limited to a finite time, the switch-over to the U phase occurs regardless of the charging voltage level. This makes it impossible to overcharge the battery.

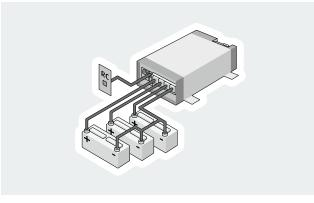
#### The advantages of a temperature sensor



A temperature sensor is recommended when battery charging takes place in varying or extreme ambient temperatures. This is because the optimal charging voltage for a battery largely depends on the temperature conditions. In cold batteries, for instance, the gas development voltage is higher than in warm batteries. The sensor is fitted on the battery or close to it and measures the temperature. Depending on the result, the battery charger adjusts the main charging and float charging voltage. At high temperatures the voltage is reduced to prevent battery gassing. At low temperatures the voltage is increased to improve the battery charge. The diagram shows how the temperature sensor adjusts the charging voltage to the temperature of the battery.

The TF-500 temperature sensor (p. 137) is available as an optional accessory for all PerfectCharge IUOU charger models of series IU152A to IU802A.

#### Simultaneous charging of several batteries



When two or more batteries are used independently of one another, the load on them will be different and so will the required extent of recharging.

This is taken into account by our double and triple charger models (series IU 152A to IU 802A, p. 136 – 137). These units feature two or three battery outputs, and an additional one for charging the starter battery.

The chargers incorporate diodes to divide the charging current and prevent charge compensation between the batteries. While charging the weaker battery is initially brought to the charge of the stronger one. Both (or all three) batteries are then charged at the same voltage level until the full charge is reached. Naturally, it is also possible to connect just one or two batteries to a double or triple charger.

## Charging technology in a class of its own

Perfection in every detail

Premium quality, long service life and an award-winning design ... nothing has been left to chance when it comes to the current generation of PerfectCharge battery chargers. They leave nothing to be desired – any on-board situation is easily mastered. Whether multi-stage charging characteristics, adjustable charging capacity, overcharge

protection, battery conditioning/refreshing function, sleep mode function, IEC power point and ease of installation – these and many other details contribute to the high quality of the WAECO automatic chargers.

- IEC socket
- Output for temperature sensor
- Output for remote control
- O DIP switches for configuring the charging characteristics
- Battery + connections for simultaneous charging of up to 3 batteries





### **Display**

A particularly well-designed detail including the main switch (ON/OFF/sleep mode) and three status LEDs to indicate the current charging level. The display is integrated in the unit at a 45° angle so that it can easily be checked from various positions.



#### **DIP** switches

Four DIP switches to select the optimum charging characteristics – this is where charging voltages and times can be configured for wet, gel and AGM batteries according to the manufacturer's specifications. Conditioning / refreshing of "low" batteries is possible, too.



#### Cable organiser

With cable guides ready at hand and all connections on one side, everything can be kept nice and neat.



#### Sleep mode

In sleep mode the charging capacity is cut by half and the ventilator is switched off. This allows for noiseless charging. The reduced power consumption ensures hassle-free operation at campsites with low circuit protection.



#### Clip-on mounts

Individually adjustable clip-on mounts permit adaptation to special installation requirements with perfect results. Additionally, each unit is supplied with a mounting plate, especially helpful for (vertical-) mounting the heavier units.



#### Accessories

Two extras to make the assets of the PerfectCharge automatic battery charger complete: the remote control enhances operating comfort. The temperature sensor is recommended when charging operations have to be carried out in widely varying or extremely high or low ambient temperatures. See further details on page 137.

#### WAECO PerfectCharge IU 152A

IU0U automatic charger 15 A  $\!\!/$  12 volts for mobile use

Ideal for motorhomes, motor and sailing yachts, ambulance and emergency service vehicles



Battery outputs	One plus 1 A output for starter battery
Input voltage range	207 - 253 volts AC / 50 - 60 Hz
End-of-charging voltage	14.4 / 14.8 volts DC
Float charging voltage	13.8 volts DC
Maximum battery capacity	150 Ah
U0 phase limited at	8 h or 16 h
Maximum charging current	15 A
Operating temperature	0°C to +50°C
Dimensions (W x H x D)	175 x 91 x 310 mm
Weight	approx. 3.1 kg
Quality features	Overload and short circuit protection, sleep mode, individually adjustable clip-on mounts, mounting aid with cable organiser, exhaust air adapter
Test mark	CE
Type of protection	Equivalent to IP 21

Multi-stage IUOU curve, optimised for charging wet, gel and AGM batteries

3.16

Prevent battery overcharging due to limited time of the U0 phase (8/16 h)

Quick charging without power fluctuations

Sleep mode

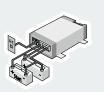
Individually adjustable clip-on mounts

Mounting aid with cable organiser

**Exhaust air adapter** 

Remote control and temperature sensor as accessories

230 V > 12 V



Product	Ref. No.	Ref. No. UK	
PerfectCharge IU152A, 15 A, 12 volts	2222500001	9102500006	
<b>Optional extras</b> Remote control	901-RC		
Temperature sensor	TF-500		

For simultaneous charging of 1 battery + starter battery

#### WAECO PerfectCharge IU 252A / IU 154A

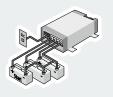
IUOU automatic chargers 25 A / 12 volts or 15 A / 24 volts for mobile use Ideal for motorhomes, motor and sailing yachts, ambulance and emergency service vehicles



	IU 252A	IU 154A
Battery outputs	Two plus one 1 A output for starter battery	
Input voltage range	207 - 253 volts AC / 50 - 60 Hz	
End-of-charging voltage	14.4 / 14.8 volts DC	28.8 / 29.6 volts DC
Float charging voltage	13.8 volts DC	27.6 volts DC
Maximum battery capacity	300 Ah	200 Ah
U0 phase limited at	8 h or 16 h	
Maximum charging current	25 A	15 A
Operating temperature	0°C to +50°C	
Dimensions (W x H x D)	208 x 96 x 332 mm	
Weight	approx. 3.8 kg	
Quality features	as for IU 152A	
Test mark	CE	
Type of protection	Equivalent to IP 21	



230 V > 12 V 230 V > 24 V



Product	Ref. No.	Ref. No. UK
PerfectCharge IU252A, 25 A, 12 volts	2222500002	9102500007
PerfectCharge IU154A, 15 A, 24 volts	2222500003	9102500008
Optional extras		
Remote control	901-RC	
Temperature sensor	TF-500	

For simultaneous charging of 2 batteries + starter battery

#### WAECO PerfectCharge IU 452A / IU 254A / IU 802A / IU 404A

3.16

IUOU automatic charger, 45 A/12 volts or 25 A/24 volts and 80 A/12 volts or 40 A/24 volts for mobile use Ideal for motorhomes, motor and sailing yachts, ambulance and emergency service vehicles



Battery outputs	Three	
Input voltage range	207 - 253 volts AC / 50 - 60 Hz	
End-of-charging voltage	14.4 / 14.8 volts DC	28.8 / 29.6 volts DC
Float charging voltage	13.8 volts DC	27.6 volts DC
Max. battery capacity	500 Ah	300 Ah
U0 phase limited at	8 h or 16 h	
Max. charging current	45 A	25 A
Operating temperature	0°C to +50°C	
Dimensions (W x H x D)	208 x 96 x 418 mm	
Weight	approx. 5.5 kg	
Quality features	Overload and short circuit protect adjustable clip-on mounts, mour exhaust air adapter	
Test marks	CE	
Type of protection	Equivalent to IP 21	

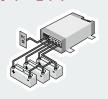
IU 254A

IU 452A



IU 802A IU 404A **Battery outputs** Three Input voltage range 207 - 253 volts AC / 50 - 60 Hz **End-of-charging voltage** 14.4 / 14.8 volts DC 28.8 / 29.6 volts DC Float charging voltage 13.8 volts DC 27.6 volts DC 400 Ah Max. battery capacity 800 Ah U0 phase limited at 8 h or 16 h 80 A 40 A Max. charging current Operating temperature 0°C to +50°C Dimensions (W x H x D) 208 x 96 x 453 mm Weight approx. 6.5 kg **Quality features** see above Test marks Type of protection Equivalent to IP 21

230 V > 12 V 230 V > 24 V



Product	Ref. No.	Ref. No. UK
PerfectCharge IU 452A, 45 A, 12 volts	2222500004	9102500009
PerfectCharge IU 254A, 25 A, 24 volts	2222500005	9102500010
PerfectCharge IU 802A, 25 A, 12 volts	2222500006	9102500016
PerfectCharge IU 404A, 45 A, 24 volts	2222500007	9102500017
Optional extras		
Remote control	901-RC	
Temperature sensor	TF-500	

For simultaneous charging of 3 batteries

Multi-stage IUOU curve, optimised for charging wet, gel and AGM batteries

Prevent battery overcharging due to limited time of the U0 phase (8/16 h)

Quick charging without power fluctuations

Sleep mode

Individually adjustable clip-on mounts

Mounting aid with cable organiser

**Exhaust air adapter** 

Remote control and temperature sensor as accessories



#### **WAECO PerfectCharge Accessories**

Remote control for IUOU automatic chargers of series IU152A to IU802A



Dimensions (W x D x H)	65 x 110 x 25 mm (22 mm built-in depth)
Quality features	LED for status indication, ON/OFF switch for sleep mode
Scope of delivery	Connection cable, approx. 5 m
Product	Ref. No.
Remote control	901-RC

Temperature sensor with 5 m supply cable



The IUOU chargers of series IU 152A to IU 802A can be equipped with a temperature sensor available as optional extra. The temperature sensor adjusts the charging voltage to the current battery temperature. This ensures a better charge at cold temperatures and prevents battery gassing at high temperatures

Product	Ref. No.
Temperature sensor	TF-500

3.16

## IUOU charging technology at entry-level prices

Compact units for fast and gentle charging

Great performance, great price. The PerfectCharge "Compact class" offers all the benefits of IUOU charging technology. This tried and tested device was designed for charging leisure batteries up to 100 Ah.

Ideal, for example, for mover batteries. With its large input voltage range, the charger compensates for power fluctuations. Advanced switch-mode design ensures high energy efficiency.

WAECO IUOU automatic chargers: perfect technology for charging leisure batteries up to 100 Ah









3.16

#### WAECO PerfectCharge IU 812

IUOU automatic charger, 12 volts
Optimal charging technology for 12-volt wet, gel and AGM batteries



Input voltage	230 volts AC
Input voltage range	180 to 253 volts AC / 50 to 60 Hz
Nominal battery voltage	12 volts DC
End-of-charging voltage	14.4 volts DC
Float charging voltage	13.6 volts DC
Maximum battery capacity	100 Ah
Charging curve	IUOU with limited IUO phase
Maximum charging current	8 A
Operating temperature	0°C to +50°C
Dimensions (W x H x D)	120 x 70 x 200 mm
Weight	approx. 0.9 kg
Quality features	Overload and short-circuit protection
Test mark	CE

Modified IUOU curve, optimised for charging gel, wet and AGM batteries

Prevents battery overcharging due to limited time of the IUO phase

Quick charging without power fluctuations

Can also be used as mains adapter

PerfectCharge IU812, 8 A, 12 volts 808-012/1

## **Chargers for starter batteries**

"Portable" power technology from WAECO - light, compact and functional

Here is professional help for the starter battery of your motorhome or towing vehicle. WAECO PerfectCharge battery chargers offer a decisive advantage over conventional chargers: the IU charging characteristics. The battery is initially charged at a constant current and subsequently at a constant voltage. The IU8 and IU12 models give your battery an additional float charge, which qualifies them as IU0U

chargers. This charging process is ideal for commonly used wet lead batteries as well as for gel and AGM batteries.

The highly functional portable chargers come in a high-quality aluminium/plastic cabinet. Available in three nominal charging current ratings, 6 A, 8 A and 12 A. Indispensable on the move and a must-have in every garage.



A firm hold on charging technology: WAECO PerfectCharge automatic chargers feature an ergonomically shaped carrying handle and are light weight for convenient handling.

Advanced WAECO design, highly functional down to the last detail: neat cable management instead of tangled cables, and a "garage" for battery clamps.

#### WAECO PerfectCharge IU 6, IU 8, IU 12

IU or IU0U automatic chargers







#### Features & functions

- > Realistic charging current specifications
- High efficiency (up to 85%) with advanced switch-mode technology
- > Float charging after charge stop (IU6: automatic charge stop)
- IU charging characteristics, 3-step (IU 6) or 4-step (IU 8, IU 12)
- Steps: 1. Battery check
  - 2. I-phase
  - 3. U-phase
  - 4. Float charging (IU8 and IU12)
- Safety circuits (protection against overload overheat, short circuit, reverse poling)
- Automatic battery check (full or deep-discharged batteries won't be charged)
- › Advanced, functional WAECO design with cable management
- $\verb| High-grade| finish in aluminium/plastic| \\$
- > Especially handy and lightweight

	Suitable for wet, g
protection against overload,	and AGM batterie
circuit reverse nolina)	

Advanced, lightweight and efficient technology

3.16

Ergonomically shaped carrying handle

Neat cable management, no tangled cables

	IU 6	IU 8	IU 12
Input voltage range	207 to 253 volts AC	207 to 253 volts AC	207 to 253 volts AC
Max. input current	1 A	1.5 A	2 A
Efficiency	up to 80%	up to 85%	up to 85%
No-load power consumption	6 watts	10 watts	10 watts
Nominal battery voltage	12 volts DC	12 volts DC	12 volts DC
Nominal charging current	6 A	8 A	12 A
Charging characteristics	IU-autom., 3-steps	IU0U-autom., 4-steps	IU0U-autom., 4-steps
Ambient temperature	0°C to +40°C	0°C to +40°C	0°C to +40°C
Dimensions (W x H x D) mm	155 x 148 x 198	155 x 148 x 228	155 x 148 x 228
Weight	1.53 kg	1.92 kg	1.92 kg

Product	Ref. No.
PerfectCharge IU 6, 6 A	MBC-IU6
PerfectCharge IU 8, 8 A	MBC-IU8
PerfectCharge IU 12, 12 A	MBC-IU12

## **WAECO** SinePower / PerfectPower / PocketPower







## Inverters from XS to XXL

## Mobile power sockets

Whether it's for a car, motorhome or a boat – it makes sense to have 230 volts on board your leisure vehicle.

After all, enjoying your holiday means being able to use

the electrical gadgets you are used to. The problem is they work on 230 volt sockets. Here the vehicle battery or leisure battery can be the power source for the on board system.

How do you turn 12 or 24 volts direct current into 230 volt alternating current? Quite simply: **by using a WAECO** 

**inverter.** The comprehensive range of inverters has been tailored to suit a variety of applications. It accounts for all your needs – if you just want a reasonably priced compact unit to run your laptop or if you are often on the road and would like to run your microwave or espresso machine using an inverter. All units feature outstanding quality and a contemporary, user-friendly design.

### Inverter or sine wave inverter?

The right inverter for you depends on the type and power rating of the appliance to be connected. The low-priced inverters from the WAECO PerfectPower product range provide modified output voltage. This is perfectly adequate for all appliances with a wide input voltage range (hairdryers, vacuum cleaners).

**Sensitive high-tech appliances** with special start-up characteristics, e.g. audio/video devices, require a perfectly stable voltage supply. Fluctuations may cause failure or even damage them. You'll always be on the safe side with the sine wave inverters from the **WAECO SinePower** product range, as they supply stable 230 volt input voltage just like from a home power socket.

Modified or pure sine wave voltage supply is also provided by the small **PocketPower smart inverters,** designed for mobile use of laptops and the like

Basically, the most demanding electrical appliance determines the choice of inverter. A single appliance on board requiring a pure sine wave voltage is reason enough for you to opt for a sine wave inverter. You should also consider the starting current of the devices. Compressor refrigerators, for example, can consume up to ten times more than their nominal power consumption.







Most frequent applications include: charging mobile phone batteries, cameras, torch lights, power tools, satellite aerials, DVD players, TV sets ...

## Minimal power requirements for some electrical appliances

Device	Power rating	Quality of the output voltage
Coffee maker (filter)	800 – 1500 watts	modified sine wave voltage
Coffee maker (pads)	1200 – 1600 watts	pure sine wave voltage
Espresso machine	1200 – 1600 watts	pure sine wave voltage
Microwave oven	1000 - 1600 watts	modified sine wave voltage
Toaster	1000 – 1500 watts	modified sine wave voltage
Electric kettle	1000 – 1500 watts	modified sine wave voltage
Reading lamp	50 – 100 watts	modified sine wave voltage
Energy-saving bulb	10 – 20 watts	pure sine wave voltage
Fluorescent tube	50 – 100 watts	pure sine wave voltage
Audio/video device	100 – 200 watts	pure sine wave voltage
Laptop computer	100 – 200 watts	modified sine wave voltage
Power drill / circular saw	500 – 1500 watts	modified sine wave voltage
Vacuum cleaner	1000 – 1600 watts	modified sine wave voltage
Electrical toothbrush	50 watts	pure sine wave voltage

#### Example:

- > Largest appliance on board is a toaster with 1400 watts
- The technically most demanding appliance is an electric toothbrush with 50 watt output

#### Our recommendation:

A sine wave inverter with at least 1400 watts:

**WAECO SinePower MSP 1512** 

#### **Alternatively:**

**WAECO PerfectPower PP 2002** for the toaster and an additional sine wave inverter **SinePower MSP 162** for the toothbrush

## Pure or modified sine wave voltage?

#### Pure sine wave voltage

The voltage is precisely controlled by a microprocessor.

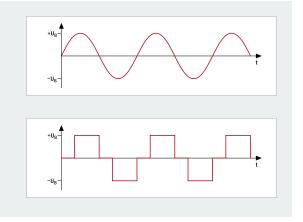
The result: a clean sine wave voltage, like that from a home power socket

> WAECO SinePower sine wave inverters (p. 142 - 147)

#### Modified sine wave voltage

The voltage produces a stepped curve simulating a sine wave. The result: an output voltage of stable amplitude and frequency

> WAECO PerfectPower inverters (p. 148 - 149)



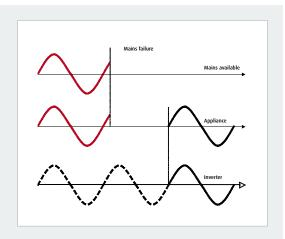
## What are the advantages of a mains priority circuit with voltage synchronisation?

All larger inverters in the PerfectPower and SinePower series feature an integrated mains priority circuit. This automatically gives priority to mains power as soon as it is available. Consequently, the inverter is switched off and the battery saved as soon as your boat or motorhome has access to an external mains supply.

#### Mains priority circuit with voltage synchronisation

All high-performance inverters of the WAECO SinePower series have been equipped with this technical highlight. Here's why it makes sense. Many 230-volt appliances depend on an uninterrupted power supply. Moreover, it is vital to ensure a "smooth" voltage switch-over, which is exactly what the MSP 702 to 2524 sine wave inverters provide. In these units the inverter voltage is synchronised to match the mains voltage, and the switchover takes place in a fraction of a second.

Only this integrated solution – the combination of inverter and mains priority circuit – permits a smooth switch-over and provides optimum protection for electrical appliances.



## Sine wave inverters, 700 watts and above

High-performance inverters with pure sine wave voltage

Prize-winning prior to market launch, it hardly comes as a surprise that the SinePower inverter series has been able to convince the most demanding jurors. The units with continuous power ratings of 700 watts and more clearly come up to **professional standards.** Delivering pure sine wave voltage, they are the best possible choice for highly sensitive and powerful electrical appliances. They meet industry standards and combine ultimate user comfort with

invaluable technical features. The **mains supply priority circuit with voltage synchronisation**, for example, switches to the mains power as soon as it is available and ensures uninterrupted voltage supply to the connected appliances with a smooth switch-over. Or the automatic activation of the "sleep mode" when no 230 volt appliances are being operated – saving energy and reducing the strain on the on-board battery!





### **Display**

A particularly well-designed detail including the main switch (ON/OFF/remote) and three LEDs to indicate the charging level, power output and input voltage range. The display is integrated in the unit at a 45° angle so that it can easily be checked from various positions.



#### Sleep mode

When no 230 volt appliance is operated the sine wave inverter automatically turns to sleep mode to reduce the strain on the vehicle battery.



#### Cable organiser

With cable guides ready at hand and all connections on one side, everything can be kept nice and neat.



#### **DIP** switches

Using the DIP switches you can activate the power-save mode and set the desired output rating. When a connected appliance requires an output higher than the set value, the inverter will run in normal mode. When the output is lower than the one set it will run in the power-save mode.



#### Clip-on mounts

Individually adjustable clip-on mounts permit adaptation to special installation requirements with perfect results. Additionally, each unit is supplied with a mounting plate, especially helpful for (vertical-) mounting the heavier units.



#### Accessories

Two remote control models make the assets of the SinePower sine wave inverters complete. You can choose the inexpensive standard model or opt for the high-end version, either is suitable for switchboard mounting.

### WAECO SinePower MSP 702 / MSP 704 / MSP 1012 / MSP 1024 / MSP 1512 / MSP 1524

Sine wave inverters 700 / 1000 / 1500 watts

Turn 12 or 24 volts battery voltage into pure 230 volts AC







	MSP 702 / MSP 704	MSP 1012 / MSP 1024	MSP 1512/MSP 1524
Input voltage	12 volts DC (10.5 – 15 volts) or 24 volts DC (21 – 30 volts)		
Output voltage/curve	230 volts AC/pure sine wave $\sim$		
Output frequency	50 Hz		
Sleep mode current input	0.25 / 0.15 A	0.25 / 0.15 A	0.28 / 0.15 A
No-load current input	1.2 / 0.6 A	1.25 / 0.65 A	1.4 / 0.7 A
Continuous power	700 watts	1000 watts	1500 watts
Peak power	1400 watts	2000 watts	3000 watts
Efficiency up to	90%/92%	90%/93%	90%/93%
Dimensions (W x H x D mm)	190 x 90 x 380	225 x 117 x 435	225 x 117 x 465
Weight	approx. 5.5 kg	7.6 kg	8.4 kg
Quality features	Integrated mains priority circuit with voltage synchronisation, over-voltage and low-voltage cut-off, overload and short circuit protection, outputs for remote control and external ON/OFF switch, adapter for heat dissipation hose, IEC socket/plug, individually adjustable clip-on mounts, cable organiser and mounting plate, three-colour LED for status indication, microprocessor-controlled output voltage, sleep-mode function, AC connection cable with earthed safety plug, AC connection cable with earthed safety socket		
Test marks	Certified to ECE-R10, CE		
Type of protection	Equivalent to IP 21		

Product	Ref. No.	Ref. No. UK
SinePower MSP 702, 700 watts, 12 volts	MSP700-012	9102600020
SinePower MSP 704, 700 watts, 24 volts	MSP700-024	9102600021
SinePower MSP 1012, 1000 watts, 12 volts	MSP1000-012	9102600008
SinePower MSP 1024, 1000 watts, 24 volts	MSP1000-024	9102600009
SinePower MSP 1512, 1500 watts, 12 volts	MSP1500-012	9102600010
SinePower MSP 1524, 1500 watts, 24 volts	MSP1500-024	9102600011
<b>Optional extras</b> DC connection cable for MSP 702 / 704, 25 mm², 1.5 m	9102700001	
DC connection cable for MSP 1012 / 1024 and MSP 1512 / 1524, 35 mm², 1.5 m	9102700002	

Microprocessorcontrolled electronics for pure sine wave voltage

3.30

Integrated mains priority circuit with voltage synchronisation

Overload and short circuit protection

R\$232 output for remote control or computer and output for connection of an external switch

Individually adjustable clip-on mounts







#### WAECO SinePower MSP 2012 / MSP 2024 / MSP 2512 / MSP 2524

Sine wave inverters 2000 watts / 2500 watts

Turn 12 or 24 volts battery voltage into pure 230 volts AC



	MSP2012/MSP2024	MSP2512/MSP2524
Input voltage	12 volts DC (10.5 to 15 volts) or 24 volts DC (21 to 30 volts)	
Output voltage / curve	230 volts AC/pure sine wave $\sim$	
Output frequency	50 Hz	
Sleep mode current input	0.6/0.3 A	0.6 / 0.35 A
No-load current input	2.3 / 1.1 A	2.4/1.5 A
Continuous power	2000 watts	2500 watts
Peak power	4000 watts	5000 watts
Efficiency up to	90%/93%	90%/93%
Dimensions (W x H x D mm)	349 x 116 x 516	349 x 116 x 546
Weight	approx. 15.5 kg	16.9 kg
Quality features	Integrated mains priority circuit with voltage synchronisation, over-voltage and low-voltage cut-off, overload and short circuit protection, outputs for remote control and external ON/OFF switch, adapter for heat dissipation hose, IEC socket/plug, individually adjustable clip-on mounts, cable organiser and mounting plate, three-colour LED for status indication, microprocessor-controlled output voltage, sleep-mode function, AC connection cable with earthed safety plug, AC connection cable with earthed safety socket	
Test marks	Certified to ECE-R10, CE	
Type of protection	Equivalent to IP-21	

Product	Ref. No.	Ref. No. UK
SinePower MSP 2012, 2000 watts, 12 volts	MSP2000-012	9102600014
SinePower MSP 2024, 2000 watts, 24 volts	MSP2000-024	9102600015
SinePower MSP 2512, 2500 watts, 12 volts	MSP2500-012	9102600016
SinePower MSP 2524, 2500 watts, 24 volts	MSP2500-024	9102600017
Optional extras		
DC connection cable for MSP 2012 / 2024, 50 mm <sup>2</sup> , 1.0 m	9102700003	
DC connection cable for MSP 2512 / 2524, 70 mm <sup>2</sup> , 1.0 m	9102700004	

Microprocessorcontrolled electronics for pure sine wave voltage

3.30

Integrated mains priority circuit with voltage synchronisation

Overload and short circuit protection

RS232 output for remote control or computer and output for connection of an external switch

Individually adjustable clip-on mounts



#### **WAECO SinePower Accessories**

Remote controls for sine wave inverters



	MCR-7 (MSP 702 to MSP 2524)	MCR-9 (MSP 162 to MSP 2524)
Dimensions	130 x 120 x 25 mm (W x H x D)	58 x 72 x 28 mm (W x H x D)
Weioght	400 g	40 g
Cable length	7.5 m	7.5 m
Quality features	Low-voltage, over-voltage, overheat and overload indicated by red LEDs, stand-by and power on indicated by green LEDs	Power on indicated by red LED

Product	Ref. No.	
Comfort remote control	MCR-7	
Standard remote control	MCR-9	

Two models to choose from

3.30

Both remote controls are suitable for switchboard mounting

# **WAECO** SinePower



# Sine wave inverters up to 350 watts

# Pure sine wave voltage for sensitive appliances

Even the "smaller" SinePower sine wave inverters with 150 and 350 watts feature the distinctive design of WAECO electronics. They turn 12- or 24-volt battery power into pure 230 volt AC, just like the power from your domestic source. This makes them ideal for electrical appliances that are sensitive to fluctuations in the on-board power

supply. Convenient details include adjustable mounts, an output for connecting a remote control and an external ON / OFF switch.



A "garage" for 12 or 24 volt plugs (MSP 162 and MSP 164 models)



Back with output for remote control



Display with main switch and LEDs



Individually adjustable clip-on mounts

#### WAECO SinePower MSP 162 / MSP 164 / MSP 352 / MSP 354

Sine wave inverters 150/350 watts

Turn 12 or 24 volts battery voltage into pure 230 volts AC





	MSP 162 / MSP 164	MSP 352 / MSP 354	
Input voltage	12 volts DC (11 - 15 volts) o	r 24 volts DC (22 – 30 volts)	
Output voltage / curve	230 volts AC/pure sine wav	$_{ m e}\sim$	
Output frequency	50 Hz		
No-load current input	12 volts: 1.2 A, 24 volts: 0.6	A	
Continuous power	150 watts	350 watts	
Peak power	300 watts	700 watts	
Efficiency	Up to 90%		
Dimensions (W x H x W)	157 x 64 x 243 mm		
Weight	approx. 2 kg	approx. 2.2 kg	
Quality features	Overload and short circuit protection, over-voltage and low-voltage cut-off, reverse pole protection by fuse, can be switched on or off by external switch, output for remote control, MSP162/MSP164 with 12- or 24-volt cigarette lighter plug		
Test marks	Certified to ECE-R10, CE	Certified to ECE-R10, CE	
Type of protection	Equivalent to IP 21		

Microprocessorcontrolled electronics for pure sine wave voltage

3.30

Overload and short circuit protection

Can be switched on or off by external switch

Individually adjustable clip-on mounts

Output for remote control





Product	Ref. No.	Ref. No. UK
SinePower MSP 162, 150 watts, 12 volts	MSP160-012	9102600012
SinePower MSP 164, 150 watts, 24 volts	MSP160-024	9102600013
SinePower MSP 352, 350 watts, 12 volts	MSP350-012	9102600018
SinePower MSP 354, 350 watts, 24 volts	MSP350-024	9102600019
<b>Optional extras</b> Standard remote control	MCR-9	

# Inverters with modified sine wave voltage

# 230 volts for many commonly used appliances

High product quality, a distinctive look, top technology, numerous comfort features: the WAECO PerfectPower series inverters provide everything a premium appliance should. The units up to 550 watts are particularly light and compact. They turn 12 or 24 volt battery voltage into a sine-wave-like 230-volt alternating voltage, which is fully adequate for a multitude of applications. This inverter

generation demonstrates great potential. Take installation for instance, adjustable clip-on mounts allow for perfect adaptation to individual needs. For those looking for extra comfort and prefer activating their inverter from the dashboard, there is an additional outlet for an external switch.

PP 602 / PP 604

3.18

#### WAECO PerfectPower PP 152 / PP 154 / PP 402 / PP 404 / PP 602 / PP 604

Input voltage

Inverters 150 / 350 / 550 watts Turn 12 or 24 volts battery voltage into 230 volts AC



Output voltage/curve	230 volts AC/modified sine wave $\frac{\Gamma}{\Gamma}$		
Output frequency	50 Hz		
No-load current input	0.25 A	0.25 A	0.25 A
Continuous power	150 watts	350 watts	550 watts
Peak power	350 watts	700 watts	1100 watts
Cooling	Built-in fan		
Efficiency	Up to 90%	Up to 90%	Up to 90%
Dimensions (W x H x D)	129 x 71 x 177 mm	129 x 71 x 192 mm	129 x 71 x 237 mm
Weight	approx. 0.84 kg	approx. 0.99 kg	approx. 1.4 kg
Quality features	Overload and short circuit protection, over-voltage and low-voltage cut-off, reverse pole protection by fuse, overheat cut-off, units can be switched on or off by external switch, individually adjustable clip-on mounts, PP152/PP154 with cigarette lighter plug		
Test marks	Certified to ECE-R10, CE		
Type of protection	Equivalent to IP 21		

PP 152 / PP 154

PP 402 / PP 404

12 volts DC (11 - 15 volts) or 24 volts DC (22 - 30 volts)

Also suitable for appliances with PFC control

High peak output

Reverse pole protection by exchangeable fuse

Individually adjustable clip-on mounts

Can be switched on or off by external switch

PP 152/PP 154 with cigarette lighter plug









Back: ON / OFF switch and outlet Front: Earthed safety socket and LEDs for an external ON / OFF switch

Mounting aid: Individually adjustable

Product	Ref. No.	Ref. No. UK
PerfectPower PP 152, 150 watts, 12 volts	PP152	PP152/UK
PerfectPower PP 154, 150 watts, 24 volts	PP154	PP154/UK
PerfectPower PP 402, 350 watts, 12 volts	PP402	PP402/UK
PerfectPower PP 404, 350 watts, 24 volts	PP404	PP404/UK
PerfectPower PP 602, 550 watts, 12 volts	PP602	PP602/UK
PerfectPower PP 604, 550 watts, 24 volts	PP604	PP604/UK

# **High-performance inverters**

# Modified sine wave voltage for powerful 230-volt appliances

Microwave ovens, toasters and vacuum cleaners are real "power burners", yet convenient to have on board. Operation is no problem either with a high-performance inverter from the new PerfectPower series described above. The 1000- or 2000-watt models generate a sinewave-like 230-volt alternating voltage for particularly powerful appliances. User benefits add up to an all-round treat including perfect design, premium quality, and a variety of technical extras for enhanced comfort.

Just take the **mains priority circuit**, designed to switch over to mains power as soon as it is available. Or the softstart function, which ensures gentle starting even for powerful appliances. Cable organisers, exhaust air adapter, outputs for remote control and external ON / OFF switch, adjustable mounts, mounting plate - the PerfectPower high-performance inverters leave nothing

> integrated mains priority

to be desired!

#### WAECO PerfectPower PP 1002 / PP 1004 / PP 2002 / PP 2004

High-performance inverters with integrated mains priority circuit, 1000 / 2000 watts Turn 12 or 24 volts battery voltage into 230 volts AC







	PP 1002 / PP 1004	PP 2002 / PP 2004	
Input voltage	12 volts DC (11 to 15 volts) o	12 volts DC (11 to 15 volts) or 24 volts DC (22 to 30 volts)	
Output voltage / curve	230 volts AC/modified sine	wave $\sqrt{\Gamma}$	
Output frequency	50 Hz		
No-load current input	< 0.8 A	< 1.5 A	
Continuous power	1000 watts	2000 watts	
Peak power	2000 watts	4000 watts	
Cooling	Built-in fan	Built-in fan	
Efficiency	Up to 85%	Up to 85%	
Mains priority	Integrated	Integrated	
Mains input voltage	230 volts AC / 10 A	230 volts AC / 10 A	
Dimensions (W x H x D)	176 x 95 x 338 mm	176 x 95 x 443 mm	
Weight	approx. 3.5 kg	approx. 5 kg	
Quality features	Mains priority circuit, overload and short circuit protection, outputs for remote control and external ON / OFF switch, individually adjustable clip-on mounts, cable organiser and mounting plate, AC connection cable with earthed safety plug		
Test marks	Certified to ECE-R10, CE		
Type of protection	Equivalent to IP 21		







Nice and neat: all cables on the back

Product	Ref. No.	Ref. No. UK
PerfectPower PP 1002, 1000 watts, 12 volts	PP1002	9102600003
PerfectPower PP 1004, 1000 watts, 24 volts	PP1004	9102600004
PerfectPower PP 2002, 2000 watts, 12 volts	PP2002	9102600005
PerfectPower PP 2004, 2000 watts, 24 volts	PP2004	9102600006
Optional extras		
DC connection cable for PP 1002 / 1004, 35 mm <sup>2</sup> , 1.5 m	9102700005	
DC connection cable for PP 2002 / 2004, 50 mm², 1.0 m	9102700006	
Standard remote control	MCR-9	

3.18

With integrated mains priority circuit

High peak output for especially powerful appliances

Overload and short circuit protection

Can be switched on or off by external switch

> **Output for remote** control

Individually adjustable clip-on mounts

# **WAECO** PocketPower SI / TSI





# Inverters in pocket-size format

Mobile power for notebooks and more

Sales representatives, craftsmen, technical service crews – more and more business travellers depend on their laptops. Mobile computers work on limited battery power. So they are likely to let you down when you need them most. Connected in the line between the laptop and the cigarette lighter, PocketPower smart inverters put you on the safe side. The compact units take power from the 12-volt car battery to ensure hassle-free operation of your mobile computer by keeping its battery fully

charged all the time. The inexpensive **PocketPower SI 102** generates a sine-wave-like 230-volt alternating voltage, which is perfectly adequate for many applications. The **PocketPower TSI 102** is the best choice to ensure the safe and smooth operation of highly sensitive electrical appliances: its pure sine wave voltage, earthed safety socket and other comfort features place this product in a class of its own.

#### Handy, convenient, one-of-a-kind!

It's unique in the market: the PocketPower TSI 102 is the first smart inverter that delivers a pure sine wave voltage and features an earthed safety socket. Treating yourself to this kind of "everyday luxury" means providing connected appliances with the best possible choice – and yourself, too ...



#### **WAECO PocketPower SI 102**

Smart inverter for mobile use

Turns 12 volts battery voltage into 230 volts AC



#### Features & functions

- > Lightweight, small, handy
- > For operation of laptops and other low-power appliances
- > Low-voltage and over-voltage cut-off
- > Overload and short-circuit protection
- > With USB charging port
- › Mounting bracket
- > Euro socket

Nominal input voltage	12 volts DC (11 – 15 volts)
Output voltage/curve	230 volts AC/modified sine wave ~~
Output voltage USB	5 volts / 0.5 A
Output frequency	50 Hz
No-load current input	< 0,4 A
Continuous power	100 watts
Peak power	200 watts
Low-voltage cut-off	10.8 volts
Cooling	Built-in fan
Energy efficiency	Up to 90%
Dimensions (W x H x D)	67 x 43 x 125 mm
Weight	282 g
Test mark	Certified to ECE-R10, CE

#### Ideal for mobile operation of laptops

3.29

#### Lightweight and compact

#### Smart features – small price!

#### Cigarette lighter connection

#### **USB** charging port

#### **LED** status indication

#### Attention! Not suitable for use in the UK

Product	Ref. No.
PocketPower SI 102, 100 watts, 12 volts	2222600001

#### **WAECO PocketPower TSI 102**

Smart inverter for mobile use

Turns 12 volts battery voltage into 230 volts AC



#### **Features & functions**

- > Pure sine wave output voltage
- > For operation of laptops and other low-power appliances
- > Low-voltage and over-voltage cut-off
- Overload and short-circuit protection
- > With USB charging port
- › Mounting bracket
- > Earthed safety socket

Nominal input voltage	12 volts DC (11 - 15 volts)
Output voltage/curve	230 volts AC/pure sine wave $\sim$
Output voltage USB	5 volts, 0.5 A
Output frequency	50 Hz
No-load current input	< 0.8 A
Continuous power	120 watts
Peak power	200 watts
Low-voltage cut-off	10.8 volts
Cooling	Built-in fan
Energy efficiency	Up to 90%
Dimensions (W x H x D)	92 x 64 x 180 mm
Weight	650 g
Test mark	Certified to ECE-R10, CE

#### Ideal for mobile operation of laptop computers

3.29

#### Pure sine wave voltage

#### **Earthed safety socket**

Cigarette lighter connection

#### **USB** charging port

#### LED status indication

#### Attention! Not suitable for use in the UK

Product	Ref. No.
PocketPower TSI 102, 120 watts, 12 volts	2222600002

# **WAECO** PerfectPower



# Voltage converters for universal use

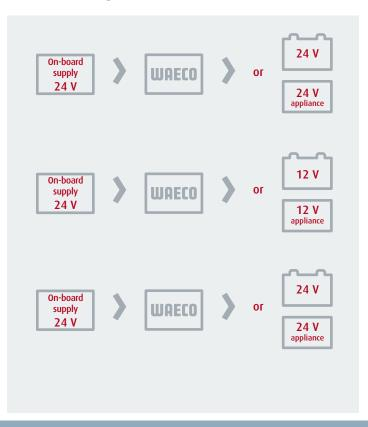
The perfect link between vehicle battery and appliance

They combine what was never intended to be combined. If the 12-volt navigation system is powered by the 24-volt on-board battery and the 24-volt fleet management computer easily copes with a 12-volt supply, there's bound to be a PerfectPower voltage converter somewhere along the line.

In these units, the input voltage is electrically isolated from the output voltage to compensate for under- and over-voltage on the input side.

Due to this feature, the voltage converters meet the highest demands for **voltage stability** and **operating safety.** This makes them ideal for sensitive appliances or use in safety-conscious areas, e.g. hazardous goods transport.

PerfectPower voltage converters have an electronically regulated output voltage, to which they owe their **extra function as a high-quality IU charger.** Moreover, several converters **can be used in parallel.** 



#### WAECO PerfectPower DCDC 10 / DCDC 20 / DCDC 40

Voltage converters 10, 20 or 40 A



- > High energy efficiency
- > Electrically isolated output voltage
- › Clean output voltage
- > Parallel operation possible
- → IU battery charging curve
- > Additional ON / OFF input
- $\verb| > Stabilises the battery/generator voltage \\$
- > Stabilises the on-board power supply during engine start
- > EMC optimised for the automotive industry

	DCDC 10	DCDC 20
Nominal input voltage	12 volts DC	12 volts DC
Input voltage range	8 to 16 volts DC	8 to 16 volts DC
Output current	10 A	20 A
Output voltage	27.6 ± 0.1 volts	27.6 ± 0.1 volts
Energy efficiency	87%	87%
Ripple & Noise	40 mA	40 mA
Dimensions (W x H x D)	115 x 70 x 155 mm	115 x 70 x 240 mm
Weight	1.2 kg	1.9 kg
Test mark	e-approved to Automotive EMC Directive	

Product	Ref. No.
PerfectPower DCDC 10, 10 A, 12 volts » 24 volts	DC1224-10
PerfectPower DCDC 20, 20 A, 12 volts » 24 volts	DC1224-20



DCDC 10



	DCDC 10
Nominal input voltage	24 volts DC
Input voltage range	20 to 32 volts DC
Output current	10 A
Output voltage	27.6 ± 0.1 volts
Energy efficiency	87%
Ripple & Noise	40 mA
Dimensions (W x H x D)	115 x 70 x 140 mm
Weight	1.0 kg
Test mark	e-approved to Automotive EMC Directive

Product	Ref. No.
PerfectPower DCDC 10, 10 A, 24 volts » 24 volts	DC2424-10

	DCDC 20	DCDC 40
Nominal input voltage	24 volts DC	24 volts DC
Input voltage range	20 to 32 volts DC	20 to 32 volts DC
Output current	20 A	40 A
Output voltage	13.8 ± 0.1 volts	13.8 ± 0.1 volts
Energy efficiency	87%	87%
Ripple & Noise	20 mA	20 mA
Dimensions (W x H x D)	115 x 70 x 155 mm	115 x 70 x 240 mm
Weight	1.2 kg	1.9 kg
Test mark	e-approved to Automotive EMC Directive	

Product	Ref. No.
PerfectPower DCDC 20, 20 A, 24 volts » 12 volts	DC2412-20
PerfectPower DCDC 40, 40 A, 24 volts » 12 volts	DC2412-40

Ideal for sensitive appliances

3.18

Can also be used as battery chargers

To increase capacity, several converters can be used in parallel

Ideal for larger motorhomes with 12- or 24-volt starter battery and 12- or 24-volt leisure battery









# Sights set on reversing safely

# The new safety solutions from WAECO

Damage to a caravan causes stress, and happens quickly. Tight parking spaces, obscured driveways, obstacles when reversing: the risk of a "taking a knock" is – literally – lurking everywhere.

That's when things get expensive – especially when third party claims are involved. With a PerfectView reversing video system from WAECO, you will be spared that kind of unwelcome holiday souvenir. The investment costs will seem negligible the first time damages are avoided.

Right in time for the 2010 holiday season, we are presenting a completely new range of reversing video systems which have been specially geared for use in recreational vehicles. In essence, it consists of two high-quality LCD monitors and three compact colour cameras which can be combined with each other any way you like. This results in six different systems which will measure up to all (comfort) expectations.

Those who want only the very best for themselves and their vehicle will want to complement their PerfectView reversing video system with the MagicWatch MWE850RV parking aid. It gives an acoustic warning and ensures that the person steering the vehicle will notice even the most difficult-to-see obstacles. An optimum combination of active and passive safety when manoeuvring!

#### Entry-level reverse vision

Elegant colour camera in silver or white. Also featuring the 5" or the large 7" monitor. Two impressive basic solutions at an attractive price.

#### **WAECO** PerfectView

#### ... and for pros

The compact shutter camera sees more than the others: its wide 145° picture angle even detects peripheral obstacles. Two system versions with a 5" or 7" monitor.

#### Pages 160 - 163



PerfectView RVS 550

PerfectView RVS 750



PerfectView RVS 580

PerfectView RVS 780

# For optimal close-range and distance vision

Two systems with the unique colour twin camera with a motoroperated shutter. The camera is equipped with a wide-range and a telescopic lens and therefore allows both excellent close-range and distance vision.

# Reversing video + parking aid

All six PerfectView reversing video systems can be combined with the tried-and-tested parking aid WAECO MagicWatch MWE850 RV. It is also compatible with the PerfectView cameras, which enhance existing navigation systems with a reversing video function.

#### **WAECO** PerfectView

Pages 164 - 165 WAECO MagicWatch

Pages 166 - 167



PerfectView RVS 590 Test winner!

PerfectView RVS 790



MagicWatch MWE850RV

# Compatible with navigation systems

Pages 168 - 169

All three WAECO PerfectView cameras supplement existing navigation systems with a reversing video system.

# **WAECO** PerfectView



PerfectView CAM 50NAV



PerfectView CAM 80 NAV



PerfectView CAM 33NAV



# **Optimum picture in two formats**

# The new WAECO PerfectView monitors

The two flat-screen 5" and 7" monitors differ only in their size, and are otherwise equipped with the same performance features. LCD technology and LED backlighting ensure a premium picture display. Large, easily to reach pushbuttons make operation very convenient. Particularly practical: when required, the monitors can be removed without the cabling to protect them from theft.

- | Removeable monitor
- | LED background illumination
- | Optimum picture quality even at low temperatures
- | Two camera inputs with signal detection
- Real-view or mirrored picture function via monitor
- | Picture settings can be saved for each camera input
- | USB-battery output
- For 12-volt to 30-volt operating voltage



Easylink monitor mount: the monitor can be easily removed and attached again.



Lockable plug-in connector – IP 67 compliant



USB-battery output: for charging e.g. MP3 players, battery chargers.



Backlit keyboard

#### In focus: the new WAECO PerfectView cameras

We know from experience how different the expectations made of a reversing video system are in the recreational sector. That's why we have completely overhauled the PerfectView camera range and adapted them perfectly to both monitors. Two brand new cameras and the tried-and tested twin camera CAM 33C1 ensure that no user wish goes unfulfilled.



#### WAECO PerfectView CAM 50C

#### Compact extra-slim colour camera

With its slim design, this new colour camera suits modern vehicle models particularly well. Also available in white, so that it can be installed on white vehicles and still remain virtually "invisible".



#### **WAECO PerfectView CAM 80C**

#### Smallest shutter camera with a 145° picture angle

As well as being one of the smallest cameras on the market, it is most certainly the smallest shutter camera with an extra wide picture angle of 145°. The motor-operated shutter protects the new CAM 80C's lens from dirt.



#### WAECO PerfectView CAM 33C1

#### Colour twin camera for optimum close and long range vision

The tried-and-tested twin camera for perfect long and close range vision also features a shutter and is equipped with two camera lenses. Apart from surveying the area immediately behind the vehicle, this camera also provides long-distance vision far beyond the vehicle.

### Ready for use anytime: three cameras which won't miss a thing

The new WAECO PerfectView camera feature a **temperature-controlled heater**, which works independently of the system's operating status. The outcome: even after cold nights or on icy winter days the cameras are ready to start shooting right after being switched on – no need for time-consuming warm up. Another weather-specific advantage: **waterproof housing**, **IP 68 compliant**, ensures that rain, moisture or damp won't affect the high-quality units.

# **WAECO** PerfectView RVS





# Reversing safety at entry-level prices

Basic solutions with a colour camera

The reversing video systems **WAECO PerfectView RVS 550** and **RVS 750** are equipped with the new colour camera CAM 50C. This features an especially slim design which harmonises well with modern vehicle models. There is a version available in white for the owners of white motorhomes or caravans, which blends in perfectly with these vehicles' appearance.

The RVS 550, equipped with a compact 5" LCD monitor, is the best value system in the PerfectView range. If you have enough room on board, then choose the RVS 750 with the large 7" monitor. Both systems feature **easy installation** thanks to plug-in connections. And the monitors can be removed without cabling to protect them from theft.



Stainless steel mount with concealed cable organisers



Blends in perfectly with the vehicle's appearance



Removeable monitor with top-quality LCD technology

#### WAECO PerfectView RVS 550 / RVS 750

Reversing video systems with 5" or 7" LCD monitor and colour camera Colour system with LED support





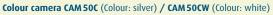


CAM 50CW - colour: white









- Colour CCD camera (PAL) with LED
- Real-view or mirrored picture function
- Anodised and powder coated housing Adjustable anti-glare sun protection
- Microphone
- Temperature controlled heater
- Electronic brightness adjustment
- LDR controlled IR-LEDs
- Wide-angle lens with large picture angle (120° diagonal)

Technical data	CAM 50C / CAM 50CW
Dimensions (WxHxD)	94 x 62 x 48 mm (incl. mount)
Operating voltage	11 to 16 volts DC
Power input	1.8 watts with heater
Picture sensor	1/4" SONY CCD
Resolution	270,000 pixels
Picture angle	120° diagonal h: approx. 90° v: approx. 70°
Light sensitivity	< 1 lux or 0 lux with LED
Video standard	PAL
Operating temperature	-20°C to +65°C
Colour	CAM 50C: silver / CAM 50CW: white
Vibration resistance	6 g
Weight	200 g
Brightness adjustment	electronic
Mirrored picture function	can be set
Type of protection	IP 68
Test mark	E-approval

#### 5" LCD colour monitor M5L

- For 12-volt and 24-volt operating voltage
- Switches on automatically
- Automatic day/night adjustment
- Real-view or mirrored picture function
- 235,000 pixels
- 2 camera inputs with separate controls
- Image settings can be saved for either camera
- › Loudspeaker
- USB connection for charging e.g. MP3
- › LED background illumination

Technical data	M 5L
Dimensions (WxHxD)	144 x 128 x 120 mm (incl. mount)
Diagonal screen dimension	5"/128 mm (visible picture)
Operating voltage	12 to 30 volts DC
Power input	10 watt
Resolution	235,000 pixels
Video standard	PAL/NTSC auto
Operating temperature	-15°C to +60°C
Vibration resistance	5 g
Weight	300 g
Picture brightness	300 cd/m <sup>2</sup>
Dimmer	automatic via LDR
Camera inputs	2 with signal detection
Mirrored picture function	can be set
Test mark	E-approval

#### 7" LCD colour monitor M7L

- > For 12-volt and 24-volt operating
- Switches on automatically or by manual operation
- Automatic day/night adjustment
- Real-view or mirrored picture function
- 337,000 pixels
- 2 camera inputs with separate controls
- > Image settings can be saved for either camera
- Loudspeaker
- > USB connection for charging e.g. MP3 players
- > LED background illumination

Technical data	M7L
Dimensions (WxHxD)	186 x 145 x 120 mm (incl. mount)
Diagonal screen dimension	7"/178 mm (visible picture)
Operating voltage	12 to 30 volts DC
Power input	12 watt
Resolution	337,000 pixels
Video standard	PAL/NTSC auto
Operating temperature	-15°C to +60°C
Vibration resistance	5 g
Weight	450 g
Picture brightness	300 cd/m <sup>2</sup>
Dimmer	automatic via LDR
Camera inputs	2 with signal detection
Mirrored picture function	can be set
Test mark	E-approval

Scope of delivery RVS 550: 5" LCD colour monitor, colour camera, 20 m monitor-to-camera connection cable, set of cables for monitor, installation fittings for all components, anti-glare/sun

Scope of delivery RVS 750: 7" LCD colour monitor, colour camera, 20 m monitor-to-camera connection cable, set of cables for monitor, installation fittings for all components, anti-glare/sun visor

Product	Ref. No.
PerfectView RVS 550 (camera: silver)	9101900009
PerfectView RVS 550W (camera: white)	9101900025
PerfectView RVS 750 (camera: silver)	9101900022
PerfectView RVS 750W (camera: white)	9101900011
Optional extras	
Distance keeper	9102200058
Parking aid MagicWatch MWE 850RV	2221500001

#### **NEW**





3.19





#### Compact extra low colour camera

**Concealed cable** organiser

Removeable monitor

Top LCD technology

LED background illumination for maximum picture brightness

**USB-battery output** 

**E-approval** 



# **WAECO** PerfectView RVS





# Extra-wide picture angle

Systems with highly-compact colour shutter camera

Already one of the most petite cameras, and most certainly the **smallest shutter camera** to offer a large-scale **picture angle of 145°** for reversing. Infra-red LEDs for improved night vision and the lenses have been aligned separately here to prevent reflections. The high-quality CAM 80C also provides a motor-operated shutter which protects the lens from dirt and damage.

If you count on this unique camera for your safety when reversing, you have two options: in the WAECO PerfectView RVS 580 system, it is enhanced by the compact 5" LCD monitor, in the RVS 780 system the large 7" monitor provides optimum picture reproduction.







Motor-operated protective cover against dirt and damage

#### WAECO PerfectView RVS 580 / RVS 780

Reversing video systems with 5" or 7" LCD monitor and colour shutter camera Colour system with LED support



#### Colour shutter camera CAM 80C

- Colour CCD camera (PAL) with LED
- Factory preset mirrored picture function
- Automatic, motor-operated shutter to prevent soiling of the camera lens
- Anodised and powder coated aluminium housing with protective cover and mount in stainless steel
- Microphone
- Temperature controlled heater
- Electronic brightness adjustment
- LDR controlled IR-LEDs
- Wide-angle lens with large picture angle (145° diagonal)

Technical data	CAM 80C
Dimensions (WxHxD)	106 x 68 x 54 mm (incl. mount)
Operating voltage	11 to 16 volts DC
Power input	1.8 watts with heater
Picture sensor	1/3" SONY CCD
Resolution	270,000 pixels
Picture angle	145° diagonal h: approx. 100° v: approx. 72°
Light sensitivity	< 1 lux or 0 lux with LED
Video standard	PAL
Operating temperature	-20°C to +65°C
Vibration resistance	6 g
Weight	350 g
Brightness adjustment	electronic
Mirrored picture function	Factory preset
Type of protection	IP 68
Test mark	E-annroval

#### **NEW**





3.19





Super-small colour shutter camera with 145° picture angle

**Motor-operated** protective cover against dirt and damage

**IR-LEDs** for improved night vision in a separate window

Removeable monitor

Top LCD technology

**LED** background illumination for maximum picture brightness

**USB-battery output** 

**E-approval** 



#### 5" LCD colour monitor M5L

- For 12-volt and 24-volt operating voltage
- Switches on automatically
- Automatic day/night adjustment
- Real-view or mirrored picture function
- 235,000 pixels
- 2 camera inputs with separate controls
- Image settings can be saved for either camera
- › Loudspeaker
- > USB connection for charging e.g. MP3 players
- › LED background illumination

Technical data	data M 5L	
Dimensions (WxHxD)	144 x 128 x 120 mm (incl. mount)	
Diagonal screen dimension	5"/128 mm (visible picture)	
Operating voltage	12 to 30 volts DC	
Power input	10 watt	
Resolution	235,000 pixels	
Video standard	PAL/NTSC auto	
Operating temperature	-15°C to +60°C	
Vibration resistance	5 g	
Weight	300 g	
Picture brightness	300 cd/m <sup>2</sup>	
Dimmer	automatic via LDR	
Camera inputs	2 with signal detection	
Mirrored picture function	can be set	
Test mark	E-approval	



#### 7" LCD colour monitor M7L

- For 12-volt and 24-volt operating
- Switches on automatically or by manual operation
- Automatic day/night adjustment
- Real-view or mirrored picture function
- 337,000 pixels
- 2 camera inputs with separate controls > Image settings can be saved for either
- camera › Loudspeaker
- USB connection for charging e.g. MP3 players
- > LED background illumination

Technical data	M7L
Dimensions (WxHxD)	186 x 145 x 120 mm (incl. mount)
Diagonal screen dimension	7"/178 mm (visible picture)
Operating voltage	12 to 30 volts DC
Power input	12 watt
Resolution	337,000 pixels
Video standard	PAL/NTSC auto
Operating temperature	-15°C to +60°C
Vibration resistance	5 g
Weight	450 g
Picture brightness	300 cd/m <sup>2</sup>
Dimmer	automatic via LDR
Camera inputs	2 with signal detection
Mirrored picture function	can be set
Test mark	E-approval

Scope of delivery RVS 580: 5" LCD colour monitor, colour shutter camera, 20 m monitor-to-camera connection cable, set of cables for monitor, installation fittings for all components

Scope of delivery RVS 780: 7" LCD colour monitor, colour shutter camera, 20 m monitor-to-camera connection cable, set of cables for monitor, installation fittings for all components

Product	Ref. No.
PerfectView RVS 580	9101900020
PerfectView RVS 780	9101900024
Optional extras	
Distance keeper	9102200062
Parking aid MagicWatch MWE 850RV	2221500001

# **WAECO** PerfectView RVS





# For optimal close-range and distance vision

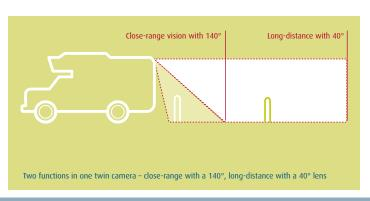
Now there are two high-end systems with twin cameras and motor-operated shutter

The reversing video systems **WAECO PerfectView RVS 590 and RVS 790** not only offer extra safety when reversing, but also during the journey. The 5" (RVS 590) or the 7" monitor (RVS 790) provide an **exact picture of the area closest** behind the vehicle when reversing. When driving forwards, the system changes into **distance mode.** You have a view of everything going on far behind the vehicle just like in the rear-view mirror – e.g. when overtaking, when driving in a convoy or with a trailer.

The twin colour camera CAM 33C1 has proven that both functions are possible. It features two separate camera modules: a wide-range lens with a 140° picture angle for close-range and a telescopic lens with a 40° picture angle for long-distance vision. This makes it vastly superior to competitor's products which also work with a (distorting) wide-angle lens in long-distance mode. A **motor-operated shutter** protects the valuable camera from dirt and damage.







#### WAECO PerfectView RVS 590 / RVS 790

Reversing video systems with 5" or 7" LCD monitor and colour shutter twin camera

High-tech systems with high-quality LCD monitors and colour twin camera for optimum close-range and distance vision





- Colour CCD shutter camera (PAL) with two lenses
- Large picture angle in close range (140° diagonal)
- Telefunction in long range (40° diagonal)
- Operated via the two camera inputs in the monitor
- Manual or automatic switchover between the cameras
- Anodised and powder coated aluminium housing with protective cover and mount in stainless steel
- Automatic, motor-operated camera shutter to prevent soiling of the camera lens
- > Integrated heater
- > Microphone
- Electronic brightness adjustment
- > Factory preset mirrored picture function
- LDR controlled IR-LEDs for enhanced night-time vision

Technical data	CAM 33C1
Dimensions (WxHxD)	125 x 73 x 115 mm (incl. mount)
Power input	approx. 1.2 watts
Picture sensor	1/3" CCD sensor
Resolution	270,000 pixels
Picture angle	Close-range: 140° diagonal h: approx. 100° v: approx. 72° Long-distance: 40° diagonal h: approx. 32° v: approx. 28°
Light sensitivity	< 1 lux or 0 lux with LED
Video standard	PAL
Operating temperature	-20°C to +65°C
Vibration resistance	6 g
Weight	450 g
Brightness adjustment	electronic
Mirrored picture function	Factory preset
Type of protection	Equivalent to IP 68
Test mark	F-approval

#### NEW





3.19



Twin colour camera: 2 separate camera modules for optimum close and long range vision

140° and 40° picture angle

#### NEW:

The RVS 590 now also features a motoroperated protective cover against dirt and damage

Removeable monitor

Top LCD technology

LED background illumination for maximum picture brightness

**USB-battery output** 

E-approval



#### 5" LCD colour monitor M 5L

- For 12-volt and 24-volt operating voltage
- > Switches on automatically
- › Automatic day/night adjustment
- > Real-view or mirrored picture function
- > 235,000 pixels
- > 2 camera inputs with separate controls
- > Image settings can be saved for either camera
- > Loudspeaker
- USB connection for charging e.g. MP3 players
- → LED background illumination

Technical data	M 5L
Dimensions (WxHxD)	144 x 128 x 120 mm (incl. mount)
Diagonal screen dimension	5"/128 mm (visible picture)
Operating voltage	12 to 30 volts DC
Power input	10 watt
Resolution	235,000 pixels
Video standard	PAL/NTSC auto
Operating temperature	-15°C to +60°C
Vibration resistance	5 g
Weight	300 g
Picture brightness	300 cd/m <sup>2</sup>
Dimmer	automatic via LDR
Camera inputs	2 with signal detection
Mirrored picture function	can be set
Test mark	E-approval



- For 12-volt and 24-volt operating voltage
- Switches on automatically or by manual operation
- > Automatic day/night adjustment
- > Real-view or mirrored picture function
- → 337,000 pixels
- > 2 camera inputs with separate controls
- > Image settings can be saved for either camera
- → Loudspeaker
- USB connection for charging e.g. MP3 players
- > LED background illumination

Technical data	M7L
Dimensions (WxHxD)	186 x 145 x 120 mm (incl. mount)
Diagonal screen dimension	7"/178 mm (visible picture)
Operating voltage	12 to 30 volts DC
Power input	12 watt
Resolution	337,000 pixels
Video standard	PAL/NTSC auto
Operating temperature	-15°C to +60°C
Vibration resistance	5 g
Weight	450 g
Picture brightness	300 cd/m <sup>2</sup>
Dimmer	automatic via LDR
Camera inputs	2 with signal detection
Mirrored picture function	can be set
Test mark	E-approval

**Scope of delivery RVS 590:** 5" LCD colour monitor, colour shutter camera, 20 m monitor-to-camera connection cable, set of cables for monitor, installation fittings for all components

**Scope of delivery RVS 790:** 7" LCD colour monitor, colour shutter camera, 20 m monitor-to-camera connection cable, set of cables for monitor, installation fittings for all components

Product	Ref. No.
PerfectView RVS 590	9101900021
PerfectView RVS 790	9101900016
<b>Optional extras</b> Parking aid MagicWatch MWE850RV	2221500001




One camera – two lenses: one for close range, one for long range



Even when the shutter is closed, the opening allows rear long-distance vision



# **WAECO** MagicWatch





# Parking aid + reversing video

The optimal combination of active and passive safety

Do you want the best possible protection to keep you and your recreational vehicle safe? Then you'll want to supplement your reversing video system with the WAECO MagicWatch MWE850RV parking aid. This way you can unite the safety benefits of both systems: the parking aid's acoustic warning function (active safety) and the visual distance indicator on the monitor (passive safety).

The MagicWatch MWE850RV parking aid emits an reversing camera on the monitor as well as the distance **acoustic signal** as soon as you get too close to an obstacle - at different levels of "urgency". Even inconspicuous, unfavourably positioned objects will be brought to your attention. This tried-and-tested, high-quality product can be combined with each of the six new PerfectView reversing video systems via the video input. By combining both systems, you can see images from the

measurements from the four compact built-in sensors. Useful extra: the parking aid's DSM function "notices" smaller objects fitted to vehicles (e.g. tow bars) and calculates them into the distance measurement.

#### WAECO MagicWatch MWE 850RV

Rear parking aid with DSM function, 4 built-in sensor and video input



#### **Features & functions**

- > Distance measurement with 4 ultrasonic sensors
- › Activation of the system via reverse gear
- > System self-diagnosis with error indication
- Acoustic warning function
- DSM (Digital Signal Memory)
- > Built-in sensors for a perfect finish, sensors paintable (no multi-layer painting)

Voltage	11–27 volts DC
Range	approx. 30–150 cm
Test mark	E-approved



3.07

Perfect finish with built-in sensors

DSM (Digital Signal Memory)

Range 30-150 cm

Video converter generates a distance diagram on the monitor screen

**Scope of delivery:** 4 ultrasonic sensors (2.5 m cable), 1 control unit, 1 acoustic display, video converter, 2 mm core bit, cardboard painting aid, fixing materials, installation and operating instructions

ProductRef. No.MagicWatch MWE850RV2221500001

# All reversing video systems are available for combination with the MagicWatch MWE 850RV parking aid:

# WAECO PerfectView RVS 550 / RVS 750







### **WAECO** PerfectView CAM



# Let your navigation system help you manœuvre

Reversing sensors make a useful addition

Do you have a navigation system with monitor fitted in your recreational vehicle? Then it's easy and costefficient for you to get a fully-fledged reversing video system. All you have to do is select one of the three WAECO PerfectView cameras and connect it to the monitor of your navigation system. The navi-monitor will then show you what's going on behind your vehicle when reversing. A fast and perfect solution! The three PerfectView cameras have familiar benefits. The new colour camera CAM 50NAV harmonises particularly well with modern vehicle designs and is also available in white. The shutter camera CAM 80NAV provides an

extra-wide picture angle of 145° while being one of the smallest cameras on the market. The **twin colour camera CAM 33NAV** features two separate camera modules for close-range and distance vision to ensure nothing is overlooked – near or far.

And when you don't want to rely on your eyes alone when manœuvring? Then equip yourself with the parking aid **WAECO MagicWatch MWE850RV (P. 167)** as well. It is compatible with all PerfectView cameras, detecting even poorly-visible obstacles, and provides an acoustic warning when you get too close for comfort.

#### WAECO PerfectView CAM 50NAV

Colour camera



#### Colour camera CAM 50NAV

- > Colour CCD camera (PAL) with LED
- > Real-view or mirrored picture function
- › Anodised and powder coated housing
- Adjustable anti-glare sun protectionMicrophone
- > Temperature controlled heater
- Electronic brightness adjustment
- > LDR controlled IR-LEDs
- Wide-angle lens with large picture angle (120° diagonal)

Technical data	CAM 50NAV
Dimensions (WxHxD)	94 x 62 x 48 mm (incl. mount)
Operating voltage	11 to 16 volts DC
Power input	1.8 watts with heater
Picture sensor	1/4" SONY CCD
Resolution	270,000 pixels
Picture angle	120° diagonal h: approx. 90° v: approx. 70°
Light sensitivity	< 1 lux or 0 lux with LED
Video standard	PAL
Operating temperature	-20°C to +65°C
Colour	Silver and white
Vibration resistance	6 g
Weight	200 g
Brightness adjustment	electronic
Mirrored picture function	can be set
Type of protection	IP 68
Test mark	E-approval

**Scope of delivery:** Colour camera, 20 m monitor-to-camera connection cable, installation fittings for all components, RCA-adapter cable for navigation systems

Product	Ref. No.
PerfectView CAM 50NAV, silver	9102000022
PerfectView CAM 50NAV, white	9102000043
Optional extras	
Parking aid MagicWatch MWE850RV	2221500001

# Camera IP 68 compliant Compact extra-slim colour camera Concealed cable organiser E-approval

3.19

3.19

#### **WAECO PerfectView CAM 80NAV**

Colour camera with shutter



#### Colour shutter camera CAM 80NAV

- > Colour CCD camera (PAL) with LED
- Factory preset mirrored picture function
- Automatic, motor-operated shutter to prevent soiling of the camera lens
- Anodised and powder coated aluminium housing with protective cover and mount in stainless steel
- > Microphone
- > Temperature controlled heater
- › Electronic brightness adjustment
- > LDR controlled IR-LEDs
- Wide-angle lens with large picture angle (145° diagonal)

Technical data	CAM 80NAV
Dimensions (WxHxD)	106 x 68 x 54 mm (incl. mount)
Operating voltage	11 to 16 volts DC
Power input	1.8 watts with heater
Picture sensor	1/3" SONY CCD
Resolution	270,000 pixels
Picture angle	145° diagonal h: approx. 100° v: approx. 72°
Light sensitivity	< 1 lux or 0 lux with LED
Video standard	PAL
Operating temperature	-20°C to +65°C
Vibration resistance	6 g
Weight	350 g
Brightness adjustment	electronic
Mirrored picture function	Factory preset
Type of protection	IP 68
Test mark	E-approval

**Scope of delivery:** Colour camera with shutter, 20 m monitor-to-camera connection cable, installation fittings for all components, PerfectView AMP100 connection box

Product	Ref. No.
PerfectView CAM 80NAV	9102000023
Optional extras	
Parking aid MagicWatch MWE850RV	2221500001

# Camera IP 68 compliant Super-small colour shutter camera with 145° picture angle Motor-operated protective cover against dirt and damage IR-LEDs for improved night vision in a separate window

**NEW** 

#### **WAECO PerfectView CAM 33NAV**

Twin colour camera with shutter



#### Colour twin camera with shutter CAM 33NAV

See Twin colour camera with shutter CAM33C1 description on page 165 for technical data

**Scope of delivery:** Colour camera with shutter, 20 m monitor-to-camera connection cable, installation fittings for all components, PerfectView AMP100 connection box

Product	Ref. No.
PerfectView CAM 33NAV	9102000034
<b>Optional extras</b> Parking aid MagicWatch MWE850RV	2221500001

#### NEW

E-approval





3.19


E-approval

# **WAECO** MagicSpeed



In more and more vehicles, the entire engine management is done by highly complex electronics. The individual control units are networked by CAN bus links, and the pressure on the accelerator pedal is transmitted electronically. Conventional cruise controls with servo unit cannot usually be used in such models.

Even so, no motorist needs to go without the benefits cruise control systems provide. The MagicSpeed MS 900 cruise control takes care of that. Specifically designed for vehicles with CAN bus system and electronic accelerator, it uses a control unit that is directly linked to the electronic accelerator control by means of a vehicle-specific adapter cable. The CAN bus compatibility ensures smooth operation within the vehicle's electronic system. It also makes for super-fast installation. No soldering, no crimping, just plug and play!



# Ease of installation shown on the example of Fiat Ducato



The interface where the MS 900 taps the signal is the onboard computer



Signal tapped with just three vehicle-specific plug-in connectors



Connection to the accelerator via T-plug



Connection of the control element to the dashboard or steering column

3.06

#### WAECO MagicSpeed MS 900

Cruise control for vehicles with comfort CAN bus and electronic accelerator



#### Features & functions

- > Set speed and reset previous speed
- > Fine speed adjustment (tap up, tap down)
- After code entry system adjusts itself automatically to the vehicle parameters (speed signal and sensitivity)
- > ON/OFF
- > All signals required are controlled via CAN bus system
- > Easy to fit with cable sets for specific vehicles, no soldering or crimping just plug and play
- > Choice of two control elements

and Nissan Primastar/Interstar

Preconditions for installation:
 12 V vehicle electrics, electronic accelerator, comfort CAN bus

**Test mark**e-approved to automotive regulations, German and
European operating permit

**Scope of delivery**: electronic module, set of cables, fixing materials, installation and operating instructions

Product	Ref. No.
Product	Kel. No.
MagicSpeed MS 900	MS-901
for Fiat Ducato, Peugeot Boxer and	
Citroën Jumper	
MagicSpeed MS 900	MS-902
for Opel Movano/Vivaro,	
Renault Master/Traffic	

For vehicles with electronic accelerator and CAN bus

> Designed for specific vehicles

Extremely fast installation (0.5 – 1 hour)

# **Control elements for MagicSpeed MS 900**

#### **WAECO MagicSpeed Accessories**

Control lever to be fitted on the steering column



#### Features & functions

- > Easy installation on the steering column (left), inclination variable with angle disks
- > ON/OFF switch with status indication fitted on the steering lever
- > Fine speed adjustment (tap up, tap down)

**Test marks** e-approved to automotive guidelines

Attractive design in original equipment quality

3.06

Scope of delivery: control lever, plug housing, fixing materials, installation instructions

Product	Ref. No.	
Control lever	MS-RF6	

Control element to be fitted on the dashboard



#### Features & functions

- > Easy installation on the dashboard
- > ON/OFF switch
- > Fine speed adjustment (tap up, tap down)

**Test marks** e-approved to automotive guidelines

Scope of delivery: control element, plug housing, fixing materials, installation instructions

Product	Ref. No.
Control element	MS-BF5

Easy installation on the dashboard

# **WAECO** MagicSpeed



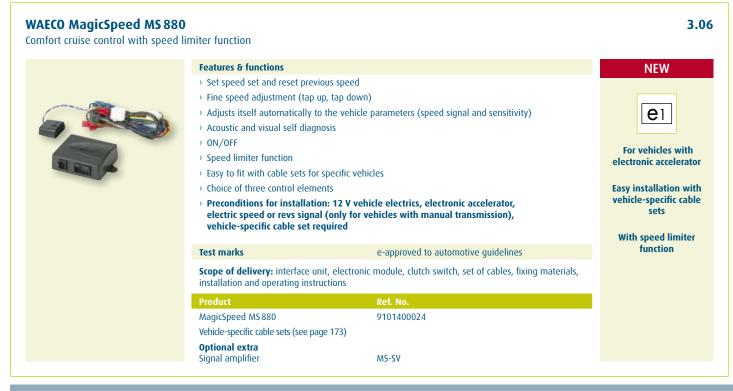
# Cruise control with speed limiter function

The **MagicSpeed MS 880** cruise control takes the pressure off the driver on long stretches by **automatically keeping the chosen speed constant.** And safely and conveniently prevents any violation of speed limits. For overtaking, the vehicle can be accelerated as before.

**NEW:** In construction zones or when driving in a convoy with frequent changes of speed, you can also switch to the **speed-limiter function** – and remain below the preset speed limit even at full throttle.

MagicSpeed MS 880 is suitable for all vehicles with an electronic accelerator. Depending on the type of vehicle, you can choose from three different operating elements.

Note: The vehicle-specific cable set for installing the MS 880 is ordered separately.



**e**13

Attractive design

in original equipment quality

**e**13

Safe and secure: operation from the

steering wheel

3.06

## **Control elements for MagicSpeed MS 880**

#### **WAECO MagicSpeed Accessories**

Control lever to be fitted on the steering column



#### **Features & functions**

- > Easy installation on the steering column (left), inclination variable with angle disks
- $\rightarrow$  ON/OFF switch with status indication fitted on the steering lever
- > Fine speed adjustment (tap up, tap down)

Test marks

e-approved to automotive guidelines

Scope of delivery: control lever, plug housing, fixing materials, installation instructions

Product	Ref. No.
Control lever	MS-RF4

Infra-red remote control to be fitted on the steering wheel



#### Features & functions

- > Easy installation on the steering wheel with a belt band
- > Remote control powered by a battery (CR2032 button cell)
- > Remote control unit with low-battery LED
- > ON/OFF switch (with status indication) is fitted on the dashboard

**Test marks** e-approved to automotive guidelines

**Scope of delivery**: control element, control electronics, IR receiver, ON/OFF switch, power kit, fixing materials, installation instructions

Product	Ref. No.
IR remote control	MS-IR2

Control element to be fitted on the dashboard



#### Features & functions

- $\,\,^{\flat}$  Easy installation on the dashboard
- > ON/OFF switch
- > Fine speed adjustment (tap up, tap down)

**Test marks** e-approved to automotive guidelines

Scope of delivery: control element, plug housing, fixing materials, installation instructions

Product	Ref. No.
Control element	MS-BE3



Easy installation on the dashboard







# Cable sets for MagicSpeed MS 880

Model		Ref. No.
Citroën	Citrëon Jumper from year 2006 (MS-SV amplifier required )	9101400029
Fiat	Doblò; Ducato 250 from year 2006 (MS-SV amplifier required )	9101400029
	Ducato 244 up to year 2006	9101400030
Ford	Transit from year 2006; Transit Connect; Turneo Connect from year 2007	9101400048
Peugeot	Boxer from year 2006 (MS-SV amplifier required )	9101400029
Renault	Kangoo; Kangoo 1.5 CDI up to year 2008; Trafic; Master	9101400034
	Kangoo; Kangoo 1.5 CDI from year 2008	9101400043





# Rediscover light

Light brightens up rooms, helps our sense of orientation and adds to our safety. Light is also an ideal design element: it creates individual accents, atmosphere and comfort. No matter what your ideas are, you ought to realise them with lights by Dometic. They have been specially designed for mobile use, work from a 12-volt supply and most are equipped with **modern LED** technology. The benefits are obvious: extremely low energy consumption, long service life, longer battery running time in off-mains operation, minimal heat generation.

Dometic lights boast an elegant minimalist design which blends into every interior. Choose from a wide variety of products to create a tailor-made **lighting concept for your recreational vehicle**. And retrofit your current lamps with energy-efficient LED technology: with spare LED lamps from the Dometic range.

#### Recessed spots

Gentle room or reading light for a perfect fit. Available in chrome and silver.

#### Surface mounted spots

Bright and pleasant light, partly pivoting and for use as a reading lamp. Compact design permits fitting in narrow spaces.

#### Special lighting

From kitchen cabinet lighting to access lights and battery-powered flashlights – our light designers have thought of everything.

3.35

#### **Dometic LIGHT L23RM**

Recessed spot



Input voltage	12 volts DC
Power rating	1 watt
Lamps	G4 PCB, power-LED
Cable length	15 cm
Material	Metal, glass
Colour	Chrome, polished
Dimensions [Ø x D]	60 x 20 mm
Weight	55 g
Quality features	Minimal installation depth, luminosity corresponds to a 10-watt halogen lamp
IP class	20
Test mark	CE

#### NEW

Can be used as room lighting

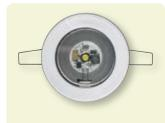
Sleek and elegant

 $\textbf{Scope of delivery:} \ \textbf{recessed spot, installation instructions, lamp}$ 

Product	Ref. No.
Dometic LIGHT L23RM	9106500023

#### **Dometic LIGHT L26RM**

Recessed spot



Input voltage	12 volts DC
Power rating	1 watt
Lamps	G4 PCB, side pin, power-LED
Cable length	15 cm
Material	Plastic, glass
Colour	Silver, matte
Dimensions [Ø x D]	70 x 20 mm
Weight	53 g
Quality features	Minimal installation depth, luminosity corresponds to a 10-watt halogen lamp
IP class	20
Test mark	CE

#### **NEW**

3.35

Can be used as room lighting

Fastening with double leg springs

Scope of delivery: recessed spot, installation instructions, lamp

Product	Ref. No.	
Dometic LIGHT L26RM	9106500026	

#### **Dometic LIGHT L20RM**

Recessed spot with switch



Input voltage	12 volts DC
Power rating	1 watt
Lamps	G4 back pin long, power-LED
Cable length	10 cm
Material	Plastic, glass
Colour	Silver, matte
Dimensions [Ø x D]	80 x 40 mm
Weight	100 g
Quality features	Reading lamp, swiveling
IP class	20
Test mark	CE

# NEW

3.35

ON/OFF switch

Swiveling

Can be used as a reading light

Scope of delivery: recessed spot, installation instructions, lamp

Product	Ref. No.	
Dometic LIGHT L20RM	9106500020	

#### **Dometic LIGHT L21TM**

Surface mounted spot with switch



Input voltage	12 volts DC
Power rating	1 watt
Lamps	G4 back pin long, power-LED
Cable length	5 cm
Material	Plastic, glass
Colour	Silver, matte
Dimensions [Ø x D]	85 x 50 mm
Weight	100 g
Quality features	Reading lamp, swiveling
IP class	20
Test mark	CE

Scope of delivery: surface mounted spot, installation instructions, lamp

Product	Ref. No.
Dometic LIGHT L21TM	9106500021

#### **NEW**

3.35

ON/OFF switch

Swiveling

Can be used as a reading light

#### **Dometic LIGHT L22TM**

Surface mounted spot with switch



Input voltage	12 volts DC
Power rating	1 watt
Lamps	G4 back pin long, power-LED
Cable length	5 cm
Material	Plastic, glass
Colour	Silver, matte
Dimensions [Ø x D]	65 x 90 mm
Weight	85 g
Quality features	Reading lamp, swiveling
IP class	20
Test mark	CE

Scope of delivery: surface mounted spot, installation instructions, lamp

Product	Ret. No.
Dometic LIGHT L22TM	9106500022

3.35

#### **NEW**

ON/OFF switch

Swiveling

Can be used as a reading light

3.35

#### **Dometic LIGHT L19TM**

Surface mounted spot with switch



Input voltage	12 volts DC
Power rating	1 watt
Lamps	G4 back pin long, power-LED
Cable length	5 cm
Material	Plastic, glass
Colour	Silver, matte
Dimensions [Ø x D]	65 x 85 mm
Weight	85 g
Quality features	Reading lamp, pivots and swivels
IP class	20
Test mark	CE

#### NEW

ON/OFF switch

Pivots and swivels

Can be used as a reading light

Scope of delivery: surface mounted spot, installation instructions, lamp

Product	Ref. No.
Dometic LIGHT L19TM	9106500019

#### **Dometic LIGHT L24TM**

Surface mounted spot with switch



Input voltage	12 volts DC
Power rating	0.75 watt
Lamps	MR16 LED cold light mirror
Cable length	5 cm
Material	Aluminium
Colour	Silver, matte
Dimensions [Ø x D]	65 x 110 mm
Weight	160 g
Quality features	Reading lamp, pivots and swivels
IP class	20
Test mark	CE

#### Scope of delivery: surface mounted spot, installation instructions, lamp

Product	Ref. No.	
Dometic LIGHT L24TM	9106500024	

#### **Dometic LIGHT L25TM**

Surface mounted spot with switch



Input voltage	12 volts DC
Power rating	0.75 watt
Lamps	MR16 LED cold light mirror
Cable length	5 cm
Material	Plastic, glass
Colour	Silver, matte
Dimensions [Ø x D]	75 x 125 mm
Weight	145 g
Quality features	Reading lamp, pivots and swivels
IP class	20
Test mark	CE

#### Scope of delivery: surface mounted spot, installation instructions, lamp

Product	Ref. No.
Dometic LIGHT L25TM	9106500025

#### **NEW**

3.35

ON/OFF switch

Pivots and swivels

Can be used as a reading light

# 3.35

NEW
ON/OFF switch

Pivots and swivels

Can be used as a reading light

#### **Dometic LIGHT H10S**

Swan-neck spots with switch



Input voltage	12 volts DC
Power rating	10 watt
Lamps	G4 halogen
Cable length	5 cm
Safety clearance	10 cm
Material	Plastic, glass
Colour	Silver, matte
Dimensions [Ø x D]	75 x 295 mm Glass body: Ø 40 mm x 70 mm Foot: Ø 75 mm
Weight	160 g
Quality features	Reading lamp, pivots and swivels
IP class	20
Test mark	CE
Scope of delivery: swan neck spot, installation instructions, lamp	

9106500014

#### **NEW**

3.35

ON/OFF switch

Can be turned in any direction

Can be used as a reading light

#### **Dometic LIGHT L27TM**

Triangular light with switch



Input voltage	12 volts DC
Power rating	10 watt
Lamps	Power-LED, 1 watt
Cable length	5 cm
Material	Metal, glass
Colour	Silver, brushed
Dimensions [W x H x D]	130 x 130 x 45 mm
Weight	140 g
Quality features	Work lamp
IP class	20
Test mark	CE

#### NEW

3.35

ON/OFF switch

For fitting underneath suspended cabinets

Lights for workspaces

Scope of delivery: triangular light, installation instructions, lamp

Product	Ref. No.
Dometic LIGHT L27TM	9106500027

Dometic LIGHT H10S

#### Dometic LIGHT L28TM

Cabinet light with magnetic contact switch



Input voltage	4.5 volt, battery-powered
Power rating	0.1 watt
Lamps	LED
Material	Plastic
Colour	White
Dimensions [W x H x D]	30 x 65 x 25 mm
Weight	31 g
Quality features	Cabinet light, battery-powered with magnetic contact switch, fitted by adhesive surface

#### NEW

3.35

For universal use

For cabinets or storage compartments

Scope of delivery: wardrobe light, installation instructions, lamp

Product	Ref. No.
Dometic LIGHT L28TM	9106500028

3.35

#### **Dometic LIGHT L30TM**

Aluminium rail



Input voltage	12 volts DC
Power rating	2.5 watt
Lamps	SMD-LED
Cable length	100 cm
Material	Metal
Colour	Silver, matte
Dimensions [W x H x D]	865 x 35 x 10 mm
Weight	300 g
Quality features	Ambient light, fitted by adhesive surface
IP class	20
Test mark	CE

#### **NEW**

For fitting to the top of cupboards

Scope of delivery: aluminium-profiles light bar, installation instructions, lamp

Product	Ref. No.	
Dometic LIGHT L30TM	9106500030	

#### **Dometic LIGHT L31TM**

Aluminium rail with switch



Input voltage	230 volts
Power rating	4 watt
Lamps	4 x 1 W power-LED
Cable length	150 cm
Material	Metal
Colour	Silver, matte
Dimensions [W x H x D]	600 x 30 x 10 mm
Weight	600 g
Quality features	Worklight for fitting under suspended cabinets, operations at 230 volts [constant current source] only
IP class	20
Test mark	CE

Scope of delivery: worklight, installation instructions, lamp

Product	Ref. No.
Dometic LIGHT L31TM	9106500031



3.35

ON/OFF switch

For fitting underneath suspended cabinets

**Small dimensions** 



#### **Dometic LIGHT L29TM**

Access lighting



Input voltage	12 volts DC
Power rating	0.1 watt
Lamps	LED
Cable length	50 cm
Material	Plastic
Colour	Silver, matte
Dimensions [W x H x D]	50 x 18 x 15 mm
Weight	12 g
Quality features	Foot step lighting, very small dimensions
IP class	20
Test mark	CE

#### NEW

3.35

Floor-level illumination

For the entry area

Scope of delivery: access light, installation instructions, lamp

Product	Het. No.
Dometic LIGHT L29TM	9106500029

#### **Dometic LIGHT L37TM**

Battery flashlight



Input voltage	3.6 volts
Power rating	1.5 watt
Lamps	30 LEDs
Material	ABS plastic
Colour	Black
Dimensions [W x H x D]	50 x 335 x 36 mm
Weight	295 g
Quality features	Sturdy, easy-to-handle housing, integrated hanger for use e.g. in a tent, rear side with magnet and thread for mini stands incl. 230-volt charging unit and 12-volt charging cable, integrated LED for capacity indication, battery operating time up to 5 hours [depending

**Scope of delivery:** flashlight, 230-volt charging station, 12-volt charging cable, installation instructions

on charging state of the battery]

Product Ref. No.

Dometic LIGHT L37TM 9106500037





3.35

NEW

Suitable for outdoors

For installation in the motorhome garage

Wide range of applications

#### **Dometic LIGHT RetroFit Side Pin**

Spare lamp for G4 sockets



Input voltage	12 volts DC	
Power rating	1 watt	
Lamps	PCB with power-LED	
Socket	G4 side pin	
Dimensions [Ø x D]	25 x 10 mm	
Weight	5 g	
Quality features	Spare lamp or for conversion to LED technology, replaces halogen cold light mirror with G4 socket	

#### **NEW**

3.35

Luminosity corresponds to a 10-watt halogen lamp

Suitable for converting to LED technology

Up to 90% energy savings compared to halogen lamps

Product	Ref. No.
Dometic LIGHT RetroFit Side Pin	9106500032

#### **Dometic LIGHT RetroFit MR16**

Spare lamp for MR16 cold light mirror



Input voltage	12 volts DC
Power rating	0.75 watt
Lamps	MR16 LED cold light mirror
Socket	MR16
Dimensions [Ø x D]	49 x 45 mm
Weight	37 g
Quality features	Spare lamp or for conversion to LED technology, replaces halogen cold light mirror MR16

#### NEW

3.35

Luminosity corresponds to a 10-watt halogen lamp

Suitable for converting to LED technology

Up to 90% energy savings compared to halogen lamps

Product	Ref. No.	
Dometic LIGHT RetroFit MR16	9106500034	

#### **Dometic LIGHT RetroFit Back Pin**

Spare lamp for G4 sockets or MR11 cold light mirror



	Back pin	Back pin long
Input voltage	12 volts DC	
Power rating	1 watt	
Lamps	Power LED	
Socket	G4 back pin	G4 back pin long
Dimensions [Ø x D]	28 x 26 mm	
Weight	53 g	
Quality features	Spare lamp or for conversion to LED technology, replaces halogen cold light mirror MR11 or halogen lights with G4 sockets, depending on the type of lamp available in a short or long version	

Product	Ref. No.
Dometic LIGHT RetroFit Back Pin	9106500033
Dometic LIGHT RetroFit Back Pin long	9106500035

#### 3.35

#### **NEW**

Luminosity corresponds to a 10-watt halogen lamp

Suitable for converting to LED technology

Up to 90% energy savings compared to halogen lamps

## **Dometic**



# Light and air for living

# Dometic SEITZ systems for recreational vehicles

When you're free and out in the open and you want to enjoy fresh air with perfect light conditions, then you can rely on Dometic product brands. Over 70% of all European motorhome manufacturers have long been doing that and use our window systems. That's because they offer a high degree of protection, convenience and quality. Do you want that for your recreational vehicle too? No problem, just install and go! A huge range awaits you: hinged and sliding windows, fly screens and roller blinds in all sizes and models, as well as an ever expanding range of accessories.

#### Windows and Hekis

Quality from the market leader: manufacturers of recreational vehicles all over the world put their trust in window solutions from Dometic due to their outstanding functionality, perfect workmanship and easy handling. The variety of products leaves nothing to be desired - ranging from innovative roof windows to proven "Hekis", to models with or without frames and sliding or hinged windows.

#### Roller blinds

Privacy away from prying eyes. Wide range of products in proven quality: from heat-insulating blackout screens for driver cabins, to combined cassette roller blinds with fly screens, to normal spring roller blinds. For windows and roof openings in all standard sizes.

## **Dometic** SEITZ



Pages 192 - 196






## Optional extras

We pay careful attention to detail with Dometic SEITZ, so that you always feel comfortable in your recreational vehicle. Easy-tomount fly screen solutions for entry doors are also available, as well as safety nets for bunk-beds and a pull-out clothes drier.

Cleaning and polishing agents for acrylic windows, as well as service hatches for motorhomes and caravans complete the Dometic SEITZ accessory range.

## **Dometic** SEITZ



Pages 197 – 199



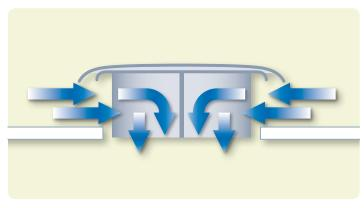


## AirQuad - the new patented ventilation system

Power for ventilation or air conditioning systems is precious and costly, but the wind blows free of charge. Dometic AirQuad captures more wind than any other roof hood, creates a pleasant flow of fresh air and directs it into the vehicle. The direction of the wind is irrelevant for this new model. Its success lies in the new type of

patented flow guiding element, which is built into a glass dome. This is adjustable by height so you can regulate the air intake. AirQuad lets you enjoy active ventilation and passive cooling with absolutely no energy costs. An effective alternative to hinged roof windows and a useful addition to your air conditioning system.

- Inner frame with blackout and fly screen, variably adjustable
- Easy to use with handles
- Five positions [to the front, rear, left, right or up]
- Maximum adjustable height: 80 mm
- Forced ventilation
- Double acrylic glazing
- Designed for standard roof sizes of 400 mm x 400 mm
- For roof thicknesses of 23 to 60 mm



#### Highly-efficient ventilation system without power

The air outside is "gathered" from all sides and directed into the vehicle via the patented air flow guiding element. This creates a pleasant, cool indirect air flow. The amount of air can be regulated by adjusting the height of the glass dome.

3.42

#### **Dometic AirQuad**

Roof windows with passive ventilation for motorhomes



Model	AirQuad
Operation	Handles
Glazing PMMA	
<ul><li>double-glazing</li></ul>	•
Positions	5
Weight [kg]	3.4
Blackout screen	Single pleating
Fly screen	Single pleating
Forced ventilation	•
Standard roof thickness [mm]	23-42/43-60
Possible roof thickness [mm]	23-60*
Frame material	ASA
Frame colour	RAL 9001
Assembly size [mm]	500 x 500
Space [mm]	400 x 400

<sup>\*</sup> Requires screw bosses to be shortened

#### NEW

Patented air flow guiding element

Double acrylic glazing

Easy to use

No mechanical background noise

Product	Ref. No.
Dometic AirQuad, 23-42 mm	9104100319
Dometic AirQuad, 43-60 mm	9104100320





Square design, suitable for standard roof sizes



Easy to use with two handles



Variably adjustable: the blackout roller blind ...



... and the fly screen

## Top class travelling comfort - the Heki range

So that you can enjoy your holiday in an ideal atmosphere in comfort and safety, Dometic SEITZ has designed a huge range of tilting roof windows ["Heki" for short] for all types of caravan or motorhome. You can choose between the mini Heki, midi Heki and Hekis – with electronic remote control, hand lever or crank. Heki roller blinds can be made from Duette honeycomb fabric, roller blind material or just single pleated material.

#### Heki 4plus - the convenient roof system


Heki 4plus offers you absolute convenience with a useful remote control. The roof closes automatically when it's raining and has a pleated fly screen made of black gauze, as well as two built in lamps for dimmed lighting. Fly screen and blackout roller blind are fitted from the side and allow you to adjust as you require.

- Rain sensor and integrated energy-saving lamps
- Perfect sun protection with Duette honeycomb roller blinds
- Control light indicates when correctly locked
- Sturdy locking system
- Maximum opening angle: 70°
- Double acrylic glazing
- Weatherproof ASA frames
- Remote control



Heki 4plus is equipped with a rain sensor





Extremely convenient: with remote control and lighting



# **Heki 3plus** – convenient model with hand crank, for motorhomes and caravans

Offers the same convenience as the Heki 4plus, but with a hand crank system and without the rain sensor

- Integrated lighting
- Perfect sun protection with double pleated Duette honeycomb roller blinds
- Sturdy locking system
- Maximum opening angle: 70°
- Double acrylic glazing
- Weatherproof ASA frames
- For roof thicknesses of 25 to 60 mm



#### Heki 2 deluxe - exclusive roof window for caravans

- Inner frame with blackout roller blind and fly screen, [variably adjustable together]
- Integrated lighting
- High degree of insulation with double-pleated Duette honeycomb roller blinds
- Forced ventilation
- Maximum opening angle: 55°
- Pneumatic springs for convenient roof adjustment
- Double acrylic glazing
- For roof thicknesses of 25 to 60 mm





- Inner frame with blackout roller blind and fly screen, [variably adjustable together]
- Forced ventilation
- Maximum opening angle: 55°
- Pneumatic springs for convenient roof adjustment
- Double acrylic glazing
- For roof thicknesses of 25 to 60 mm



#### Heki 1 - for motorhomes

- Inner frame with blackout roller blind and fly screen, [variably adjustable together]
- Sturdy locking system
- Maximum opening angle: 70°
- Five positions for optimum ventilation adjustment
- Polyurethane frames with high insulation quality
- Double acrylic glazing
- For roof thicknesses of 27 to 60 mm

#### **Dometic SEITZ Hekis**

Model
Motorhomes
Caravans
Operation
PMMA glazing - Single-glazing - Double-glazing
Positions
Max. opening angle
12 V lamps
Weight [kg]
Rain sensor
Blackout screen
Fly screen - Single pleats - Roller blind system
Forced ventilation
Standard roof thickness [mm]
Possible roof thickness [mm]
Frame material
Frame colour
External space requirement [mm
Space size [mm]

Heki 1	Heki 2	Heki 2 deluxe	Heki 3plus	Heki 4plus
•	-	-	•	•
•	•	•	•	•
Crank/handle	Lever	Lever	Crank	Remote control
-	-	-	-	-
•	•	•	•	•
5/variable	3	3	variable	variable
70°	55°	55°	70°	70°
-	_	4 x 5 Watt	2 x 8 Watt	2 x 8 Watt
22.0	11.0	11.0	15.0	15.5
_	_	_	-	•
Roller blind system	Roller blind system	Duette	Duette	Duette
			•	
•	•	•	- -	_
-	•	•	-	-
27	25-32	25-32	25-32	25-32
28-60*	25-60**	25-60**	25-60**	25-60**
Polyurethane foam	ASA	ASA	ASA	ASA
RAL 9001	RAL 9001	RAL 9001	RAL 9001	RAL 9001
1100 x 820	1080 x 790	1080 x 790	1080 x 790	1080 x 790
960 x 655	960 x 655	960 x 655	960 x 655	960 x 655

Product	Ref. No.
Heki 1	9104100112
Heki 2	9104100235
Heki 2 deluxe	9104100240
Heki 3plus	9104100292
Heki 4plus	9104100294
Assembly set Heki 2-4, WS 32-39 mm	9104100245
Assembly set Heki 2-4, WS 39-46 mm	9104100246
Assembly set Heki 2-4, WS 46-53 mm	9104100247
Assembly set Heki 2-4, WS 53-60 mm	9104100248
Optional extras	
Inner frame Heki 2 deluxe	9104100241
Spoiler Heki 1-4, 800 mm	9104100236
Spoiler Heki 1–4, 1100 mm	9104100237

## **Dometic** SEITZ



#### Midi Heki -

#### for motorhomes and caravans

The large roof opening [700  $\times$  500 mm] allows optimum ventilation and light conditions. Easy to use with lever, crank or electric system.

- Inner frame with blackout and fly screen, [can be adjusted separately]
- Available with or without forced ventilation
- Maximum opening angle:45° [Lever model], 60° [crank and electric models]
- Three positions [Lever model]; variable opening [crank and electric models]
- Double acrylic glazing
- For roof thicknesses of 25 to 60 mm



#### Mini Hekiplus -

#### for motorhomes and caravans

This small roof window fits neatly into the roof opening for the standard size of 400 x 400 mm and provides maximum light.

- Inner frame with blackout and fly screen, [can be adjusted separately]
- The glass dome is easy to adjust using the handy crank system
- Available with or without forced ventilation
- Maximum opening angle: approx. 50°
- Three positions: fully open, ventilation position, bad weather position
- Double acrylic glazing
- For roof thicknesses of 25 to 60 mm



#### Mini Heki S-

#### for caravans

Small roof windows, great effect: Mini Heki S are designed for standard roof openings [400 x 400 mm].

- Inner frame with blackout and fly screen, [can be adjusted separately]
- Easy to use with handles
- Forced ventilation
- Maximum adjustable height: approx. 80 mm
- Five positions
- Single acrylic glazing
- For roof thicknesses of 23 to 60 mm

#### The midi Heki is available as a lever, hand crank or electric model









#### Fly screen frames for Midi Heki

Leaves and dirt no longer get into the vehicle and interfere with the roof window operation or the roller blind system. The fly screen can easily be retrofitted for any Midi Heki with crank or electric operation and removed again for cleaning purposes. Extremely sturdy model with aluminium profiles and UV resistant polyester material.

#### **Dometic SEITZ Hekis**

Dometic SETT2 Heris			3.42		
Model	Midi Heki	Mini Hekiplus	Mini Heki S		
Motorhomes	•	•	-		
Caravans	•	•	•		
Operation	Lever/crank/electric	Lever	Handle		
PMMA glazing - Single-glazing - Double-glazing	- •	-	• -		
Positions	3/variable/variable	3	5		
Max. opening angle	45°/60°/60°	50°	-		
12 V lamps	-	-	-		
Weight, kg	8.0/8.5/9.0	3.3	2.9		
Rain sensor	_	_	_		
Blackout screen	Single pleating	Single pleating	Single pleating		
Fly screen - Single pleats - Roller blind system	• -	• -	• -		
Forced ventilation	Possible	Possible	•		
Standard roof thickness [mm]	30-34	25-42/43-60	22-42/43-60		
Possible roof thickness [mm]	25-29/35-60*	25-60**	23-60**		
Frame material	ASA	ASA	ASA		
Frame colour	RAL 9001	RAL 9001	RAL 9001		
External space requirement [mm]	880 x 650	550 x 510	500 x 500		
Space size [mm]	700 x 500	400 x 400	400 x 400		
* Requires additional assembly set ** Requires screw bosses to be shortened					

Product	Ref. No.
Midi Heki, lever model, with forced ventilation	9104100253
Midi Heki, lever model, without forced ventilation	9104100254
Midi Heki, crank model, with forced ventilation	9104100255
Midi Heki, crank model, without forced ventilation	9104100256
Midi Heki, electric model, with forced ventilation	9104100257
Midi Heki, electric model, without forced ventilation	9104100258
Mini Hekiplus, without forced ventilation, 25-42 mm	9104100249
Mini Hekiplus, without forced ventilation, 43-60 mm	9104100250
Mini Hekiplus, with forced ventilation, 25-42 mm	9104100251
Mini Hekiplus, with forced ventilation, 43-60 mm	9104100252
Mini Heki S, 23-42 mm	9104100289
Mini Heki S, 43-60 mm	9104100290
Midi Heki assembly set, 25–29 mm	9104100261
Midi Heki assembly set, 30-34 mm	9104100262
Midi Heki assembly set, 35-42 mm	9104100263
Midi Heki assembly set, 43-52 mm	9104100264
Midi Heki assembly set, 53-60 mm	9104100265
Optional extras	
Midi Heki fly screen frame	9104100259
Mini Heki spoiler	9104100260
Midi Heki spoiler, 800 mm	9104100236

## Individual window solutions for any vehicle

#### S4 series: tailor-made by the market leader

Looking for a quality framed window solution for your motorhome or caravan? Then we recommend the hinged and sliding windows from the Dometic SEITZ S4 series. They come with excellent references. After all, they were designed by the international market leader for polyurethane and aluminium window systems and have been installed countless times already. They stand for high functionality, first-rate quality, easy operation and are available in any conceivable size. The window you want is guaranteed to be there!



#### The benefits of S4 windows

- Convenient one-hand operation: fly screen and blackout roller blinds can be clipped together and adjusted with one hand at the same time.
- Easy handling in different positions
- High degree of insulation:
   blackout roller blinds with aluminium coating
- Quick and easy installation
- Robust quality with double acrylic glazing
- Highly versatile: for wall thicknesses of 26-41 mm
   [fitted by shortening the inner frame]
- Sliding window with left or right models
- Large range of sizes



S4 hinged windows with polyurethane frames

# **S4 hinged window** – the complete system

Proven millions of times: complete windows for motorhomes and caravans with telescopic hinges for convenient ventilation and built in blackout roller blinds and fly screens. This outstanding insulation corresponds to construction standards for homes. Security locking system prevents windows from being opened on the outside.



S4 sliding windows with polyurethane frames

## S4 sliding window -

#### first choice

The classic model with acrylic glass panes and locking system. The front pane [from the driver's perspective] is adjustable, the rear pane is fixed. External and internal frames are screwed together from the inside and provide durable and effective insulation.

#### **Dometic SEITZ S4 windows**

Polyurethane window frames

3.42

Size	Overall size	Opening size	Hinged window size	Weight	Hinged window	Sliding window left	Sliding window right
WxH	WxH	WxH	WxH	kg	Ref. No.	Ref. No.	Ref. No.
350 x 500	393 x 531	343 x 498	254 x 354	4.1	9104100001	_	1 -
500 x 300	544 x 330	499 x 298	404 x 154	4.0	9104100002	_	_
500 x 350	544 x 380	500 x 348	404 x 204	4.2	9104100003	_	_
500 x 450	544 x 480	500 x 448	404 x 304	5.0	9104100004	9104100141	9104100142
500 x 500	544 x 531	499 x 499	404 x 354	5.7	9104100005	-	_
500 x 600	544 x 631	499 x 599	404 x 454	6.0	9104100006	_	_
550 x 550	594 x 581	549 x 549	454 x 404	5.7	9104100007	_	_
550 x 580	594 x 611	548 x 578	454 x 434	6.3	9104100008	9104100143	9104100144
550 x 600	594 x 631	549 x 599	454 x 454	6.1	9104100009	_	_
600 x 350	644 x 380	599 x 348	504 x 204	5.0	-	9104100145	9104100146
600 x 500	644 x 531	599 x 498	504 x 354	6.1	9104100010	9104100147	9104100148
600 x 600	644 x 631	599 x 599	504 x 454	7.0	9104100011	9104100149	9104100150
650 x 300	695 x 330	650 x 298	554 x 154	4.8	9104100012	3104100143	3104100100
700 x 300	745 x 330	700 x 298	604 x 154	5.3	9104100012	9104100151	9104100152
700 x 350 700 x 350	745 x 380			5.7	9104100013	9104100131	9104100132
700 x 350 700 x 400	745 x 380 745 x 430	699 x 347 702 x 398	604 x 204 604 x 254	6.1	9104100014	9104100153	9104100154
700 x 450	745 x 481	702 x 448	604 x 304	6.5	9104100016	9104100155	9104100156
700 x 500	745 x 531	700 x 498	604 x 354	7.0	9104100017	0404400457	0101100150
700 x 550	745 x 581	700 x 549	604 x 404	7.4	9104100018	9104100157	9104100158
700 x 600	745 x 631	702 x 599	604 x 454	7.7	9104100019	9104100159	9104100160
750 x 400	797 x 430	750 x 398	654 x 254	6.4	9104100020	9104100161	9104100162
750 x 450	797 x 481	749 x 447	654 x 304	6.6	9104100021	_	_
750 x 600	797 x 431	750 x 599	654 x 454	8.2	9104100022	9104100163	9104100164
800 x 350	846 x 380	800 x 347	704 x 204	6.6	9104100023	9104100165	9104100166
800 x 450	846 x 481	801 x 450	704 x 304	7.1	9104100024	9104100167	9104100168
900 x 300	948 x 330	902 x 298	804 x 154	6.6	9104100025	9104100169	9104100170
900 x 400	948 x 430	902 x 398	804 x 254	7.5	9104100026	9104100171	9104100172
900 x 450	948 x 481	902 x 448	804 x 304	8.0	9104100027	9104100173	9104100174
900 x 500	948 x 531	902 x 499	804 x 354	8.4	9104100028	9104100175	9104100176
900 x 550	948 x 581	902 x 549	804 x 404	8.6	9104100029	9104100177	9104100178
900 x 600	948 x 631	902 x 599	804 x 454	9.2	9104100030	9104100179	9104100180
000 x 450	1048 x 481	1002 x 448	904 x 304	8.6	9104100031	-	_
1000 x 500	1048 x 531	1002 x 499	904 x 354	9.3	9104100032	9104100181	9104100182
000 x 550	1048 x 581	1002 x 549	904 x 404	10.0	9104100033	9104100183	9104100184
000 x 600	1048 x 631	1002 x 599	904 x 454	11.0	9104100034	9104100185	9104100186
000 x 800	1048 x 832	1002 x 800	904 x 654	12.0	9104100035	-	_
100 x 450	1148 x 481	1103 x 448	1004 x 304	9.9	9104100036	9104100187	9104100188
100 x 550	1148 x 581	1102 x 549	1004 x 404	10.1	9104100037	_	_
100 x 700	1148 x 733	1103 x 699	1004 x 554	11.9	9104100038	-	_
200 x 300	1248 x 330	1201 x 297	1104 x 154	8.2	9104100039	-	-
200 x 350	1249 x 380	1202 x 347	1104 x 204	8.8	9104100040	-	_
200 x 500	1249 x 531	1203 x 500	1104 x 354	10.5	9104100041	-	_
200 x 600	1249 x 631	1201 x 599	1104 x 454	12.5	9104100042	9104100189	9104100190
200 x 700	1249 x 733	1201 x 699	1104 x 554	13.1	9104100043	-	_
200 x 800	1249 x 832	1203 x 800	1104 x 654	13.8	9104100044	-	_
300 x 550	1343 x 581	1298 x 549	1204 x 404	13.6	9104100045	9104100191	9104100192
300 x 600	1343 x 631	1297 x 599	1204 x 454	14.2	9104100046	9104100193	9104100194
450 x 550	1500 x 581	1453 x 549	1354 x 404	13.6	9104100047	-	_
1450 x 600	1500 x 631	1454 x 599	1354 x 454	14.9	9104100048	9104100195	9104100196
1450 x 700	1500 x 733	1452 x 699	1354 x 554	15.7	9104100049	-	-
1600 x 550	1650 x 581	1602 x 549	1504 x 404	15.6	9104100050	_	_
300 x 300	1650 x 631	1602 x 549	1504 x 454	16.2	9104100050	_	_

Note: All windows have a flanging radius of R 12. All measurements are in millimetres. Changes and errors reserved.

## \_\_\_\_

## Roller blinds - perfect screens







Double pleated Duette honeycomb fabric

# Dometic SEITZ blackout system for driver cabins

Screening and heat insulation perfectly combined – and assembled in a flash: Dometic SEITZ blackout systems for driver's cabins are available as faltstore from double-pleated Duette honeycomb fabric or as a front wind-screen roller blind for the Fiat Ducato 250 [07/2006 and later models]. The double-pleated Duette honeycomb fabric is particularly robust, stays in perfect shape and provides excellent insulation. The aluminium coating effectively reduces the interior temperature during the day and improves insulation from the cold at night.

- Quick and easy to assemble, without covering the ventilation slots
- Absorbs up to 99% ultra-violet rays
- High degree of insulation from heat and cold (due to internal aluminium-laminated honeycomb system)
- Variably adjustable
- High resistance compared to single pleated material

#### **Dometic SEITZ blackout system**

For the Fiat Ducato 250 model and the same design from Peugeot Boxer and Citroën Jumper [without roof section]

Product	Ref. No.
For front windscreen, pleated [left-hand drive model], grey	9104100266
For front windscreen, pleated [right-hand drive model], grey	9104100267
For side windows, pleated [left/right], grey	9104100268



# Dometic SEITZ front windscreen roller blinds

- For the Fiat Ducato 250 front windscreen and the same design from Peugeot Boxer, Citroën Jumper, as well as Fiat Ducato 230 and 244 models
- Screening and insulation due to an aluminium coating on the exterior
- Powder-coated cassette with roller blind
- Dashboard ventilation is not obstructed
- Available for left and right-hand models[250 model]

#### Dometic SEITZ front windscreen roller blinds

3.42

Product	Ref. No.
Fiat Ducato 250 model and the same design from Peugeot Boxer, Citroën Jumper [without roof] left-hand drive right-hand drive	9104100269 9104100270
Fiat Ducato 230 model [from 1994 and later], Fiat Ducato 244 model [2002 and later] beige [left-hand drive] grey [left-hand drive]	9104100233 9104100234

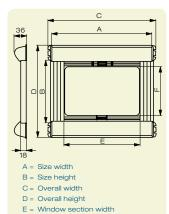


#### Mini-double cassette roller blind 1302

Intelligent design for perfect comfort when you're on the road: fly screen and blackout roller blind can be joined together and then adjusted at the same time. Alternatively, the roller blind can be used separately in three positions. The special cassette design provides additional ventilation: it allows the air to circulate between the glass pane and the roller blind when it is pulled down to ensure your privacy and protection from insects at the same time.

- Night-time security: when the roller blind is pulled down, a gap is left to allow the air to circulate through the fly screen
- Easy assembly: the fly screen at the top, the blackout screen at the bottom of the window
- Excellent insulation with aluminium coating
- Highly versatile: vertical guide rails can be shortened
- Also available for roof windows

#### Dometic SEITZ Mini-double cassette roller blind/roof window roller blind 1302 3.42



F = Window section height

Standard size for Mini double cassette roller blind						
Size A [mm]	Size B [mm]	Size C [mm]	Size D [mm]	Size E [mm]	Size F [mm]	Weight [kg]
630	700	658	790	580	650	1.30
680	700	708	790	630	650	1.35
730	700	758	790	680	650	1.41
780	700	808	790	730	650	1.47
830	700	858	790	780	650	1.53
930	700	958	790	880	650	1.65
1030	700	1058	790	980	650	1.77
1130	700	1158	790	1080	650	1.89
1230	700	1258	790	1180	650	2.00
1330	750	1358	840	1280	700	2.15
1430	750	1458	840	1380	700	2.27
1480	750	1508	840	1430	700	2.33
1530	750	1558	840	1480	700	2.39
Special size for	roof opening					
480	500	508	590	430	450	0.96
540	500	568	590	490	450	1.09
580	600	608	690	530	550	1.19

Product	Ref. No.	Product	Ref. No.		
Mini-double cassette roller blind 1302, grey-white		Mini-double cassette rolle	Mini-double cassette roller blind 1302, pearl white		
630 x 700 mm	9104100052	630 x 700 mm	9104100065		
680 x 700 mm	9104100053	680 x 700 mm	9104100066		
730 x 700 mm	9104100054	730 x 700 mm	9104100067		
780 x 700 mm	9104100055	780 x 700 mm	9104100068		
830 x 700 mm	9104100056	830 x 700 mm	9104100069		
930 x 700 mm	9104100057	930 x 700 mm	9104100070		
1030 x 700 mm	9104100058	1030 x 700 mm	9104100071		
1130 x 700 mm	9104100059	1130 x 700 mm	9104100072		
1230 x 700 mm	9104100060	1230 x 700 mm	9104100073		
1330 x 750 mm	9104100061	1330 x 750 mm	9104100074		
1430 x 750 mm	9104100062	1430 x 750 mm	9104100075		
1480 x 750 mm	9104100063	1480 x 750 mm	9104100076		
1530 x 750 mm	9104100064	1530 x 750 mm	9104100077		
Roof roller blind, grey white		Roof roller blind, pearl wh	ite		
480 x 500 mm	9104100078	480 x 500 mm	9104100081		
540 x 500 mm	9104100079	540 x 500 mm	9104100082		
580 x 600 mm	9104100080	580 x 600 mm	9104100083		

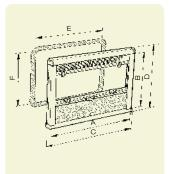


#### Combination cassette roller blind 38

This product combines a fly screen and a roller blind all in one system. Slots in the cassette provide additional ventilation: they allow the air to circulate between the window and the roller blind when it is pulled down. The roller blind has an aluminium coating on the exterior to maximise insulation. The guide rails at the side can be shortened as required. Blackout roller blind and fly screen can also be used separately.

- Easy to use with one hand and for fixing in a variety of positions
- Blackout roller blinds and fly screen combined, variably adjustable

#### Dometic SEITZ combination cassette roller blind 38



A = Size width
B = Size height
C = Overall width
D = Overall height

- E = Window section width
  F = Window section height
- Standard size Size C [mm] Size A [mm] Size B [mm] Size D [mm] Size E [mm] Size F [mm] Weight [kg] 1.95 2.05 2.12 2.21 2.29 2.46 2.63 2.81 2.98 3.53 3.72 3.82 3.91 4.09 4.29

Product	Ref. No.	Product	Ref. No.	
Combination cartridge rol	ler blind 38, beige	Combination cartridge rol	ler blind 38, grey	
630 x 700 mm	9104100084	630 x 700 mm	9104100098	
680 x 700 mm	9104100085	680 x 700 mm	9104100099	
730 x 700 mm	9104100086	730 x 700 mm	9104100100	
780 x 700 mm	9104100087	780 x 700 mm	9104100101	
830 x 700 mm	9104100088	830 x 700 mm	9104100102	
930 x 700 mm	9104100089	930 x 700 mm	9104100103	
1030 x 700 mm	9104100090	1030 x 700 mm	9104100104	
1130 x 700 mm	9104100091	1130 x 700 mm	9104100105	
1230 x 700 mm	9104100092	1230 x 700 mm	9104100106	
1330 x 800 mm	9104100093	1330 x 800 mm	9104100107	
1430 x 800 mm	9104100094	1430 x 800 mm	9104100108	
1480 x 800 mm	9104100295	1480 x 800 mm	9104106411	
1530 x 800 mm	9104100095	1530 x 800 mm	9104100109	
1630 x 800 mm	9104100096	1630 x 800 mm	9104100110	
1730 x 800 mm	9104100097	1730 x 800 mm	9104100111	

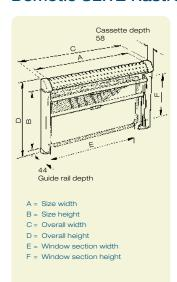


#### Rastrollo 2000

Designed for installing above the window, this roller blind is the perfect solution for windows without frames. It is fitted with a fly screen and a shade for sun protection – both of which can be adjusted in a variety of positions. Integrated slots provide ample ventilation, even when the roller blind is pulled down.

- Space-saving assembly above the window
- Excellent insulation with aluminium coating
- Highly versatile: vertical guide rails can be shortened
- Highly-effective insect protection

#### **Dometic SEITZ Rastrollo 2000**



Standard size						
Size A [mm]	Size B [mm]	Size C [mm]	Size D [mm]	Size E [mm]	Size F [mm]	Weight [kg]
630	700	670	794	600	650	1.52
680	700	720	794	650	650	1.57
730	700	770	794	700	650	1.63
780	700	820	794	750	650	1.68
830	700	870	794	800	650	1.74
930	700	970	794	900	650	1.85
1030	700	1070	794	1000	650	1.96
1130	700	1170	794	1100	650	2.06
1230	700	1270	794	1200	650	2.17
1330	800	1370	894	1300	750	2.37
1430	800	1470	894	1400	750	2.48
1480	800	1520	894	1500	750	2.53
1530	800	1570	894	1500	750	2.59
1580	800	1620	894	1550	750	2.60
1630	800	1670	894	1600	750	2.70
1730	800	1770	894	1700	750	2.81
1830	800	1870	894	1800	750	2.92
1930	800	1970	894	1900	750	3.02

Product	Ref. No.	Product	Ref. No.
Rastrollo 2000, pearl white		Rastrollo 2000, grey white	
630 x 700 mm	9104100113	630 x 700 mm	9104100127
680 x 700 mm	9104100114	680 x 700 mm	9104100128
730 x 700 mm	9104100115	730 x 700 mm	9104100129
780 x 700 mm	9104100116	780 x 700 mm	9104100130
830 x 700 mm	9104100117	830 x 700 mm	9104100131
930 x 700 mm	9104100118	930 x 700 mm	9104100132
1030 x 700 mm	9104100119	1030 x 700 mm	9104100133
1130 x 700 mm	9104100120	1130 x 700 mm	9104100134
1230 x 700 mm	9104100121	1230 x 700 mm	9104100135
1330 x 800 mm	9104100122	1330 x 800 mm	9104100136
1430 x 800 mm	9104100123	1430 x 800 mm	9104100137
1480 x 800 mm	9104100296	1480 x 800 mm	9104106410
1530 x 800 mm	9104100124	1530 x 800 mm	9104100138
1580 x 800 mm	9104100297	1580 x 800 mm	9104106413
1630 x 800 mm	9104100125	1630 x 800 mm	9104100139
1730 x 800 mm	9104100126	1730 x 800 mm	9104100140
1830 x 800 mm	9104100298	1830 x 800 mm	9104100314
1930 x 800 mm	9104100299	1930 x 800 mm	9104100315

3.42



Dometic SEITZ spring roller blind

#### For windows without frames

The roller blind is fitted with a head fixture and has a tab at the bottom for easy use. It provides a simple but effective system as a sun screen and for privacy in the driver's cabin.

- The roller blind can be shortened in width.
- Available with grey or sand-coloured roller blind, each with aluminium coating.

# A B

grey

Product [W x H] mm	Weight [kg]	Ref. No.	Product [W x H] mm	Weight [kg]	Ref. No.
Spring roller blind, alu-	sand		Spring roller blind, grey		
770 x 700 mm	0.45	9104100218	770 x 700 mm	0.45	9104100206
920 x 700 mm	0.51	9104100219	920 x 700 mm	0.51	9104100207
970 x 700 mm	0.53	9104100220	970 x 700 mm	0.53	9104100208
1120 x 800 mm	0.58	9104100221	1120 x 800 mm	0.58	9104100209
1270 x 800 mm	0.65	9104100222	1270 x 800 mm	0.65	9104100210
1320 x 800 mm	0.79	9104100223	1320 x 800 mm	0.79	9104100211
1370 x 800 mm	0.81	9104100224	1370 x 800 mm	0.81	9104100212
1520 x 800 mm	0.88	9104100225	1520 x 800 mm	0.88	9104100213
1620 x 800 mm	0.93	9104100226	1620 x 800 mm	0.93	9104100214
1720 x 800 mm	0.98	9104100227	1720 x 800 mm	0.98	9104100215
1820 x 800 mm	1.03	9104100228	1820 x 800 mm	1.03	9104100216
1920 x 850 mm	1.08	9104100229	1920 x 850 mm	1.08	9104100217

Outside

alu-sand

A = Size width
B = Size height





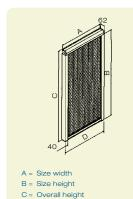
#### **Dometic SEITZ fly screen**

Let the fresh air in and keep the insects out – you can do that with the clever, economical fly screen solution from Dometic SEITZ. The aluminium frame is simply attached to the top half of the door, which can be opened separately.

- Durable, powder-coated aluminium frame
- Sturdy, glass-fibre reinforced insect fly screen
- Extremely easy to use
- Low space requirement [only 62 mm deep]
- Available in two standard sizes

#### Dometic SEITZ fly screen for two-pice entrance doors


3.42



D = Overall width

Size A [mm]	Size B [mm]	Size C [mm]	Size D [mm]	Weight [kg]
580	1100	1165	592	2.8
615	1100	1165	627	2.8

Product	Ref. No.
580 x 1100	9104100238
615 x 1100	9104100239



#### **Dometic SEITZ safety net**

Children love messing about on the bed. With this safety net, you can rest assured that they will be safe. It is attached to the slatted base with four screws and with two straps on the ceiling and can be dismantled in a matter of seconds.

- Meets the standards of the automobile industry
- For heights of up to 900 mm
- Available in two standard sizes[W x H]: 1500 x 580 mm and 1800 x 580 mm

#### Dometic SEITZ safety net

Product [W x H] mm	Ref. No.
1500 x 580	910410023
1800 x 580	9104100232



#### **Dometic SEITZ clothes drier**

Where do you hang all your wet swimming things and tea towels and the T-shirts and socks you just quickly washed? They quickly dry again on the pull-out adjustable clothes drier from Dometic SEITZ. Three hanging rails and an especially sturdy towel rail are available. Only a small amount of space is required for mounting and when not in use, the clothes drier is easily folded together.

- One aluminium towel rail
- Three galvanised steel, plastic-coated rails
- Aluminium cover for the rails
- Anti-corrosion design
- Can be pulled out and folded away
- Minimum space requirement
- Supplied with two aluminium wall brackets

## 





# Dometic SEITZ acrylic glass polish, special cloth and cleaning agent

This cleaning agent for regular cleaning removes all types of dirt, even grease and nicotine film. It prevents static build-up and dust accumulation without using a solvent. Using the acrylic glass polish and a special cloth can remove blind spots and light scratches.

Dometic SEITZ		3.42
Product	Ref. No.	
Acrylic glass polish	9104100242	
Special cloth	9104100243	
Acrylic glass cleaner	9104100244	



#### Dometic SEITZ SK 4 service-hatch

Spray cast from weatherproof ASA. This is fitted in the opening on the vehicle without screws [for vertical and horizontal assembly].

- Equipped with multi-point locking and closing system [except size 375 x 305 mm]
- Suitable for wall thicknesses of 23 to 42 mm
- Available in five different sizes



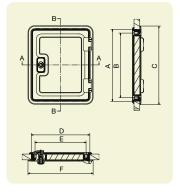
#### **Dometic SEITZ SK 5 service-hatch**

The attractive design of this weather-resistant service hatch blends in to the exterior of your recreational vehicle. No need for screws for this simple assembly. Vertical or horizontal assembly possible.

- Hinges on the inside
- Integrated ventilation for Dometic cassette toilet [360 x 310 mm]
- Secure multi-point locking and closing system
- Available in four different sizes
- Suitable for wall thicknesses of 23-36 mm

#### **Dometic SEITZ SK 4**

Service hatches for your motorhome or caravan



Size	_	<b>Width size</b> hinge side	Height size		Wall thickness	Weight kg*	Ref. No.		
	Size A	Size B	Size C	Size D	Size E	Size F			
375 x 305	375	335	409	305	265	338	23-32	0.99	9104100197
700 x 305	700	660	734	305	265	338	23-32	1.45	9104100198
700 x 405	700	660	734	405	365	438	23-42	1.65	9104100199
1000 x 305	1000	960	1034	305	265	338	23-42	2.00	9104100200
1000 x 405	1000	960	1034	405	365	438	23-42	2.20	9104100201

\* Weight without cover

All sizes in mm. Changes and errors reserved.

A = Space size in width

B = Clearance in width

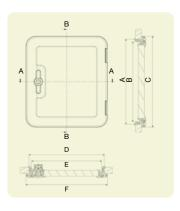
C = Overall width

D = Space size in height

E = Clearance size F = Overall height

#### Dometic SEITZ SK 5

Service hatches for your motorhome or caravan



Size	Width size [hinge side]			Height size		Wall thickness	Weight kg*	Ref. No.	
	Size A	Size B	Size C	Size D	Size E	Size F			
360 x 310	360	337	385	310	288	335	23-36	0.90	9104100202
650 x 350	648	625	673	348	326	373	23-36	1.30	9104100203
750 x 300	748	725	773	298	276	323	23-36	1.40	9104100204
1000 x 420	998	960	1023	418	396	443	23-36	2.00	9104100205

\* Weight without cover

All sizes in mm. Changes and errors reserved.

A = Space size in width

B = Clearance in width

C = Overall width

D = Space size in height

E = Clearance size

F = Overall height

3.42

## **Dometic**



## Clean performance!

#### Powerful, compact and concealed

The central vacuum cleaning system from Dometic is barely the size of a shoebox. And can be so perfectly integrated into unused stowage spaces that only a small "socket" remains visible. The unit switches on automatically when the vacuum hose is inserted into this opening. When the hose is pulled out after the work is done, it switches off and the flap over the socket closes by itself [spring mechanism].

#### Cleanliness and hygiene on board

The flexible 12-metre hose of the CV 2004 reaches into the furthest corners, and a variety of brushes and nozzles remove the dirt from even the smallest gaps. The innovative triple filter system and the powerful motor also ensure that the air is cleaned efficiently.



The 12 metre long hose reaches in to the farthest corners.



Invisible from the outside: the vacuum cleaner can be kept in a storage compartment or in the garage.



When the vacuum hose is connected, the vacuum cleaner starts automatically.

#### Dometic CV 2004

Central vacuum cleaner system for motorhomes





#### Features & functions

- Efficient and hygienic thanks to a powerful motor and triple filter system
- Ideal for concealed installation in storage compartments
- Can be installed horizontally or vertically
- Flexible 12-metre hose
- Diverse brushes and nozzles included

Input voltage	230 volts
Current consumption	5.5 A
Power input	1200 watt
Vacuuming performance	2500 mm water column
Material	Plastic housing
Colour	Black
Size [W x H x D]	Front panel: 243 x 460 x 30 mm Housing: 209 x 413 x 100 mm
Weight	3.7 kg

#### **NEW**

3.31

**Concealed installation** 

Inconspicuous vacuum hose socket

Automatic switch-on when the hose is inserted

Triple filter system

Comprehensive accessories included

**Scope of delivery:** Central unit, installation accessories, accessory bag, vacuum hose, diverse nozzles and brushes, crevice nozzle, vacuum cleaner bag

Product	Ref. No.
Dometic CV 2004	9103500002
Accessories	
Vacuum cleaner bag [5 pieces]	9103500005



Changing the dust bag: as easy as a vacuum cleaner at home



Series standard: comprehensive accessories for any [suction] situation

# Battery-operated wet-and-dry vacuum cleaner

Get rid of that dirt!

grated battery - no need for an external power supply. slots in to the boot or vehicle interior, the garage or the And it's strong enough to get rid of the most ground in dirt. Even liquids are no problem for the combined wet-and-dry cleaner. It doesn't require much room for

**The handy vacuum cleaner comes complete with inte**- storage, either: small and compact, the handy gadget storeroom.

#### WAECO PowerVac PV 100 3.31

Wet/dry vacuum cleaner with 12-volt rechargeable battery



#### **Features & functions**

- Handy, battery-powered vacuum cleaner for mobile use in cars, motorhomes, caravans,
- > Maximum mobility with rechargeable 12-volt battery
- > Can be recharged from 12 and 230 volts
- > Easy-to-clean dust container and fabric filter
- Cleaning power: 400 mm water column

Scope of delivery: vacuum cleaner, hose, attachments for upholstery, rugs and narrow gaps, carrying strap, mains adapter, 12-volt charging cable, operating instructions

Product	Ret. No.
PowerVac PV 100	PV-100





#### Perfect cleaning performance!

The WAECO PowerVac battery gives you 18 minutes of uninterrupted **operation.** Then it's time to connect it to the mains for recharging. Using the connection that is part of the set, recharging takes between 10 and 14 hours. The process is electronically controlled and completed to prevent overcharging. The vacuum cleaner comes with a 3.8 litre dust container and reusable fabric filter, both of which are simply taken off for emptying and cleaning.

## Top cleaning power – minimal power consumption

What many of us don't know is that you can't judge a vac's cleaning power by its watt rating alone. Much more relevant is the generated under-pressure measured in millimetres of water column. This is where the PowerVac scores excellent results. Compared with a 1200-watt high-tech vacuum cleaner, which generates about 1,500 mm of water column, the battery vac achieves a proud 400 mm at a modest power consumption of 90 watts!



vacuum cleaning



rugs and upholstery



dust container and fabric filter



for narrow gaps

## Good to know you are safe and sound

MagicSafe gas detector

How do you know if gas from an on-board supply has leaked into your vehicle? Probably only when it is too late ... The WAECO MagicSafe gas detector protects you. It reliably detects the presence of narcotic gases in the atmosphere and immediately triggers the alarm: the integrated buzzer emits an audible signal and the red LED blinks. Simultaneously, the output relay is switched on. It can be used to activate external alarm units up to 10 A.

You can silence the audible alarm by pressing a button. The same button can be used to start the sensor's function test. Any system failure will be immediately indicated.

The sensor detects knock-out gases based on ether, chloroform, butane, ethane and trichlorethene. It automatically adjusts to the room atmosphere.







## A safe bet for storing your valuables

Dometic safes leave no point of attack for thieves and burglars. Laser-cut doors and two 18 mm steel pivots provide safe storage for your valuables while on the move. The ideal security concept for your recreational vehicle - designed by a company that sets the quality benchmarks for hotel safe security worldwide.

Compact and sturdy: the key-locking mechanical Extra security: the two automatic models Dometic models Dometic SAFE 281C and 361C provide many features for enhanced security.

- Mechanical locking system
- Laser-cut doors and frames
- Tight tolerances between door and frame
- Door locking with two 18 mm steel pivots
- Flexible installation: horizontal or vertical
- Available in two sizes: compact safe or laptop format

SAFE MD 281C and MD 361C meet highest demands in terms of operating comfort and design.

- Automatic motor locking
- Electronic locking by code entry with 5-minute memory function
- Illuminated LED display
- Emergency access with masterkey
- Laser-cut doors and frames
- Tight tolerances between door and frame
- Door locking with two 18 mm steel pivots
- Flexible installation: horizontal or vertical
- Available in two sizes: compact safe or laptop format

3.34

#### Dometic SAFE 281C / 361C

Safes with mechanical locking system For secure storage of valuables in vehicles



	281C	361C			
Capacity	8.3 litres	24.5 litres			
Net weight	6.5 kg	12.7 kg			
Dimensions [W x H x D]	280 x 165 x 235 mm	360 x 190 x 410 mm			
Steel wall thickness	Door: 5.0 mm, cabinet: 1.5 mm				
Colour	Anthracite				
Quality features	Laser-cut door, very tight tolerances between door and cabinet, door locking with 2 steel pivots, robust inside hinges and locks without any plastic parts, vertical or horizontal installation				
Certification	RoHS				

Mechanical locking system

High-grade finish for maximum security

Easy key operation

Dometic SAFE 361C in laptop size

Scope of delivery: safe, 2 keys, operating instructions

Product	Ref. No.
SAFE 281C	9106600001
SAFE 361C	9106600002
<b>Optional extra</b> Fixing kit	9106600005

#### Dometic SAFE MD 281C / MD 361C

Safes with automatic locking system
For secure storage of valuables in vehicles







	MD 281C	MD 361C			
Capacity	8.3 litres	24.5 litres			
Net weight	6.5 kg	12.8 kg			
Dimensions [W x H x D]	280 x 165 x 235 mm	360 x 190 x 410 mm			
Steel wall thickness	Door: 5.0 mm, cabinet: 1.5 mm				
Colour	Anthracite				
Quality features	Automatic motor locking system [battery-powered], electronic locking with 4-digit code [changeable] and 5-minute memory function, battery-low indication, laser-cut door, very tight tolerances between door and cabinet, door locking with 2 steel pivots, vertical or horizontal installation				
Certification	RoHS, EMC				

**Scope of delivery:** safe, 2 emergency access keys, plastic door knob, 4 Duracell batteries, operating instructions

Product	Ref. No.
SAFE MD 281C	9106600003
SAFE MD 361C	9106600004
<b>Optional extras</b> Aluminium door knob	9106600006
Fixing kit	9106600005



No point of attack for burglars: laser-cut doors and frames



Flexible installation: vertical or horizontal



Functional aesthetics: illuminated LED display on MD 281C and MD 361C safes



3.34

Electronic locking by code entry with 5-minute memory function

Attractive design with illuminated LED display


High-grade finish for maximum security

> Dometic SAFE MD 361C in laptop size



Practical laptop size: Safes 361C und MD 361C















# Mobile kitchen concepts

Home-style cooking and enjoyment

## Star chef on board: your convenient mobile kitchen

No matter which dish you are preparing when you're on holiday: cooking can be a real pleasure in your mobile kitchen. Treat your family – and yourself – to a delicious meal made from fresh ingredients purchased at the local market. Or create something

fabulous from what is in the fridge. Smart kitchen technology with well-planned features and functions turns the chore of cooking into a culinary holiday treat. Enjoy it!

## Portable grills

Highly regarded by mobile hobby chefs for more than 30 years: The practical Dometic CRAMER portable grills can be easily transported anywhere and everywhere. Available in three models - with one, two or three cooking grate(s).



#### Ovens

For all kinds of delicacies: nicely rising cakes or aromatic pizzas, juicy roasts or crisp chicken, grilled dinners or quick toasts. Fully equipped. For permanent installation.



High-quality built-in solutions in a wide range of sizes and for every kind of space. Gas burners with a safety ignition system. New: Hobs with a polished glass surface.



**CRAMER Classic 1 SMEV FO211GT** 

SMEV PI8423GL

#### Hob/sink combinations

The most efficient use of worktop space in a mobile kitchen: ultracompact combination of double-burner hob and sink. Durable stainless steel. Gas burners with a safety ignition system.

#### Built-in sinks

You are bound to find a matching sink for your galley here. Round or square, sinks in various dimensions, and with drainer, too. Sturdy stainless steel design of lasting value. Models with or without a glass lid.



SMEV MO9222L

Pages 220 - 223

CRAMER CE00-MINI/BO-HI/27-I-G



**SMEV VA7306FP** 



Pages 224 - 227

**CRAMER CE09** 

#### Alcohol stove

Popular alternative to a gas cooker: a freestanding alcohol stove with one or two flame(s). Compact design - ideal for small kitchens or for picnics. Tried-and-tested and safe technology.

#### Convenience features for the on-board kitchen

Specially made for mobile use: with everything which makes kitchen equipment perfect at home. From the innovative air recirculation cooker hood and dishwashers to car kettles.



**ORIGO 3000** 



Dometic CK 2000



Dometic DW 2440S



Pages 230 - 237

WAECO PerfectCoffee MC08



## Make grilling and cooking a joy to take anywhere

Once you've used one, you'll never want to go without one again: the practical Dometic CRAMER portable grills have been warmly recommended by all fresco chefs for over 30 years. The operate using gas, and are set up and ready to use in a trice. The meat can go on the grill while the side dishes are sizzling on one, two or three cooking grate(s). Thanks to the top-mounted burner, there's neither smoke, ash nor sparks - you can enjoy perfect barbecues absolutely anywhere!

#### **Dometic CRAMER Classic 1**

Portable grill with three cooking grates



Gas pressure	regulator not	
ncluded		

Product	Ref. No.
Test mark	CE
Weight	10 kg
Dimensions [W x H x D]	300 x 630 x 120 mm [closed] Drip tray with rack [B x T]: 600 x 290 mm
Quality features	Stainless steel burner and cooking grates, easy to set up and pack away, steel case for ease of transport, 4 stable support legs, roasting spit with 2 meat holders, oven rack holder, grill pan with tray and heat-insulated handle, aluminium drip tray, gas supply hose
Side panels	Aluminium
Colour of case	Anthracite
Number of burners	3
Gas supply pressure	30 mbar for a gas socket; 50 mbar for bottled gas
Gas consumption	385 g/h
Power rating	5300 watts

Dometic CRAMER Classic 1, 50 mbar Dometic CRAMER Classic 1, 30 mbar only approved for connection to a gas socket [coupling] Dometic CRAMER Classic 1, 30 mbar

More country-specific models on request.

9103300043 D, CH, A

9103300055 D, CH, A 9103300071 UK, I, S

3.37

No smoke, ash or sparks are produced

> Cook and grill at the same time

Compact "suitcase" design: easy to transport

Stainless steel burner and cooking grate

#### Dometic CRAMER Classic 2 Portable grill with two cooking grates



Gas pressure regulator not included

4300 watts
320 g/h
30 mbar for a gas socket; 50 mbar for bottled gas
2
Anthracite
Aluminium
Stainless steel burner and cooking grates, easy to set up and pack away, steel case for ease of transport, 4 stable support legs, roasting spit with 2 meat holders, oven rack holder, grill pan with tray and heat-insulated handle, aluminium drip tray, gas supply hose
300 x 500 x 120 mm [closed] Drip tray with rack [B x T]: 506 x 290 mm

lest mark	CE		
Product			
Dometic CRAMER Classic 2, 5	0 mbar	9103300009	D, CH, A
Dometic CRAMER Classic 2, 3 only approved for connection t		9103300026	D, CH, A
Dometic CRAMER Classic 2, 3	0 mbar	9103300126	UK, I, S

#### Dometic CRAMER Trekki Portable grill with one cooking grate

More country-specific models on request.

Weight



Gas pressure regulator not included

	30 mbar	50 mbar
Power rating	1800 watts	2200 watts
Gas consumption	130 g/h	160 g/h
Gas supply pressure	30 mbar for a gas socket	50 mbar for bottled gas
Number of burners	1	1
Colour of case	Aluminium	
Side panels	Aluminium	
Quality features	Stainless-steel burner, aluminium cooking grate, easy to set up and pack away, aluminium case for ease of transport, grill tray holder, gas supply hose	
Dimensions [W x H x D]	200 x 260 x 75 mm [closed] Rack [B x T]: 215 x 165 mm	
Weight	1.4 kg	
Test mark	CE	

Product	Ref. No.	
Dometic CRAMER Trekki, 50 mbar	9103300000	D, CH, A
Dometic CRAMER Trekki, 30 mbar only approved for connection to a gas socket [coupling]	9103300006	D, CH, A
Dometic CRAMER Trekki, 30 mbar	9103300127	UK, I, S
More country-specific models on request.		

#### 3.37



No smoke, ash or sparks are produced

> Cook and grill at the same time

Compact "suitcase" design: easy to transport

Stainless steel burner and cooking grate

#### 3.37



No smoke, ash or sparks are produced

Cook and grill at the same time

Compact "suitcase" design: easy to transport

Aluminium cooking grate, stainless steel burner

3.37

#### **Dometic CRAMER accessories**



Side shelves for grill



Grill rack midi



Grill rack maxi



grill motor

#### Side shelves for grill

Suitable for all CRAMER gills, attached to the side of the grill, supplied in pairs, chromed tray holder, dimensions [W  $\times$  D] approx. 270  $\times$  170 mm

#### Grill rack midi

Rack width: 320 mm, for all grills with 35 - 48 cm inside width, for 2-burner grills

#### Grill rack maxi

Rack width: 480 mm, for all grills with 52 - 62 cm inside width, for 3-burner grills

#### 1.5-volt battery grill motor

For 1.5-volt batteries, RFI suppressed, battery not included

#### Combination grill motor

For either 230-volt mains or 1.5-volt battery, batteries not included

Product	Ref. No.
Side shelves for grill	9103300804
Grill rack midi	9103300800
Grill rack maxi	9103300801
1.5-volt battery grill motor	9103300802
Combination grill motor	9103300807



## Mobile alcohol stoves

If you would rather cook using alcohol than with gas, the Dometic ORIGO range has something for you. Dometic ORIGO alcohol stoves are ideal for those really tight on-board kitchens or for picnics in the open. One or two burners, super-compact design, easy to stow away again after meals. Tried-and-tested, safe and high-performance technology. Stainless steel, high-quality finish and easy to clean.

#### 3.33/3.32 **Dometic ORIGO 1500** Single-burner free-standing alcohol stove **Burning time** approx. 4.5 hours **NEW** Number of burners **Burner capacity** 2000 watts Compact design -**Boiling time** 10 minutes for 1 litre of water easy to stow away Tank capacity Dimensions [W x H x D] 236 x 137 x 262 mm Ideal for indoor Weight 3.4 ka and outdoor use High cooking power on all burners Easy access to the alcohol-fuel container simple and safe to fill Comprehensive accessories which can **Dometic ORIGO 3000** be ordered separately Double-burner free-standing alcohol stove **Burning time** approx. 4.5 hours Number of burners **Burner capacity** 2000 watts per burner **Boiling time** 10 minutes for 1 litre of water 1.2 litres per tank Tank capacity Dimensions [W x H x D] 464 x 137 x 262 mm Weight 6.3 kg **Cutting boards** Dometic ORIGO 1500 9103303880

9103303882

9103303988

9103303985 9103303993

9103303996

9103303995

Dometic ORIGO 3000

Cutting board 3000

Optional extras Cutting board 1500

Flame spreader

Rubber gasket

## Heater and stove all in one

**Need some extra heat in your awning?** The ORIGO 5100 is the ideal back-up heater. Small, lightweight and extremely efficient, it provides 1500 watts for fast additional heat. With the lid removed it can be used as a stove. It will boil a litre of water in 15 minutes and is also great for keeping food warm. Using alcohol as fuel, ORIGO 5100 is pressure-free and absolutely safe in operation.

## **Dometic ORIGO 5100** 3.32 Alcohol heater / stove **Burning time** approx. 5 hours **NEW** Number of burners **Burner capacity** 1500 watts Ideal for indoor **Boiling time** 15 minutes for 1 litre of water and outdoor use Tank capacity 285 x 150-285 mm Dimensions [W x H] Heater and stove all Weight 2.5 kg in one Can also be used for keeping food warm 1500 watts output in heater mode

9103303920

9103303994



Dometic ORIGO 5100

Fuel tank





## Baking and grilling with perfect design

Nicely rising cakes or aromatic pizzas, juicy roasts or crisp chickens, grilled dinners ... you can create the most delightful delicacies with your exclusive SMEV and Dometic CRAMER oven on board. Setting the temperature and grill function (except CMBOA) is easy and comfortable. Baking tray and rack included. The ovens are easy to use and install. Space-saving features for your vehicle – and a big step forward for mobile cooking convenience!



#### **SMEV FO211GT**

Oven with grill



Voltage	12 volts DC [electric ignition]
Oven output	1.0 kW
Grill output	1.3 kW
Gas consumption oven	73 g/h
Gas consumption grill	95 g/h
Gas supply pressure	30 mbar
Total output	2.3 kW
Total consumption	168 g/h
Oven capacity	20 litres
Quality features	Thermostat, interior light, electronic 12-volt ignition, safety ignition system, grill included, easy-clean door and interior, bottom-hinged door, chimney connection, rotary tray, multi-layered door. Stainless steel baking tray and oven grid included with each unit, glass door with safety locking
Dimensions [W x H x D]	530 x 310 x 410 mm
Built-in dimensions [W x H x D]	504 x 283 x 460 mm
Weight	13.2 kg
Test mark	CE



3.38

Gas

**Thermostat** 

Interior light

Electronic 12-volt ignition

Safety ignition system

Grill included

Oven doors with safety locking

#### NEW

Rotary tray and highly insulated multi-layer door

#### SMEV FO311GT Oven with grill



Voltage	12 volts DC [electric ignition]
Oven output	1.0 kW
Gas consumption oven	73 g/h
Grill output	1.3 kW
Gas consumption grill	95 g/h
Gas supply pressure	30 mbar
Total output	2.3 kW
Total consumption	168 g/h
Oven capacity	30 litres
Quality features	Thermostat, interior light, electronic 12-volt ignition, safety ignition system, grill included, easy-clean door and interior, bottom-hinged door, chimney connection, rotary tray, multi-layered door. Stainless steel baking tray and oven grid included with each unit. Glass door with safety locking
Dimensions [W x H x D]	530 x 430 x 415 mm
Built-in dimensions [W x H x D]	500 x 410 x 460 mm
Weight	19.5 kg
Test mark	CE
Product	Ref No.

9102302150

9102302151

SMEV FO211GT

SMEV FO311GT

3.37

#### **Dometic CRAMER CBCG**

Oven with grill



Voltage	12 volts DC [electric ignition]
Oven output	1.2 kW
Grill output	1.6 kW
Gas consumption oven	85 g/h
Gas consumption grill	115 g/h
Gas supply pressure	30 mbar
Total output	2.8 kW
Total consumption	200 g/h
Oven capacity	32 litres
Quality features	Panorama door made of heat-resistant glass, thermostat, electric 12-volt ignition, grill included, easy-clean door and interior, interior light, bottom-hinged door, enamelled baking tray, stainless steel over rack and roasting spit
Dimensions [W x H x D]	528 x 430 x 422 mm
Built-in dimensions [W x H x D]	462 x 484 x 422 mm
Weight	18.4 kg
Test mark	CE



Gas

Heat-resistant glass panorama door

Thermostat

Electronic 12-volt ignition

Easy-clean door and interior

Interior light

Grill and roasting spit [CBCG]

#### **Dometic CRAMER CMBOA**

Oven



Voltage	12 volts DC [electric ignition]
Oven output	1.1 kW
Gas consumption oven	80 g/h
Gas supply pressure	30 mbar
Oven capacity	18 litres
Quality features	Panorama door made of heat-resistant glass, thermostat, electric 12-volt ignition, grill included, easy-clean door and interior, interior light, bottom-hinged door, enamelled baking tray and pan, stainless steel oven rack and roasting spit
Dimensions [W x H x D]	410 x 310.8 x 489.7 mm
Built-in dimensions [W x H x D]	398 x 304 x 490 mm
Weight	13.7 kg
Test mark	CE

Product	Ref. No.
Dometic CRAMER CBCG	9103300491
Dometic CRAMER CMBOA	9103300500



## Optimal protection for the hob

When you need to cook with two or three burners in narrow spaces - the SMEV and Dometic CRAMER hobs make it possible. The hob is installed flush with the worktop. Ergonomically positioned controls keep you in perfect command of the cooking process. The new polished glass surface make them not only eye-catching, but also child's play to clean. If no pots are on the hob you can close the glass lid to gain additional workspace - and protect your hob at the same time.



#### SMEV PI8023GL

3-burner hob with glass lid and glass surface



Voltage	12 volts DC [electric ignition]
Power rating	4.6 kW
Gas consumption	335 g/h
Gas supply pressure	30 mbar
Number of burners	3
Quality features	Integrated heat-resistant safety glass lid, easy-to-clean heat-resistant safety glass surface, detachable chromed pan support, enamelled burner caps, recessed controls, electronic 12-volt ignition, safety ignition system, rubber seal
Dimensions [W x H x D]	560 x 90.5 x 440 mm
Built-in dimensions [W x D]	466 x 358 mm
Weight	3.6 kg
Test mark	CE

#### SMEV PI8423GL

3-burner hob with glass lid and glass surface



Power rating 4.6 kW
<b>Gas consumption</b> 335 g/h
Gas supply pressure 30 mbar
Number of burners 3
Quality features  Integrated heat-resistant safety glass lid, easy-to-clean heat-resistant safety glass surface detachable chromed pan support, enamelled burner caps, safety ignition system, recessed controls, electronic 12-volt ignition, rubber seal
<b>Dimensions [W x H x D]</b> 590 x 160 x 350 mm
Built-in dimensions [W x D] 572 x 332 mm
Weight 6.9 kg
Test mark CE

Product	Ref. No.
SMEV PI8023GL	9102302154
SMEV PI8423GL	9102302155

#### NEW

3.38



Gas

Electronic 12-volt ignition

Safety ignition system

Integrated heat-resistant safety glass lid

Glass surface quick and easy to clean

Detachable chromed pan supports

**Enamelled burner caps** 

# Dometic CRAMER CE99-ZF460-I-G

2-burner hob with glass lid



Power rating	3.2 kW
Gas consumption	233 g/h
Gas supply pressure	30 mbar
Number of burners	2
Quality features	Integrated heat-resistant safety glass lid, detachable chromed pan supports, stainless steel burner caps, safety ignition system, recessed controls
Dimensions [W x H x D]	460 x 90 x 335 mm
Built-in dimensions [W x D]	440 x 315 mm
Weight	3.3 kg
Test mark	CE



3.37

Gas

Safety ignition system

Integrated heat-resistant safety glass lid

Detachable pan supports – easy to clean

Stainless steel burner caps

# **Dometic CRAMER CE99-DF-I-G**

3-burner hob with glass lid



Power rating	4.8 kW
Gas consumption	350 g/h
Gas supply pressure	30 mbar
Number of burners	3
Quality features	Integrated heat-resistant safety glass lid, detachable chromed pan supports, stainless steel burner caps, safety ignition system, recessed controls
Dimensions [W x H x D]	520 x 90 x 445 mm
Built-in dimensions [W x D]	510 x 435 mm
Weight	5.1 kg
Test mark	CE

# **Dometic CRAMER CE-08-DF**

3-burner hob with glass lid and glass surface





_	
Voltage	12 volts DC [electric ignition]
Power rating	4.5 kW
Gas consumption	330 g/h
Gas supply pressure	30 mbar
Number of burners	3
Quality features	2 integrated heat-resistant safety glass lid, easy-to-clean heat-resistant safety glass surface, detachable chromed pan support, enamelled burner caps, safety ignition system, recessed controls
Weight	7.2 kg
Dimensions [W x H x D]	485.5 x 86 x 485.5 mm
Built-in dimensions [W x D]	457.4 x 455.2 mm
Test mark	CE

Product	Ref. No.
Dometic CRAMER CE99-ZF460-I-G	9103300436
Dometic CRAMER CE99-DF-I-G	9103300402
Dometic CRAMER CE-08-DF	9103300502

# 3.37

# NEW



Gas

Electronic 12-volt ignition

Safety ignition system

Two integrated heat-resistant safety glass lids

Detachable chromed pan supports

Glass surface quick and easy to clean

**Enamelled burner caps** 



# Tried-and-tested base units

Space for up to four pots and pans ... ergonomic heat control with recessed-mounted, easy-to-check turning switches ... functional equipment ... in short: home-like cooking comfort. The SMEV and Dometic CRAMER hobs are remarkably compact, made from robust stainless steel and equipped with detachable pan supports and a safety ignition system.



### **SMEV PI8621RP**

1-burner built-in hob



Power rating	2.3 kW
Gas consumption	167 g/h
Gas supply pressure	30 mbar
Number of burners	1
Quality features	Detachable chromed pan support, stainless steel burner lid, Piezo ignition, safety ignition system
Dimensions [W x H x D]	240 x 102 x 320 mm
Built-in dimensions [W x D]	216 x 296 mm
Weight	1 kg
Test mark	CE



3.38

Gas

Piezo ignition

12-volt ignition [PI913]

Safety ignition system

Detachable pan

support - easy to clean

# SMEV PI909 2-burner built-in hob



Power rating	2.8 kW
Gas consumption	204 g/h
Gas supply pressure	30 mbar
Number of burners	2
Quality features	Detachable chromed pan support, enamelled burner caps, Piezo ignition, safety ignition system
Dimensions [W x H x D]	420 x 75 x 370 mm
Built-in dimensions [W x D]	386 x 336 mm
Weight	1.9 kg
Test mark	CE

# SMEV PI913

3-burner built-in hob



Voltage	12 volts DC [electric ignition]
Power rating	3.8 kW
Gas consumption	277 g/h
Gas supply pressure	30 mbar
Number of burners	3
Quality features	Detachable chromed pan support, enamelled burner caps, electronic 12-volt ignition, safety ignition system, rubber seal
Dimensions [W x H x D]	520 x 90 x 370 mm
Built-in dimensions [W x D]	486 x 336 mm
Weight	2.7 kg
Test mark	CE

Product	Ref. No.
SMEV PI8621RP	9102300033
SMEV PI909	9102300038
SMEV PI913	9102300039

3.37

# Dometic CRAMER CE88 ZF EK2000 NIRO

### 2-burner hobs



Power rating	3.2 kW
Gas consumption	233 g/h
Gas supply pressure	30 mbar
Number of burners	2
Quality features	Detachable chromed pan supports, stainless steel burner caps, safety ignition system
Dimensions [W x H x D]	450 x 50 x 325 mm
Built-in dimensions [W x D]	430 x 305 mm
Weight	1.6 kg
Test mark	CE



Gas

Detachable pan supports – easy to clean

Stainless steel burner caps

Safety ignition system

# Dometic CRAMER CE94 DF EK2000 NIRO

3-burner hobs



Power rating	4.8 kW
Gas consumption	350 g/h
Gas supply pressure	30 mbar
Number of burners	3
Quality features	Detachable chromed pan supports, stainless steel burner caps, safety ignition system
Dimensions [W x H x D]	500 x 50 x 400 mm
Built-in dimensions [W x D]	470 x 370 mm
Weight	4.1 kg
Test mark	CE

# **Dometic CRAMER CE88 VF EK2000-I**

4-burner hobs



Power rating	6.4 kW
Gas consumption	467 g/h
Gas supply pressure	30 mbar
Number of burners	4
Quality features	Detachable chromed pan supports, stainless steel burner caps, safety ignition system
Dimensions [W x H x D]	400 x 50 x 500 mm
Built-in dimensions [W x D]	370 x 470 mm
Weight	4.1 kg
Test mark	CE

Product	Ref. No.
Dometic CRAMER CE88 ZF EK2000 NIRO	9103300439
Dometic CRAMER CE94 DF EK2000 NIRO	9103300441
Dometic CRAMER CE88 VF EK2000-I	9103300437



# Elegant "kitchen centres"

Cooking and washing up in one. The compact hob/sink combinations from SMEV and Dometic CRAMER feature two or three burners as well as a sink. Once the work is done, simply fold the integrated glass lid down to expand your worktop to use for other things. The hob/sink combinations also feature a safety ignition system.



### SMEV MO9222R / MO9222L

2-burner hob/sink combination with glass lids



Voltage	12 volts DC [electric ignition]
Power rating	2.8 kW
Gas consumption	204 g/h
Gas supply pressure	30 mbar
Number of burners	2
Quality features	2 integrated heat-resistant safety glass lids, detachable chromed pot grids, enamelled burner caps, recessed controls, electronic 12-volt ignition, safety ignition system, AC 540 siphon, rubber seal, supplied with hole for tap [Ø 39 mm]
Dimensions [W x H x D]	900 x 152 x 370 mm
Built-in dimensions [W x D]	793 x 307 mm
Weight	5.8 kg
Test mark	CE



3.38

Gas

Electronic 12-volt ignition

Safety ignition system

Integrated heat-resistant safety glass lid

Detachable pan supports – easy to clean

Tap fitting inside

Enamelled burner caps

# SMEV MO8322R

MO9222L

2-burner hob/sink combination with glass lid



The state of the s
AC 539, plastic

Voltage 12 volts DC [electric ignition]  Power rating 2.8 kW
Power rating 2.8 kW
<b>Gas consumption</b> 204 g/h
Gas supply pressure 30 mbar
Number of burners 2
Quality features  Integrated heat-resistant safety glass lid, detachable chromed pot grids, enamelled burner caps, recessed controls, electronic 12-volt ignition, safety ignition system, AC 540 siphon, rubber seal, supplied with hole for tap [Ø 39 mm]
<b>Dimensions [W x H x D]</b> 680 x 142 x 440 mm
Built-in dimensions [W x D] 666 x 426 mm
Built-in dimensions [W x D]666 x 426 mmWeight5.6 kg

Product	Ref. No.
SMEV MO9222R	9102300025
SMEV MO9222L	9102300024
SMEV MO8322R	9102300020
Tap fitting AC 539 [Plastic, colour: chrome]	9102300076

Taps not included!

# Dometic CRAMER CE00-MINI/BO-HI/27-I-G

2-burner hob/sink combination with glass lid



Power rating	3.2 kW
Gas consumption	233 g/h
Gas supply pressure	30 mbar
Number of burners	2
Quality features	Integrated heat-resistant safety glass lid, detachable chromed pan supports, stainless steel burner cap, tap fitting inside, safety ignition system, recessed controls, siphon, rubber seal, supplied with hole for tap [Ø 27 mm]
Dimensions [W x H x D]	600 x 145.8 x 445 mm
Built-in dimensions [W x D]	590 x 435 mm
Weight	5 kg
Test mark	CE



3.37

Gas

Integrated heat-resistant safety glass lid

Detachable pan supports – easy to clean

Stainless steel burner caps

Tap fitting inside

Safety ignition system

# Dometic CRAMER KOMBI 840x436-DF-HI/21-I-2G

3-burner hob/sink combination with glass lids



or war glass has	
Power rating	4.8 kW
Gas consumption	350 g/h
Gas supply pressure	30 mbar
Number of burners	3
Quality features	2 integrated heat-resistant safety glass lids, detachable chromed pan supports, stainless steel burner cap, tap fitting inside, safety ignition system, recessed controls, siphon, rubber seal, supplied with hole for tap [Ø 21 mm]
Dimensions [W x H x D]	840 x 147 x 436 mm
Built-in dimensions [W x D]	820 x 392 mm
Weight	6.1 kg
Test mark	CE

 Product
 Ref. No.

 Dometic CRAMER CE00-MINI/BO-HI/27-I-G
 9103300461

 Dometic CRAMER KOMBI 840x436-DF-HI/21-I-2G
 9103300482

Taps not included



# Cooking and washing up in all variations

If you want to save on space without compromising on quality, then SMEV and Dometic CRAMER have an intelligent solution at hand. For example, solutions combining double-burner hobs and a sink. Made from sturdy stainless steel, compact in design, and easy to clean.

### **SMEV MO911L**

2-burner hob/sink combination



Power rating	2.8 kW
Gas consumption	204 g/h
Gas supply pressure	30 mbar
Number of burners	2
Quality features	Detachable chromed pan support, enamelled burner caps, recessed controls, safety ignition system, AC 540 siphon, rubber seal
Dimensions [W x H x D]	800 x 125 x 320 mm
Built-in dimensions [W x D]	766 x 286 mm
Weight	3.1 kg
Test mark	CE



3.38

Detachable pan support - easy to clean

**Enamelled burner caps** 

Safety ignition system

**Siphon** 

Tap fitting outside

# **SMEV MO917R / MO917L**

2-burner hob/sink combination



Power rating	2.8 kW
Gas consumption	204 g/h
Gas supply pressure	30 mbar
Number of burners	2
Quality features	Detachable chromed pan support, stainless steel burner caps, recessed controls, safety ignition system, AC 540 siphon, rubber seal
Dimensions [W x H x D]	600 x 120 x 420 mm
Built-in dimensions [W x D]	566 x 386 mm
Weight	2.5 kg
Test mark	CE

# **SMEV MO921R / MO921L**

2-burner hob/sink combination



Power rating	2.8 kW
Gas consumption	204 g/h
Gas supply pressure	30 mbar
Number of burners	2
Quality features	Detachable chromed pan support, stainless steel burner caps, recessed controls, safety ignition system, AC 540 siphon, rubber seal
Dimensions [W x H x D]	800 x 135 x 420 mm
Built-in dimensions [W x D]	798 x 418 mm
Weight	3.2 kg
Test mark	CE

Ref. No.	
9102300044	
9102300046	
9102300045	
9102300047	
9102300048	
9102300076	
9102300077	
	9102300044 9102300046 9102300045 9102300047 9102300048





# **SMEV MO927R / MO927L**

2-burner hob/sink combination



MO927R



Power rating	2.8 kW
Gas consumption	204 g/h
Gas supply pressure	30 mbar
Number of burners	2
Quality features	Detachable chromed pan support, stainless steel burner caps, recessed controls, safety ignition system, AC 540 siphon, rubber seal
Dimensions [W x H x D]	490 x 120 x 460 mm
Built-in dimensions [W x D]	456 x 426 mm
Weight	2.5 kg
Test mark	CE



3.38

Detachable pan support - easy to clean

**Enamelled burner caps** 

Safety ignition system

Siphon

Tap fitting outside



# AC 537, brass

# **Dometic CRAMER CM EK2000-I**

2-burner hob/sink combination



Power rating	3.2 kW
Gas consumption	233 g/h
Gas supply pressure	30 mbar
Number of burners	2
Quality features	Detachable chromed pan supports, stainless steel burner cap, tap fitting outside, safety ignition systems, controls fitted outside, siphon, rubber seal
Dimensions [W x H x D]	460 x 124 x 480 mm
Built-in dimensions [W x D]	440 x 460 mm
Weight	4.2 kg
Test mark	CE



3.37

Detachable pan supports - easy to clean

Stainless steel burner caps

Safety ignition system

Siphon

Tap fitting outside



AC 537, brass

Product	Ref. No.
SMEV MO927R	9102300050
SMEV MO927L	9102300049
Dometic CRAMER CM EK2000-I	9103300450
Optional extras	
Tap AC 539 [Plastic, colour: chrome]	9102300076
Tap AC 537 [Brass, colour: chrome]	9102300077



# Washing up under cover

The wide product selection makes it easy to find the optimum solution for your installation needs: round or square, sinks in various dimensions, all of them compact. With a practical glass lid which is simply folded down after washing up, providing additional workspace. All sinks are supplied complete with siphon and rubber seal.



# SMEV VA7306FP

Round sink with glass lid



Quality features	Integrated heat-resistant safety glass lid, tap fitting inside, AC 540 siphon, rubber seal,
	illing inside, AC 340 siprion, rubber seai,
	supplied with hole for tap [Ø 39 mm]

 Dimensions [Ø x H]
 420 x 148 mm

 Built-in dimensions [Ø]
 400 mm

 Weight
 3.4 kg

Integrated

3.38

Tap fitting inside

heat-resistant safety glass lid

**Siphon** 

**Rubber seal** 

# SMEV VA8005 Square sink with glass lid



Quality features	Integrated heat-resistant safety glass lid, tap
	fitting inside, AC 540 siphon, rubber seal,
	supplied with hole for tap [Ø 39 mm]

 Dimensions [W x H x D]
 420 x 145 x 370 mm

 Built-in dimensions [W x D]
 405 x 355 mm

 Weight
 2.7 kg

# SMEV VA8006

Square sink with glass lid



Quality features	Integrated heat-resistant safety glass lid, tap
	fitting inside, AC 540 siphon, rubber seal,
	supplied with hole for tap [Ø 39 mm]

 Dimensions [W x H x D]
 420 x 145 x 440 mm

 Built-in dimensions [W x D]
 405 x 425 mm

 Weight
 3.4 kg

Product	Ref. No.
SMEV VA7306FP	9102300030
SMEV VA8005	9102300027
SMEV VA8006	9102300028
Tap fitting AC 539 [Plastic_colour: chrome]	9102300076



Taps not included!

# Dometic CRAMER CE99 B410L-I-G

Square sink with glass lid



Quality features	Integrated heat-resistant safety glass lid, tap fitting outside, siphon, rubber seal
Dimensions [W x H x D]	410 x 125 x 335 mm
Built-in dimensions [W x D]	400 x 325 mm
Weight	3.3 kg

Integrated heat-resistant safety glass lid

3.37

**Siphon** 

Rubber seal

# Dometic CRAMER CE99 B-HI/27-I-G

Square sink with glass lid



Quality features	Integrated heat-resistant safety glass lid, integrated waste tray, tap fitting inside, siphon, rubber seal, supplied with hole for tap [Ø 39 mm]
Dimensions [W x H x D]	400 x 150.7 x 445 mm
Built-in dimensions [W x D]	390 x 435 mm
Weight	4.1 kg

# Dometic CRAMER CE99 BTK600/HI/27-I-G

Sink/drainer combination, with glass lid



Quality features	Integrated heat-resistant safety glass lid, integrated waste tray, tap fitting inside, siphon, rubber seal, supplied with hole for tap [Ø 39 mm]
Dimensions [W x H x D]	600 x 136 x 445 mm
Built-in dimensions [W x D]	590 x 435 mm
Weight	5.1 kg

 Dometic CRAMER CE99 B410L-I-G
 9103300433

 Dometic CRAMER CE99 B-HI/27-I-G
 9103300424

 Dometic CRAMER CE99 BTK600/HI/27-I-G
 9103300427

Taps not included!



# Keeping it clean on board!

Rinsing, washing, disposing of waste - that needn't be a hassle when you're on the move. The SMEV and Dometic CRAMER sinks are practical and affordable solutions to complement your kitchen fittings. Waste trays, sinks and washbowls - all products feature hard-wearing material and refined functionality.

# SMEV VA928 3.38

Round sink



Quality features	AC 540 siphon, rubber seal
Dimensions [Ø x H]	400 x 130 mm
Built-in dimensions [Ø]	366 mm
Weight	1 kg

Siphon
Rubber seal

**SMEV VA910** 

Square sink



Quality features	AC 540 siphon, rubber seal
Dimensions [W x H x D]	370 x 125 x 370 mm
Built-in dimensions [W x D]	336 x 336 mm
Weight	1.1 kg

**SMEV VA930** 

Square sink



Quality features	AC 540 siphon, rubber seal
Dimensions [W x H x D]	280 x 145 x 380 mm
Built-in dimensions [W x D]	272 x 372 mm
Weight	1 kg

**SMEV VA936** 

Square sink with drainer



Quality features	AC 540 siphon, rubber seal, drainer
Dimensions [W x H x D]	590 x 125 x 370 mm
Built-in dimensions [W x D]	562 x 344 mm
Weight	1.5 kg

### SMEV VA945

Square double sink



Quality features	2 AC 540 siphons, rubber seal
Dimensions [W x H x D]	575 x 100 – 110 x 370 mm
Built-in dimensions [W x D]	541 x 340 mm
Weight	1.9 kg

Product	Ref. No.
SMEV VA928	9102300051
SMEV VA910	9102300056
SMEV VA930	9102300052
SMEV VA936	9102300054
SMEV VA945	9102300055
Optional extras	
Tap AC 539 [Plastic, colour: chrome]	9102300076
Tap AC 537 [Brass, colour: chrome]	9102300077





Taps not included!

# **Dometic CRAMER CE02 B325-I**

Round sink



Quality features	Siphon, rubber seal
Dimensions [Ø x H]	325 x 125.5 mm
Built-in dimensions [Ø]	298 mm
Weight	1.2 kg

### Siphon

3.37

Rubber seal

# **Dometic CRAMER CE09**

Round washbowl



Quality features	Siphon, rubber seal
Dimensions [W x H x D]	442.8 x 132.5 x 292.4 mm
Built-in dimensions [W x D]	417.35 x 265.45 mm
Weight	0.6 kg

# **Dometic CRAMER CE88-B-I**

Square sink



Quality features	Siphon, rubber seal
Dimensions [W x H x D]	400 x 124 x 325 mm
Built-in dimensions [W x D]	370 x 295 mm
Weight	1.7 kg



AC 539, plastic

# Dometic CRAMER CE88 BTK550-I BVO/98

Sink/drainer combination



Quality features	Siphon, rubber seal
Dimensions [W x H x D]	550 x 134 x 400 mm
Built-in dimensions [W x D]	530 x 380 mm
Weight	2.6 kg



AC 537, brass

Integrated heat-resistant safety glass lid

# Dometic CRAMER waste bin with glass lid



Quality features	Integrated heat-resistant safety glass lid, removable bin, 2-litre capacity
Dimensions [W x H x D]	182 x 200 x 192 mm
Built-in dimensions [W x D]	172 x 182 mm
Weight	0.8 kg

Product	Ref. No.
Dometic CRAMER CE02 B325-I	9103300470
Dometic CRAMER CE09	9103300478
Dometic CRAMER CE88-B-I	9103300418
Dometic CRAMER CE88 BTK550-I BVO/98	9103300413
Dometic CRAMER waste bin with glass lid	9103300435
Optional extras	
Tap AC 539 [Plastic, colour: chrome]	9102300076
Tap AC 537 [Brass, colour: chrome]	9102300077



# **Optional extras**

The perfect symbiosis of technology and accessories makes life in the galley much easier. The dimensions and shape of cutting boards, drainers and grill pans have been designed with SMEV appliances in mind and slot in precisely to make cooking a joy! The sink taps have also been designed with the needs of galley cooking in mind: robust, compact and easy to use.





Tap, plastic, colour: chrome AC 539 Tap, brass, colour: chrome AC 537

# **Siphons**



Straight waste fitting, Ø 20/25 mm



Angled waste fitting,



Double waste fitting,

Siphon, angled waste fitting, Ø 25 mm	AC 530
Siphon, straight waste fitting, Ø 25 mm	AC 535
Siphon, angled waste fitting, Ø 20 mm	AC 540
Siphon, straight waste fitting, Ø 20 mm	AC 545
Siphon, double waste fitting, Ø 25 mm	AC 557

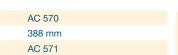
Product	Ref. No.
Tap AC 539, plastic, colour: chrome	9102300076
Tap AC 537, brass, colour: chrome	9102300077
Siphon, angled waste fitting, Ø 25 mm, AC 530	9102300082
Siphon, straight waste fitting, Ø 25 mm, AC 535	9102300083
Siphon, angled waste fitting, Ø 20 mm, AC 540	9102300084
Siphon, straight waste fitting, Ø 20 mm, AC 545	9102300085
Siphon, double waste fitting, Ø 25 mm, AC 557	9102300086





3.38

# **Cutting boards**



328 x 328 mm



Carlo Carlo				
16	1		13	
			1	
			19	
1	-	THE STATE	9	

			100
1 )r:	aina	ar (	grid
$\mathbf{D}_{\mathbf{I}}$		~! <u>`</u>	<i>g</i> ı 10

Drainer grid 1	AC 701
Dimensions [W x H x D]	300 x 100 x 300 mm
Drainer grid 2	AC 702
Dimensions [W x H x D]	330 x 60 x 230 mm



# Grill pan



Cutting board - round

Cutting board - square

Dimensions [W x D]

Dimensions [Ø]

AC 700
260 x 260 mm [without handle]



Product	Ref. No.
Cutting board, round, AC 570	9102300071
Cutting board, square, AC 571	9102300072
Drainer grid 1, AC 701	9102300073
Drainer grid 2, AC 702	9102300074
Grill pan, AC 700	9102300075







# Intelligent design for top performance

The air recirculation cooker hoods in the Dometic CK series quickly draw cooking fumes, odours and moist air out of the cabin. The compact fan, which is equipped with a 12-volt motor, is integrated into the roof dome and not into the unit itself. This design ensures a better airflow and a better performance. The external connection consists of a flexible pipe and a weather-proof cap which is installed on the roof of the caravan. The built-in Dometic CK 150 model features a 1-level fan with a capacity of 115 m<sup>3</sup>/h, the CK 400 works with a 2-level fan [70 or 125 m<sup>3</sup>/h]. Both models feature 2-level lighting with integrated halogen lamps for extra comfort and convenience.

# Dometic CK 150

3.36





Voltage	12 volts DC
Capacity	115 m³/h
Power input	30 watts
Quality features	1-speed fan, washable metal grease filter, 2-level lighting with halogen lamps [1 x 20 watts/ 12 volts, GU5.3], robust plastic roof dome
Dimensions [W x H x D]	400 x 45 x 165 mm
Cupboard recess [W x D]	381 x 142 mm
Roof opening [Ø]	105 mm
Roof dome dimensions [H x Ø]	64 x 200 mm
Weight	1.9 kg
Test marks	CE, e5

### NEW

Washable metal filter

Robust plastic roof dome

2-level lighting

### Dometic CK 400

3.36

Exhaust air recirculation cooker hood with 2-speed fan

Dometic GY 20



•	
Voltage	12 volts DC
Capacity	70/125 m³/h
Power input	30 watts
Quality features	2-speed fan, washable metal grease filter, 2-level lighting with halogen lamps [2 x 10 watts/ 12 volts, GU4], robust plastic roof dome
Dimensions [W x H x D]	400 x 45 x 275 mm
Roof opening [Ø]	105 mm
Roof dome dimensions [H x Ø]	64 x 200 mm
Weight	3 kg
Test marks	CE, e5

Washable metal grease filter

2-speed fan

Two integrated halogen lights

Robust plastic roof dome

### Dometic GY 11 / GY 20

3.36





out motor		
	GY 11	GY 20
Voltage	12 volts DC	-
Capacity	65/105 m <sup>3</sup> /h	-
Power input	30 watts	-
Quality features	the second secon	powerful ventilation even urned off [3 to 12 m³/h at m/s]
		erential pressure principle; ss operation without moving
Roof opening [Ø]	105 mm	130 mm
Roof dome dimensions [H x Ø]	64 x 200 mm	64 x 200 mm
Weight	0.6 kg	0.4 kg
Product	Ref. No.	
Dometic CK 150	9107300000	
Dometic CK 400	9107300001	
Dometic GY 11	9107300003	

9107300004

NEW
High-performanc
Robust plastic roof dome

# Innovative air recirculation cooker hood

Forget about cooking fumes, heat build-up, condensation and installation hassle! Dometic CK2000 is the world's first motorhome cooker hood to use the principle of air recirculation, so there's no need to install a roof ventilator. Cooking fumes are drawn upwards along the centre line of the unit, then the cleaned air is returned via the sides to the front. This creates an air-dome that stops fumes escaping and ensures a good suction performance [38/45 m³/h]. Moreover, the patent-pending appliance is extremely efficient at a power consumption of only 5 watts. The Dometic CK2000 comes with a washable grease filter, an easy-to-exchange activated carbon filter and two integrated work lamps for extra comfort and convenience.



### Dometic CK 2000

Air recirculation cooker hood with exchangeable activated carbon filter



•	
Voltage	12 volts DC
Capacity	38/45 m³/h
Power input	5 watts
Quality features	2-level fan, 2 integrated halogen lamps [2 x 10 watts/12 volts, GU4], 2 lighting levels, washable metal grease filter, exchangeable active carbon filter, 2-level fan
Dimensions [W x H x D]	400 x 56 x 280 mm
Weight	2.2 kg
Toot mark	CE



3.36

12 volts DC

Fast and simple installation, no need to lay ventilation hoses!

Washable metal grease filter, easy-to-exchange carbon filter

Easy access to grease filter and carbon filter

Two-speed fan, two integrated halogen lights

Low weight of only 2.2 kg

Product	Ref. No.
Dometic CK 2000	9107300002
Optinal extra	
Active carbon filter [2-pack]	9107300007



Two integrated halogen lights



Exchangeable activated carbon filter



Washable metal grease filter

# **Dometic**



# No more cups rattling around

You don't fancy doing the dishes by hand when you're on holiday? Don't worry, your Dometic dishwasher does them for you - easily and quietly. Its innovative Carboran housing is light and sound-absorbing, which makes for surprisingly low-noise operation. Moreover, Carboran is absolutely rust-proof and 100% recyclable.

technical advantages: up to four individual programs and are therefore environmentally friendly. the efficient WBS spray arm [wide-band spray system] ensure fast and thorough cleaning. The units

The free-standing Dometic dishwashers feature practical excel with their low water and energy consumption and



Easy operation with timer function



Uses commonly available dishwasher tabs

# Dometic DW 2440S / DW 2440W

230-volt dishwasher for free-standing use





DW 2440W

	DW 2440S	DW 2440W
Voltage	230 volts AC	230 volts AC
Temperature levels	50/55/65/70 °C	50/55/65/70 °C
Power consumption	0.63 kWh	0.63 kWh
Power input	1180 watts	1180 watts
Fuse	10 A	10 A
Noise level	48 dBA	48 dBA
Frequency	50 Hz	50 Hz
Water consumption	7 litres	7 litres
Energy efficiency class	Α	Α
Drying performance class	В	В
Required water pressure	0.8 bar	0.8 bar
Colour	Silver	White
Dimensions [W x H x D]	545 x 447 x 480 mm	545 x 447 x 480 mm
Weight	20.7 kg	20.7 kg
Quality features	Innovative wide-band s noise-insulated stainles	

switch-on delay

Carboran housing, automatic filter cleaning system, very low water and power consumption,

### 3.40

Minimal weight: just 20.7 kg

Equipped with the innovative WBS spray arm [wide-band spray system]

> **Automatic filter** cleaning system

Low water and power consumption

> Including a timer function

Available in two colours

### Dometic DW 2410 3.40

230-volt dishwasher for free-standing use



3	
Voltage	230 volts DC
Frequency	50 Hz
Temperature levels	40/50/55/65/70 °C
Power consumption	0.57 kWh
Power input	1280 watts
Fuse	10 A
Noise level	57 dBA
Water consumption	8 litres
Energy efficiency class	A
Drying performance class	В
Required water pressure	0.8 bar
Colour	White
Dimensions [W x H x D]	450 x 460 x 480 mm
Weight	16.5 kg
Quality features	Low in weight, innovative wide-band spray system, noise-insulated stainless steel and recyclable Carboran housing, low water and power consumption, switch-on delay
Approvals	CE

# NEW

Very light: just 16.5 kg

Equipped with the innovative WBS spray arm [wide-band spray system]

> **Automatic filter** cleaning system

Low water and power consumption

**Compact dimensions** 



# Attention: Not suitable for use in the UK

Product	Ref. No.
Dometic DW 2440S	9102300080
Dometic DW 2440W	9102300081
Dometic DW 2410	9103500001

# **WAECO** PerfectKitchen



Relaxed breaks in a kitchen of your own

Comfort where and when you need it

**Something hot is what you need:** this handy kettle, especially designed for operation in vehicles, provides you with a pot of tea, a cup of coffee or a mug of soup in no time at all. The robust gadget is available in

two versions for 12-volt and 24-volt operation. The automatic cut-off function stops it from overheating when empty and ensures safe and comfortable handling. An indispensable helper on board!





# WAECO PerfectKitchen MCK 750

Car-Kettle for 12 or 24 volts



Capacity approx.	0.75 litres
Voltage	12 or 24 volts DC
Average power consumption	12 volts: 200 watts, 24 volts: 380 watts
Colour	Black/silver
Dimensions (W x H x D)	190 x 205 x 125 mm (incl. fixing kit)
Weight	0.8 kg
Quality features	Robust relay technology, switches off automatically when the boiling temperature has been reached, or when there's no water in the kettle, status indication
Test marks	e-approved (Automotive EMC Directive), complies with German Foodstuff and Consumer Goods Act (LMBG)
Scope of delivery	Fixing kit for wall or desk mounting

Tailor-made for mobile use

3.14

Robust relay technology

Wall or desk mounting

Product	
PerfectKitchen MCK 750, 12 volts	MCK-750-12/N
PerfectKitchen MCK 750 24 volts	MCK-750-24/N

# **WAECO** PerfectCoffee



# Freshly brewed coffee – anytime, anywhere

WAECO PerfectCoffee for 12 or 24 volts

**The WAECO PerfectCoffee range includes** coffee-makers for all requirements and budgets. Regardless of whether you opt for the 8-cup luxury model or the inexpensive 1-cup brewer: you'll enjoy great coffee when you need it most!

- > Available as a 12-volt or 24-volt model
- Designed for mobile use
- > With **fixing kit** for a firm hold in the vehicle
- > Automatic cut-off after brewing or overheat protection
- E-approved and food-safe according to the German
   Foodstuff and Consumer Goods Act (LMBG)







3.13

# **WAECO PerfectCoffee MC08**

Coffee-Maker de Luxe, 8 cups, 12 volts or 24 volts



Capacity	8 cups (750 ml)
Voltage	12 or 24 volts DC
Average power consumption	12 volts: 200 watts, 24 volts: 360 watts
Colour	Black/silver
Dimensions (W x H x D)	285 x 320 x 100 mm
Weight	1.8 kg
Quality features	Slim, space-saving design, removable water tank, water level indicator, robust relay technology, LED status indication, cut-off after brewing
Test marks	E-approved (Automotive EMC Directive), food-safe according to the German Foodstuff and Consumer Goods Act (LMBG)

Automatic cut-off after brewing

**Convenient operation** 

Removable water tank

Robust relay technology

Wall or desk mounting

Scope of delivery: Insulated pot, fixing kit for wall or desk mounting

Product	
PerfectCoffee MC 08, 12 volts	MC-8-12LX/N
PerfectCoffee MC 08, 24 volts	MC-8-24LX/N

# WAECO PerfectCoffee MC 01

Coffee-Maker, 1-cup, 12 volts or 24 volts



Capacity	150 ml
Voltage	12 or 24 volts DC
Average power consumption	12 volts: 180 watts, 24 volts: 250 watts
Current consumption	approx. 15 A
Colour	Silver / black
Dimensions (W x H x D)	135 x 190 x 110 mm (incl. fixing kit)
Weight	0.8 kg
Quality features	Short brewing time, automatic cut-off, switches off automatically when there's no water in the tank, permanent filter, status indicator
Test marks	Food-safe according to the German Foodstuff and Consumer Goods Act (LMBG), CE

Fixing kit for wall or desk mounting

3.13

Freshly brewed coffee ready in 5 minutes

For cars, trucks, caravans or boats

**Scope of delivery:** Coffee-Maker with connection cable and plug, ceramic mug, fixing kit

Product	Ref. No.
PerfectCoffee MC 01, 12 volts	MC-01-12
PerfectCoffee MC 01, 24 volts	MC-01-24





# **Dometic**



# Our experience, for your comfort

# The Dometic sanitation system for recreational vehicles

Combining perfectly matching components, the comfort specialist Dometic offers you the ideal solution for mobile hygiene. Well-engineered, portable toilets and innovative sanitation fluids add up to a comfort-enhanced system for undiminished holiday enjoyment. Based on advanced technology and unique formulas, Dometic proves the advantages of its know-how. Reap the benefits of decades of research and development: exemplary hygiene and freshness, free from unpleasant odours and very easy to clean.

Experience perfect mobile comfort and hygiene – with system solutions by Dometic.

# Ceramic cassette toilet

With high-grade, scratch-resistant ceramic inlay – stain-repellent and easy to clean. The space-saving round seat – revolving up to 90° in both directions (in 15° steps) – gives you more room in the bathroom. A new caddy tank on wheels facilitates waste removal. This high-quality toilet is also available with a flush water tank (CTW 3110).

# Portable toilets

The 970 series is particularly space-saving and easy to handle. The strong 360° pressure flush with push-button control ensures effective and powerful cleaning. Special vented outlets allow for quick and easy tank discharge.

Pages 242 - 245

Pages 246 - 247

# **Dometic** CT 3000 Series



# **Dometic** 970 Series



er tank 972

# Dometic Care hygiene system

Pages 248 - 251

Supreme efficiency and environmental compatibility are the hallmarks of Dometic Care sanitation fluids. They improve hygiene and create a fresh smell inside your recreational vehicle. Enjoy more comfort and well-being in your mobile life.

# **Dometic** Care



SpecialCare



**PowerCare** 



PowerCare Tabs



TankCare



QualityCare



**ExtraCare** 



ComfortCare

# **Dometic** CT 3000 Series



# Luxury on site: CT 3000 series with ceramic inlay

The new cassette-type toilet with its high-grade scratch-resistant ceramic inlay is the result of decades of Dometic experience. In the USA, Dometic has been supplying toilets since the sixties, and the CT 3000 is the prime choice of leading manufacturers in the recreational vehicle original equipment sector.



# Scratch-resistant ceramic inlay

New toilet bowl design with scratchresistant ceramic inlay, stain-repellent and easy to clean. Comfortable and aesthetically pleasing.



# Space-saving seat

Innovative space-saving concept: 8 cm less depth than comparable products. More room in the bathroom.



# 90° adjustable seat

The seat can be adjusted [in 15° steps] up to 90° in both directions. This gives more flexibility in confined spaces.



# Locker door included in the set

Each CT 3000 is supplied with the SK5 locker door, which provides convenient access to the caddy tank.



# Caddy tank

Caddy tank [19 I] with telescopic handle and large, easy-running wheels for convenient transport to the disposal area. Pivoting spout facilitates tank discharge.



# Control panel with level indicator

Everything under control: the indicator light warns you in good time before the tank level reaches the maximum level.

### With or without flush water tank

For vehicles without water supply the CTW 3110 toilet can be supplied with an integrated flush water tank. The tank has a capacity of 7 litres and is easy to fill.





# CT 3000 series: prepared for SOG exhaust system

Unpleasant odours can easily become a problem in the small sanitary cabin of a campervan. This problem is efficiently solved with the SOG toilet ventilation system. It provides cleaner, fresher air by exhausting odorous gases to the outside via flexible tubing.

Both CT 3000 models are prepared for installation of the SOG system so that it can be retrofitted with ease.



# Dometic SK5 locker door

- Made of weather-resistant ASA material
- With inside hinges and multi-point locking device
- Prepared drill hole for ventilation
- Installation without screws
- Integrated ventilation for Dometic cassette toilets
- Supplied as standard with each CT 3000-series toilet





# Dometic CTS 3110 Cassette toilet with high-grade, scratch-resistant ceramic inlay



	CTS 3110
Waste tank capacity	19 litres
Colour	White
Dimensions [WxHxD]	382 x 672 x 530 mm
Weight	12.0 kg
Voltage	12 V DC
Current consumption	5 A max. with external pump
Quality features	Tank with wheels for convenient transport and discharge, tank level indicator, visual warning signal when the tank has been removed, caddy tank with sturdy, double-strut telescopic handle, large and comfortable seat

Product	Ref. No.
Dometic CTS 3110	9107100037
Optional extra Spare cassette	9107100039

# Dometic CTW 3110

Cassette toilet with high-grade, scratch-resistant ceramic inlay and integrated flush water tank



	CTW 3110 with integrated flush water tank
Waste tank capacity	19 litres
Flush water tank capacity	7 litres
Colour	White
Dimensions [WxHxD]	382 x 672 x 530 mm
Weight	12.5 kg
Voltage	12 V DC
Current consumption	2 A max. with internal pump
Quality features	Tanks with wheels for convenient transport and discharge, tank level indicator, visual warning signal when the tank has been removed, caddy tank with sturdy, double-strut telescopic handle, large and comfortable seat

Product	Ref. No.	
Dometic CTW 3110	9107100038	
Optional extra Spare cassette	9107100039	

Functional and aesthetic – comfort on the move

7.01

Easily replaces an existing toilet

With or without flush water tank

Weighs up to 30% less than a solid ceramic toilet





# Home-like comfort: the 970 series

**Small, but a big performer:** handy and space-saving, the 970 series adds hygienic comfort to your recreational vehicle. Many sensible functions are contained in the smallest possible space to ensure you can enjoy home-like comfort when travelling.

- Portable toilet in two sizes and two colours
- Push-button control for powerful flushing with less pumping

- Extra-strong 360° pressure flush for effective cleaning
- 8.7-litre flush water tank sufficient for 27 flushes
- Safety through overfill protection and tank level indicator
- Ingenious disposal system: extra-long, pivoting spout and vent openings for clean, splash-free discharge
- Useful accessories: spare tanks, fixing kit

# A firm hold on hygiene



Pull out handle



Push once



Convenient discharge



# Dometic 970 series

Space-saving portable toilets with 360° pressurised flush



Dometic 972

	0.3
	F
ometic 976	

	972
Flush water tank capacity	8.7 litres
Waste tank capacity	9.8 litres
Material	ABS
Colour	White/beige or white/grey
Dimensions [WxHxD]	333 x 317 x 387 mm
Weight	5.4 kg
	976
Flush water tank capacity	976 8.7 litres
Flush water tank capacity Waste tank capacity	
	8.7 litres
Waste tank capacity	8.7 litres 18.9 litres
Waste tank capacity Material	8.7 litres 18.9 litres ABS

Product	Ref. No.
Dometic 972, white/beige	9108557678
Dometic 972, white/grey	9108557679
Dometic 976, white/beige	9108557680
Dometic 976, white/grey	9108557681

# 7.01

8.7-litre flush water tank – sufficient for 27 flushes

Extra-strong 360° pressurised flush for effective cleaning

Tank level indicator

Attractive design

# **Accessories for Dometic 970 series**

Spare tanks



DTK972 / DTK976	
Spare tanks	

	DTK972	DTK976
Waste holding tank capacity	9.8 litres	18.9 litres
Material	ABS	ABS
Colour	Grey	grey
Dimensions [WxHxD]	333 x 190 x 387 mm	333 x 270 x 387 mm
Weight	1.8 kg	2.3 kg

Product	Ref. No.
Dometic DTK972	9107100030
Dometic DTK976	9107100031

Fixing kit



For easy	/ and	safe	instal	lation

Product	Ref. No.
Fixing kit for 970 series	9108559158







7.01

Ideal for use as standby holding tank

# **Dometic** Care





# The unique **Dometic Care hygiene system**for your mobile toilet

The **Dometic Care** product range is synonymous with cleanliness in every micro pore and the result of innovative research. Perfectly compatible products for the removal of stains and toilet odours – as effective as necessary, as gentle on the environment as possible and completely user-friendly in the process. For instance, the brand new unique **Dometic PowerCare Tabs** for the waste holding tank: simply add these ready-to-use tabs as they are with the soluble films.







SpecialCare

PowerCare

ExtraCare

### **Dometic Care**

# 7.03



### Dometic SpecialCare

Ecologically compatible additive for the waste holding tank. Waste can be disposed at almost every campsite.

- Outstanding odour protection
- Facilitates waste storage and discharge
- Eco-friendly awarded with ecological hallmark
- Remains effective after freezing and thawing
- Pleasant, fresh scent

Content 1.5 litre

Total hygiene for your mobile toilet

Extremely pleasant and fresh smell

**Economical dosing** 

Handy bottle sizes with level markings



# Dometic PowerCare

Highly-effective additive for the waste holding tank.
Breaks down waste into liquid and prevents unpleasant odours.

- New improved formula
- Prevents the emergence of gas and unpleasant odours in the holding tank
- Breaks down waste into liquid to facilitate disposal
- Remains effective after freezing and thawing
- Indispensable for winter campers
- Simple dosing with measuring strip

Content 1.5 litre



# Dometic PowerCare Tabs

Highly-effective additive for the waste holding tank.

Breaks down waste into liquid and prevents unpleasant odours.

- Tabs in soluble film
- Prevents the emergence of gas and unpleasant odours in the holding tank
- Convenient dosing
- 1 tab sufficient per tank (20 l)
- Breaks down waste into liquid to facilitate disposal
- Remains effective after freezing and thawing
- Indispensable for winter campers
- Easy to use

Content 16 tabs



Easy to use



### **Dometic ExtraCare**

Fluid additive for the flush water tank.

Can be used on its own or in combination with other Dometic sanitation products.

- Creates a smoother flush
- Cleans and protects
- Reduces the build-up of scale
- Prevents stains and scaling
- Protects the rubber seals
- Micro-thin protective layer facilitates cleaning of the toilet bowl
- Integrated deodoriser adds a pleasant fragrance

Content 1.5 litre

Ref. No.
9107200032
9107200025
9107200046
9107200018





# A great feeling: cleanliness and freshness for your mobile toilet

Compromise on hygiene just because you're on the move? No way! Especially because of the confined space in a recreational vehicle. Three products from the Dometic Care range will turn your mobile toilet into a real calling card. The powerful **Dometic QualityCare** cleaning products ensure outstanding cleanliness. **Dometic TankCare** works to clean your waste holding tank. This highly-efficient additive removes deposits on the inner walls or components and should be used regularly. The new **Dometic toilet paper is easily-soluble, soft and environmentally-friendly.** 

# **Dometic QualityCare**

### 7.03



### Dometic QualityCare

Highly-effective toilet bowl cleaner.

- Ideal for china and ceramics, but also for plastic and fibre glass.
- Efficient cleaning, brilliant results
- Quickly removes stains and scaling from the toilet bowl
- Creamy consistency, adheres to the bowl
- Simply apply to the bowl and under the rim, let it work, then brush it away

ontent 0.473 litre

Total hygiene for your mobile toilet

Extremely pleasant and fresh smell

Gentle cleaning

Seals the surface

Product	Ref. No.
Dometic QualityCare, 0.473 I	9107200004

# **Dometic TankCare**

### 7.03



### Dometic TankCare

Highly-efficient additive for regular cleaning of the waste holding tank. Removes organic and inorganic scale from the tank's inner walls and components.

- Effortless cleaning: simply add it to the tank and let it work
- Economical dosing: only 150 ml additive for one cleaning
- Thorough cleaning, pleasant freshness
- Removes scale deposits

Content 0.475 litre

Economical dosing: only 150 ml additive for one cleaning

Product	Ref. No.
Dometic TankCare, 0.475 I	9107200039

# **Dometic ComfortCare**

7.03

Toilet paper



# Dometic ComfortCare

Special, fast-soluble toilet paper for the comforts of home

- Fast-soluble to prevent blockages
- 2-ply
- Extra-soft
- Facilitates the discharge of the waste holding tank

Content

2 rolls

Product	Ref. No.
Dometic ComfortCare	9107200053

Specially for mobile toilets

Fast-soluble



# Everything at a glance!



- 1. Portable grills
- 2. Portable coolers
- 3. Service hatches
- 4. Windows, Hekis and accessories
- 5. Reversing video systems
- 6. Roof air conditioners

- 7. Vacuum cleaner
- 8. Toilets
- 9. Electric kettles
- 10. Ovens
- 11. Refrigerators
- 12. Roof ventilation
- 13. Cooker hoods
- 14. Cooker/sink combinations
- 15. Dishwashers
- 16. Under-bench air conditioners
- 17. Generators
- 18. Safes

- 19. Inverters
- 20. Gas detector
- 21. Roller blinds

When you go on holiday or go away for the weekend, you leave your worries behind not your comfort. High-quality branded products from Dometic, WAECO and SMEV ensure you can always bank on comfort on board, as well as a high level of safety. Travel at ease and arrive safely with accessories that have been developed especially for motorhomes and caravans. Find all the things you need from our special programme.





Description	Ref. No.	PG	Page
Mobile refrigeration			
Thermoelectric coolers			
CoolFun MB40	9105300006	4.02	15
CoolFun CD-22	CD-22-AC	4.02	17
CoolFun CD-32	CD-32-AC	4.02	17
TropiCool TC-07	TC-07UG-12/230	4.01	20
TropiCool TC-14FL	TC-14FL-AC	4.01	20
TropiCool TC-21FL	TC-21FL-AC	4.01	21
TropiCool TC-35FL	TC-35FL-AC	4.01	21
Accessories for thermoelectric coolers			
Fixing kit	UFK-T	4.01	20
•			
Absorption coolers	Ref. No. UK		
CombiCool RC 2200 EGP, 28 – 37 mbar	9105202808	4.27	24
CombiCool RC 1200 EGP, 28 – 37 mbar	9105202821	4.27	26
CombiCool RC 1600 EGP, 28 – 37 mbar	9105200004	4.27	26
CombiCool RC 4000 EGP, 28 – 37 mbar	9105200020	4.27	28
Compressor coolers	OV (OD 200	/ 04	00
CoolFun CK-40D	CK-40D-230	4.21	33
CoolFreeze CDF-11	9105100007	4.29	35
CoolFreeze CDF-18	9105100002	4.29	36
CoolFreeze CDF-25	9105100003	4.29	37
CoolFreeze CF-35	CF-035AC	4.10	40
CoolFreeze CF-40	CF-040AC	4.10	40
CoolFreeze CF-50	CF-050AC	4.10	41
CoolFreeze CF-60	CF-060AC	4.10	41
CoolFreeze CF-80	CF-080AC	4.10	42
CoolFreeze CF-110	CF-110AC	4.10	42
CoolFreeze CF-32UP	9105100001	4.10	43
Accessories for compressor coolers			
Fridge slides, long and wide version	-	4.10	44
Fixing kit	UFK-C	4.10	44
Protective covers	-	4.10	45
Built-in compressor appliances	OD 000	/ 10	/7
CoolMatic CB-36	CB-036	4.12	47
CoolMatic CB-40	CB-040	4.12	47
Free-standing absorption refrigerators	Ref. No. UK		
CombiCool RF 60, 28 – 37 mbar	9105700005	4.27	54
Dometic RGE 2000	RGE2000	4.28	55
Dometic RM 122	9105201003	4.28	57
Dometic RM 123	9105202494	4.28	57
Absorption refrigerators	D1101001 (111 11	/ 22	25
Dometic RM 8400, left-hinged door	RM 8400, left-hinged door	4.28	62
Dometic RM 8400, right-hinged door	RM 8400, right-hinged door	4.28	62
Dometic RM 8401, left-hinged door	RM 8401, left-hinged door	4.28	62
Dometic RM 8401, right-hinged door	RM 8401, right-hinged door	4.28	62
Dometic RMS 8400, left-hinged door	RMS 8400, left-hinged door	4.28	63
Dometic RMS 8400, right-hinged door	RMS 8400, right-hinged door	4.28	63
Dometic RMS 8401, left-hinged door	RMS 8401, left-hinged door	4.28	63
Dometic RMS 8401, right-hinged door	RMS 8401, right-hinged door	4.28	63
Dometic RMS 8500, left-hinged door	RMS 8500, left-hinged door	4.28	64
Dometic RMS 8500, right-hinged door	RMS 8500, right-hinged door	4.28	64

Description	Ref. No.	PG	Pa
Mobile refrigeration			
Absorption refrigerators			
Dometic RMS 8501, left-hinged door	RMS 8501, left-hinged door	4.28	
Dometic RMS 8501, right-hinged door	RMS 8501, right-hinged door	4.28	
Dometic RMS 8505, left-hinged door	RMS 8505, left-hinged door	4.28	
Dometic RMS 8505, right-hinged door	RMS 8505, right-hinged door	4.28	
Dometic RM 8500, left-hinged door	RM 8500, left-hinged door	4.28	
Dometic RM 8500, right-hinged door	RM 8500, right-hinged door	4.28	
Dometic RM 8501, left-hinged door	RM 8501, left-hinged door	4.28	
Dometic RM 8501, right-hinged door	RM 8501, right-hinged door	4.28	
Dometic RM 8505, left-hinged door	RM 8505, left-hinged door	4.28	
Dometic RM 8505, right-hinged door	RM 8505, right-hinged door	4.28	
Dometic RM 8551, left-hinged door	RM 8551, left-hinged door	4.28	
Dometic RM 8551, right-hinged door	RM 8551, right-hinged door	4.28	
Dometic RM 8555, left-hinged door	RM 8555, left-hinged door	4.28	
Dometic RM 8555, right-hinged door	RM 8555, right-hinged door	4.28	
Dometic RML 8551, left-hinged door	RML 8551, left-hinged door	4.28	
Dometic RML 8551, right-hinged door	RML 8551, right-hinged door	4.28	
Dometic RML 8555, left-hinged door	RML 8555, left-hinged door	4.28	
Dometic RML 8555, right-hinged door	RML 8555, right-hinged door	4.28	
Dometic RMD 8501, left-hinged door	RMD 8501, left-hinged door	4.28	
•	RMD 8501, tert-filliged door	4.28	
Dometic RMD 8501, right-hinged door		4.28	
Dometic RMD 8551, left-hinged door	RMD 8551, left-hinged door		
Dometic RMD 8551, right-hinged door	RMD 8551, right-hinged door	4.28	
Dometic RMD 8505, left-hinged door	RMD 8505, left-hinged door	4.28	
Dometic RMD 8505, right-hinged door	RMD 8505, right-hinged door	4.28	
Dometic RMD 8555, left-hinged door	RMD 8555, left-hinged door	4.28	
Dometic RMD 8555, right-hinged door	RMD 8555, right-hinged door	4.28	
Dometic RM 4181 M	RM 4181 M	4.28	
Dometic RM 4210	RM 4210	4.28	
Dometic RM 4211 LM	RM 4211 LM	4.28	
Dometic RM 4230 L	RM 4230 L	4.28	
Dometic RM 4281 LM	RM 4281 LM	4.28	
Dometic RM 4400 L	RM 4400 L	4.28	
Dometic RM 4401 LM	RM 4401 LM	4.28	
Accessories for absorption refrigerators			
/entilation grille, ventilator, winter covers, egg shelf, active carbon filter, battery igniter	-	4.28	
Compressor refrigerators			
CoolMatic CR-50	CR-0050E	4.24	
CoolMatic CR-65	CR-0065E	4.24	
CoolMatic CR-80	CR-0080E	4.24	
CoolMatic CR-110	CR-0110E	4.24	
CoolMatic CR-140	9105600002	4.24	
CoolMatic CRP-40	9105600001	4.24	
CoolMatic MDC-50	MDC-050	4.11	
CoolMatic MDC-65	MDC-065	4.11	
CoolMatic MDC-90	MDC-090	4.11	
CoolMatic MDC-110		4.11	
	MDC-110	4.11	
Accessories for compressor refrigerators		(11 / / 0/	00
nstallation frames, ventilation panels	-	4.11 / 4.24	82 -
Electronic accessories for cooling appliances			
CoolPower M 50U, voltage monitor	M-50U-12	3.17	
CoolPower 804 K, voltage converter	804K-2412	3.17	
CoolPower EPS 817, mains adapter for thermoelectric coolers	EPS-817U	3.17	
CoolPower EPS 100, mains adapter for compressor refrigerators	EPS-100W	3.17	
CoolPower MPS 35, mains adapter for compressor refrigerators	MPS-35	3.17	




Description	Ref. No.	PG	Page
Mobile climate solutions			
Roof air conditioners			
Dometic CA1000	9100100003	2.08	103
Dometic B 1100S	9100100004	2.10	105
Dometic B 1500S	9100100005	2.10	105
Dometic B1600PLUS	9100100007	2.10	108
Dometic B2200	9100100009	2.10	108
Dometic B 2600	9102900102	2.10	109
Dometic B 3200 [roof air conditioner + air diffuser unit]	9108555544 + 9108556585	2.10	111
Accessories for roof air conditioners			
DC kits 1-3	-	2.08	99, 103, 109
Under-bench air conditioners			
Dometic HB2500	9100100010	2.10	113
Accessories for under-bench air conditioners			
DC kit, accessories for air diffuser unit	_	2.08/2.10	113



Description	Ref. No.	PG	Page
Mobile energy systems			
Dometic TEC 29	9102900007	3.39	121
Dometic TEC 29LPG	9102900179	3.39	121
Dometic TEC 30EV	9102900033	3.39	123
Dometic TEC 40D	9102900036	3.39	123
Dometic T 2500H	9102900005	3.39	125
Dometic T 4000H	9102900006	3.39	125
Accessories for generators			
Tanks, hoses, battery charging regulators	-	3.39	121 – 125
Mobile energy supply			
PowerPack MPS 500	PS-500-12	3.20	127
Pottony care			
Battery care PerfectPottery PP 12	MDD 100 12	2.20	100
PerfectBattery BR12	MBR-100-12 MBCC-100	3.28 3.28	128 129
PerfectBattery BC 100	IVIDGG-100	3.28	129
Charging converters			
PerfectCharge DC08, 8 A, 12 volts » 12 volts	DC1212-08	3.16	131
PerfectCharge DC 08, 20 A, 12 volts » 12 volts	DC1212-20	3.16	131
PerfectCharge DC 40, 40 A, 12 volts » 12 volts	DC1212-40	3.16	131
IU0U automatic chargers			
PerfectCharge IU 152A, 15 A, 12 volts	2222500001 9102500		136
PerfectCharge IU 252A, 25 A, 12 volts	2222500002 9102500		136
PerfectCharge IU 154A, 15 A, 24 volts	2222500003 9102500		136
PerfectCharge IU 452A, 45 A, 12 volts	2222500004 9102500		137
PerfectCharge IU 254A, 25 A, 24 volts	2222500005 9102500		137
PerfectCharge IU 802A, 80 A, 12 volts	2222500006 9102500		137
PerfectCharge IU404A, 40 A, 24 volts	2222500007 9102500		137
Accessories for WAECO PerfectCharge	222200007 3102000	017 0.10	107
Remote control, temperature sensor	-	3.16	137
IU0U chargers			
PerfectCharge IU 812, 8 A, 12 volts	808-012/1	3.16	138
IU/IU0U automatic chargers PerfectCharge IU6, 6 A	MBC-IU6	3.16	139
PerfectCharge IU8, 8 A	MBC-IU8	3.16	139
PerfectCharge IU 12, 12 A	MBC-IU12	3.16	139
Sine wave inverters	Pof No. I	K	
SinePower MSP 702, 700 watts, 12 volts	Ref. No. U MSP700-012 9102600		144
SinePower MSP704, 700 watts, 24 volts	MSP700-024 9102600		144
SinePower MSP 1012, 1000 watts, 12 volts	MSP1000-012 9102600		144
SinePower MSP 1024, 1000 watts, 24 volts	MSP1000-024 9102600		144
SinePower MSP 1512, 1500 watts, 12 volts	MSP1500-012 9102600		144
SinePower MSP 1524, 1500 watts, 24 volts	MSP1500-024 9102600		144
SinePower MSP 2012, 2000 watts, 12 volts	MSP2000-012 9102600		145
SinePower MSP 2024, 2000 watts, 12 volts	MSP2000-024 9102600		145
	MSP2500-012 9102600		145
SinePower MSPZ51Z, Z500 Walts, 1Z Volls	MSP2500-024 9102600		145
SinePower MSP2512, 2500 watts, 12 volts SinePower MSP2524, 2500 watts, 24 volts	MOI 2000 024 9102000		143
SinePower MSP 2524, 2500 watts, 24 volts	MSP160-012 0102600	U.UU	147
SinePower MSP 2524, 2500 watts, 24 volts SinePower MSP 162, 150 watts, 12 volts	MSP160-012 9102600 MSP160-024 9102600		1.47
SinePower MSP 2524, 2500 watts, 24 volts SinePower MSP 162, 150 watts, 12 volts SinePower MSP 164, 150 watts, 24 volts	MSP160-024 9102600	013 3.30	
SinePower MSP 2524, 2500 watts, 24 volts SinePower MSP 162, 150 watts, 12 volts SinePower MSP 164, 150 watts, 24 volts SinePower MSP 352, 350 watts, 12 volts	MSP160-024 9102600 MSP350-012 9102600	013 3.30 018 3.30	147
SinePower MSP 2524, 2500 watts, 24 volts SinePower MSP 162, 150 watts, 12 volts	MSP160-024 9102600	013 3.30 018 3.30	147 147 147



Description	Ref. No.		PG	Page
Mobile energy systems				
Inverters		UK		
PerfectPower PP 152, 150 watts, 12 volts	PP152	PP152/UK	3.18	148
PerfectPower PP154, 150 watts, 24 volts	PP154	PP154/UK	3.18	148
PerfectPower PP402, 350 watts, 12 volts	PP402	PP402/UK	3.18	148
PerfectPower PP404, 350 watts, 24 volts	PP404	PP404/UK	3.18	148
PerfectPower PP 602, 550 watts, 12 volts	PP602	PP602/UK	3.18	148
PerfectPower PP 604, 550 watts, 24 volts	PP604	PP604/UK	3.18	148
PerfectPower PP1002, 1000 watts, 12 volts	PP1002	9102600003	3.18	149
PerfectPower PP1004, 1000 watts, 24 volts	PP1004	9102600004	3.18	149
PerfectPower PP 2002, 2000 watts, 12 volts	PP2002	9102600005	3.18	149
PerfectPower PP 2004, 2000 watts, 24 volts	PP2004	9102600006	3.18	149
Accessories for inverters				
DC connection cables, remote control	_	3.18	3/3.30	149
Smart inverters				
PocketPower SI 102	2222600001		3.29	151
PocketPower TSI 102	2222600002		3.29	151
Voltage converters				
PerfectPower DCDC 10, 10 A, 12 volts » 24 volts	DC1224-10		3.18	153
PerfectPower DCDC 20, 20 A, 12 volts » 24 volts	DC1224-20		3.18	153
PerfectPower DCDC10, 10 A, 24 volts » 24 volts	DC2424-10		3.18	153
PerfectPower DCDC 20, 20 A, 24 volts » 12 volts	DC2412-20		3.18	153
PerfectPower DCDC40, 40 A, 24 volts » 12 volts	DC2412-40		3.18	153



Description	Ref. No.	PG	Pag
Mobile comfort solutions			
PerfectView RVS 550 (camera: silver)	9101900009	3.19	16
PerfectView RVS 550W (camera: white)	9101900025	3.19	16
PerfectView RVS750 (camera: silver)	9101900022	3.19	16
PerfectView RVS750W (camera: white)	9101900011	3.19	16
PerfectView RVS 580	9101900020	3.19	10
PerfectView RVS780	9101900024	3.19	10
PerfectView RVS 590	9101900021	3.19	10
PerfectView RVS790	9101900016	3.19	16
MagicWatch MWE 850RV	2221500001	3.07	16
Cameras for navigation systems			
WAECO PerfectView CAM 50NAV, silver	9102000022	3.19	10
WAECO PerfectView CAM 50NAV, white	9102000043	3.19	1
WAECO PerfectView CAM 80 NAV	9102000023	3.19	1
WAECO PerfectView CAM 33NAV	9102000034	3.19	1
Cruise control			
MagicSpeed MS 900 for Fiat Ducato, Peugeot Boxer and Citroën Jumper	MS-901	3.06	1
MagicSpeed MS 900 for Opel Movano / Vivaro, Renault Master/Traffic and Nissan Primastar/Interstar	MS-902	3.06	1
Control lever	MS-BE6	3.06	1
Control element	MS-BE5	3.06	1
MagicSpeed MS 880	MS-880	3.06	1
Control lever	MS-BE4	3.06	1
IR remote control	MS-IR2	3.06	1
Control element	MS-BE3	3.06	1
Signal amplifier	MS-SV	3.06	1
Cable sets for MagicSpeed MS880	vehicle-specific	3.06	1
Dometic LIGHT L23RM	9106500023	3.35	1
Dometic LIGHT L26RM	9106500026	3.35	1
Dometic LIGHT L20RM	9106500020	3.35	1
Dometic LIGHT L21TM	9106500021	3.35	1
Dometic LIGHT L22TM	9106500022	3.35	1
Dometic LIGHT L19TM	9106500019	3.35	1
Dometic LIGHT L24TM	9106500024	3.35	1
Dometic LIGHT L25TM	9106500025	3.35	1
Dometic LIGHT H10S	9106500014	3.35	1
Dometic LIGHT L27TM	9106500027	3.35	1
Dometic LIGHT L22TM	9106500028	3.35	1
Dometic LIGHT L30TM	9106500030	3.35	1
Dometic LIGHT L301M	9106500031	3.35	1
Dometic LIGHT L29TM	9106500029	3.35	1
Dometic LIGHT L37TM	9106500037	3.35	1
Accessories for lights	010000000/	3.33	
· · · · · · · · · · · · · · · · · · ·		3.35	1
Dometic LIGHT spare lamps		3.30	







Description	Ref. No.	PG	Page
Mobile comfort solutions			
Dometic AirQuad, 23 – 42 mm	9104100319	3.42	185
Dometic AirQuad, 43 – 60 mm	9104100320	3.42	185
Dometic SEITZ Heki 1	9104100112	3.42	187
Dometic SEITZ Heki 2	9104100235	3.42	187
Dometic SEITZ Heki 2 deluxe	9104100240	3.42	187
Dometic SEITZ Heki 3 plus	9104100292	3.42	187
Dometic SEITZ Heki 4 plus	9104100294	3.42	187
Assembly set for Dometic SEITZ Heki 2 – 4, WS 32–39 mm	9104100245	3.42	187
Assembly set for Dometic SEITZ Heki 2 – 4, WS 39–46 mm	9104100246	3.42	187
Assembly set for Dometic SEITZ Heki 2 – 4, WS 46–53 mm	9104100247	3.42	187
Assembly set for Dometic SEITZ Heki 2 – 4, WS 53–60 mm	9104100248	3.42	187
Dometic SEITZ Midi Heki, lever model, with forced ventilation	9104100253	3.42	189
Dometic SEITZ Midi Heki, lever model, without forced ventilation	9104100254	3.42	189
Dometic SEITZ Midi Heki, crank model, with forced ventilation	9104100255	3.42	189
Dometic SEITZ Midi Heki, crank model, without forced ventilation	9104100256	3.42	189
Dometic SEITZ Midi Heki, electric model, with forced ventilation	9104100257	3.42	189
Dometic SEITZ Midi Heki, electric model, without forced ventilation	9104100258	3.42	189
Dometic SEITZ Midi Heki plus, without forced ventilation, 25 – 42 mm	9104100249	3.42	189
Dometic SEITZ Midi Heki plus, without forced ventilation, 43 – 60 mm	9104100250	3.42	189
Dometic SEITZ Midi Heki plus, with forced ventilation, 25 – 42 mm	9104100251	3.42	189
Dometic SEITZ Midi Heki plus, with forced ventilation, 43 – 60 mm	9104100252	3.42	189
Dometic SEITZ Mini Heki S, 23 – 42 mm	9104100289	3.42	189
Dometic SEITZ Mini Heki S, 43 – 60 mm	9104100290	3.42	189
Assembly set Dometic SEITZ Midi Heki, 25 – 29 mm	9104100261	3.42	189
Assembly set Dometic SEITZ Midi Heki, 30 – 34 mm	9104100262	3.42	189
Assembly set Dometic SEITZ Midi Heki, 35 – 42 mm	9104100263	3.42	189
Assembly set Dometic SEITZ Midi Heki, 43 – 52 mm	9104100264	3.42	189
Assembly set Dometic SEITZ Midi Heki, 53 – 60 mm	9104100265	3.42	189
Dometic SEITZ S4 window, hinged and sliding windows	-	3.42	191
Accessories for windows			
Inner frames, spoilers, fly screen frames	-	3.42	187, 189
Dometic SEITZ blackout systems for driver cabins	_	3.42	192
Dometic SEITZ front windscreen roller blinds	_	3.42	192
Dometic SEITZ Mini-double cassette roller blind	_	3.42	193
Dometic SEITZ roof roller blind 1302	_	3.42	193
Dometic SEITZ combination cassette roller blind 38	_	3.42	194
Dometic SEITZ Rastrollo 2000 blind	_	3.42	195
Dometic SEITZ spring roller blind	-	3.42	196
Dometic SEITZ fluoress for stable doors		2.42	107
Dometic SEITZ fly screen for stable doors	<del>-</del>	3.42	197
Dometic SEITZ safety net	-	3.42	197
Dometic SEITZ clothes drier	9104100230	3.42	198
Dometic SEITZ acrylic glass polish, special polishing cloth and cleaning agent	<del>-</del>	3.42	198
Dometic SEITZ SK 4 service hatches	-	3.42	199
Dometic SEITZ SK 5 service hatches		3.42	199
TIME STATE OF THE			





Description	Ref. No.	PG	Page
Mobile comfort solutions			
Dometic CV 2004	9103500002	3.31	201
PowerVac PV 100	PV-100	3.31	202
Accessories for CV 2004			
5 vacuum cleaner bags	9103500005	3.31	201
MagicSafe MSG 150	MSG-150-N	3.08	203
SAFE 281C	9106600001	3.34	205
SAFE 361C	9106600002	3.34	205
SAFE MD 281C	9106600003	3.34	205
SAFE MD 361C	9106600004	3.34	205
Accessories for safes			
Fixing kits, door knobs		3.34	205





Mobile kitchen solutions			
Dometic CRAMER Classic 1, 50 MB	9103300043	3.37	210
Dometic CRAMER Classic 1, 30 MB	9103300055	3.37	210
Dometic CRAMER Classic 2, 50 MB	9103300009	3.37	211
Dometic CRAMER Classic 2, 30 MB	9103300026	3.37	211
Dometic CRAMER Trekki, 50 MB	9103300000	3.37	211
Dometic CRAMER Trekki, 30 MB	9103300006	3.37	211
Accessories for portable grills			
Hoses, side shelves for grill, grill racks, grill motors	-	3.37	211
Dometic ORIGO 1500	9103303880	3.33	212
Dometic ORIGO 3000	9103303882	3.33	212
Accessories for alcohol stoves – free-standing models			
Cutting boards, fuel tank, flame spreader, rubber gasket	-	3.32	212
Dometic ORIGO 5100	9103303920	3.32	213
Fuel tank	9103303994	3.32	213
SMEV F0211GT	9102300005	3.38	214
SMEV F0311GT	9102300001	3.38	214
Dometic CRAMER CBCG	9103300491	3.37	215
Dometic CRAMER CMBOA	9103300500	3.37	215



Description	Ref. No.	PG	Page
Mobile kitchen solutions			
Built-in hobs with glass lid			
SMEV PI8023GL	9102302154	3.38	216
SMEV PI8423GL	9102302155	3.38	216
Dometic CRAMER CE99-ZF460-I-G	9103300436	3.37	217
Dometic CRAMER CE99-DF-I-G	9103300402	3.37	217
Dometic CRAMER CE-08-DF	9103300502	3.37	217
Built-in hobs			
SMEV PI8621RP	9102300033	3.38	218
SMEV PI909	9102300038	3.38	218
SMEV PI913	9102300039	3.38	218
Dometic CRAMER CE88 ZF EK2000 NIRO	9103300439	3.37	219
Dometic CRAMER CE94 DF EK2000 NIRO	9103300441	3.37	219
Dometic CRAMER CE88 VF EK2000-I	9103300437	3.37	219
Built-in hob/sink combinations with glass lid			
3	040000005	2.20	000
SMEV M09222R	9102300025	3.38	220
SMEV M09222L SMEV M08322R	9102300024	3.38	220 220
Dometic CRAMER CE00-MINI/BO-HI/27-I-G	9102300020 9103300461	3.38 3.37	220
Dometic CRAMER KOMBI 840x436-DF-HI/21-I-2G	9102300482	3.37	221
Built-in hob/sink combinations			
SMEV M0911L	9102300044	3.38	222
SMEV MO917R	9102300046	3.38	222
SMEV MO917L	9102300045	3.38	222
SMEV MO921R	9102300047	3.38	222
SMEV MO921L	9102300048	3.38	222
SMEV MO927R	9102300050	3.38	222
SMEV MO927L	9102300049	3.38	222
Dometic CRAMER CM EK2000-I	9103300450	3.37	223
Built-in sinks with glass lid			
SMEV VA7306FP	9102300030	3.38	224
SMEV VA8005	9102300027	3.38	224
SMEV VA8006	9102300028	3.38	224
Dometic CRAMER CE99 B410L-I-G	9103300433	3.37	225
Dometic CRAMER CE99 B-HI/27-I-G	9103300424	3.37	225
Dometic CRAMER CE99 BTK600/HI/27-I-G	9103300427	3.37	225






Description	Ref. No.	PG	Page
Mobile kitchen solutions			
SMEV VA928	9102300051	3.38	226
SMEV VA910	9102300056	3.38	226
SMEV VA930	9102300052	3.38	226
SMEV VA936	9102300054	3.38	226
SMEV VA945	9102300055	3.38	226
Dometic CRAMER CE02 B325-I	9103300470	3.37	227
Dometic CRAMER CE09	9103300478	3.37	227
Dometic CRAMER CE88-B-I	9103300418	3.37	227
Dometic CRAMER CE88 BTK550-I BVO/98	9103300413	3.37	227
Dometic CRAMER waste bin with glass lid	9103300435	3.37	227
Tap AC 539, plastic, colour: chrome	9102300076	3.38	228
Tap AC 539, plastic, colour: chrome  Tap AC 537, brass, colour: chrome	9102300076	3.38	228
	9102300077		228
Siphon, angled waste fitting, Ø 25 mm, AC 530		3.38	
Siphon, straight waste fitting, Ø 25 mm, AC 535	9102300083	3.38	228
Siphon, angled waste fitting, Ø 20 mm, AC 540	9102300084	3.38	228
Siphon, straight waste fitting, Ø 20 mm, AC 545	9102300085	3.38	228
Siphon, double waste fitting, Ø 25 mm, AC 557	9102300086	3.38	228
Cutting board, round, AC 570	9102300071	3.38	229
Cutting board, square, AC 571	9102300072	3.38	229
Drainer grid 1, AC 701	9102300073	3.38	229
Drainer grid 2, AC 702	9102300074	3.38	229
Grill pan, AC 700	9102300075	3.38	229
Dometic CK 150	9107300000	3.36	230
Dometic CK 400	9107300001	3.36	230
Dometic GY 11	9107300003	3.36	230
Dometic GY 20	9107300004	3.36	230
Dometic CK 2000	9107300002	3.36	231
Accessories for air circulation cooker hood			
Active carbon filter	9107300007	3.36	231
Dometic DW 2440S	9102300080	3.40	233
Dometic DW 2440W	9102300081	3.40	233
Dometic DW 2410	9103500001	3.40	233
	MOV 750 40 %	244	005
PerfectKitchen MCK750, 12 volts PerfectKitchen MCK750, 24 volts	MCK-750-12/N MCK-750-24/N	3.14 3.14	335 335
	MC-9 121 V/N	2.12	227
ParfactCoffoo MC09, 12 volta	MC-8-12LX/N	3.13	237
PerfectCoffee MC08, 12 volts		0.40	207
PerfectCoffee MC 08, 12 volts PerfectCoffee MC 08, 24 volts PerfectCoffee MC 01, 12 volts	MC-8-24LX/N MC-01-12	3.13 3.13	237 237



Description	Ref. No.	PG	Page
Mobile sanitation solutions			
Cassette toilets			
Dometic CTS 3110	9107100038	7.01	245
Dometic CTW 3110	9107100037	7.01	245
Accessories for cassette toilets			
Spare cassette	9107100039	7.01	245
Portable toilets			
Dometic 972, white/beige	9108557678	7.01	247
Dometic 972, white/grey	9108557679	7.01	247
Dometic 976, white/beige	9108557680	7.01	247
Dometic 976, white/grey	9108557681	7.01	247
Accessories for portable toilets			
Spare tanks, fixing kit	-	7.01	247
Sanitation fluids, toilet paper			
Dometic SpecialCare, 1.5 l	9107200032	7.03	249
Dometic PowerCare, 1.5 l	9107200025	7.03	249
Dometic PowerCare Tabs, 16 pieces	9107200046	7.03	249
Dometic ExtraCare, 1.5 l	9107200018	7.03	249
Dometic QualityCare, 0.473 l	9107200004	7.03	251
Dometic TankCare, 0.475 l	9107200039	7.03	251
Dometic ComfortCare	9107200053	7.03	251





### Fax order form

Simply copy the form - fill it in - and fax it back to us.

Address Sender details/stamp

# Fancy more...? New products. New catalogues.





"More Comfort on Board"

The new Dometic WAECO specialist marine catalogue. Tailor-made comfort solutions for yachts and boats – refrigeration, air conditioning, electronics, power supply, sanitation, lighting and galley equipment.



"On the Road again!"

The tried and tested Dometic WAECO range of accessories for trucks and vans. Air conditioning, refrigeration and kitchen equipment, reversing video systems, comfort solutions and electronics.



☐ "More Driving Pleasure"

Safety and comfort accessories for cars. From parking aids to cruise controls and battery care products. Plus a wide choice of car coolers.

You can order our catalogues on the internet at www.dometic-waeco.com

# What else can we do for you?

Our friendly Dometic WAECO team are always glad to help.

You are interested in our products, but still have some questions you'd like to ask? Or perhaps you need advice on a product you've just bought? Get in touch with us! After all, fun and convenience for mobile people is our philosophy. Buying one of our products is just the start. Our aim is to delight you with a whole range of mobile technology in future, too.

You'd like to find out more? Just order the comprehensive catalogues.

## Your contact to Dometic WAECO:

# www.dometic-waeco.com info@dometic-waeco.com

Always a good link: the Dometic WAECO website. That's where you will find the complete Dometic WAECO range. You'll get a clear view of the products along with detailed information. Plus interesting news about our company and the latest special offers. And of course you can order all our catalogues online.















Dometic GROUP is a customer-driven, world-leading provider of leisure products for the RV, automotive, truck and marine markets. We supply the industry and aftermarket with a complete range of air conditioners, refrigerators, awnings, cookers, sanitation systems, lighting, mobile power equipment, comfort and safety solutions, windows, doors and other equipment that make life more comfortable away from home.

Dometic GROUP supplies a wide range of workshop equipment for service and maintenance of built-in air conditioners.

Dometic GROUP also provides specially designed refrigerators for hotel rooms, offices, wine storage and transport and storage of medical products.

Our products are sold in almost 100 countries and are produced mainly in wholly-owned production facilities around the world.



















#### Dometic WAECO International GmbH

Hollefeldstraße 63 D-48282 Emsdetten Phone +49 2572 8790 Fax +49 2572 879313

Mail info@dometic-waeco.com Net www.dometic-waeco.com

#### **UK** Dometic UK Ltd.

Dometic House, The Brewery, Blandford St. Mary Dorset DT11 9LS Phone +44 844 626 0133

Fax +44 844 626 0143 Mail sales@dometic.co.uk

#### **Europe**

#### A Dometic Austria GmbH

Neudorferstrasse 108 A-2353 Guntramsdorf Phone +43 2236 908070 Fax +43 2236 90807060 Mail info@waeco.at

#### ©H Dometic Switzerland AG

Riedackerstrasse 7a CH-8153 Rümlang Phone +41 44 8187171 Fax +41 44 8187191 Mail info@dometic.ch

#### **DK** Dometic Denmark A/S

Nordensvej 15, Taulov DK-7000 Fredericia Phone +45 75585966 Fax +45 75586307 Mail info@waeco.dk

#### **E** Dometic Spain S.L.

Avda. Sierra del Guadarrama, 16 E-28691 Villanueva de la Cañada Madrid

Phone +34 902 111 042 Fax +34 900 100 245 Mail info@dometic.es

#### F Dometic S.N.C.

ZA du Pré de la Dame Jeanne B.P. 5 F-60128 Plailly Phone +33 3 44633500 Fax +33 3 44633518

Mail vehiculesdeloisirs@dometic.fr

#### FIN Dometic Finland OY

Mestarintie 4 FIN-01730 Vantaa Phone +358 20 7413220 Fax +358 9 7593700 Mail info@dometic.fi

#### Dometic Italy S.p.A.

Via Virgilio, 3 I-47122 Forlì (FC) Phone +39 0543 754901 Fax +39 0543 754982 Mail info@dometicwta.com

#### N Dometic Norway AS

Skolmar 24 N-3232 Sandefjord Phone +47 33428450 Fax +47 33428459 Mail firmapost@waeco.no

#### **NL** Dometic Benelux B.V.

Ecustraat 3 NL-4879 NP Etten-Leur Phone +31 76 5029000 Fax +31 76 5029090 Mail info@dometic.nl

#### S Dometic Scandinavia AB

Gustaf Melins gata 7 S-421 31 Västra Frölunda Phone +46 31 7341100 Fax +46 31 7341101 Mail info@waeco.se

#### **UK** Dometic UK Ltd.

Dometic House, The Brewery, Blandford St. Mary Dorset DT11 9LS Phone +44 844 626 0133 Fax +44 844 626 0143 Mail sales@dometic.co.uk

Your dealer:





