



Pin clamp with vanishing hook



L T E	4	Т	2	1	0	1 0) _ _
1	2	3	4	5	6	7	8

1 Series 2 Size 3 Model

LTE = Pin clamp with vanishing hook

4

 $\mathbf{0} = No$

1 = With pin

T = Refer to enclosed technical drawings

4 Pin diameter 5 Pin 6 Working height

2 = Ø 20 mm

 $3 = \emptyset 25 \text{ mm}$

 $4 = \emptyset 30 \text{ mm}$

 $5 = \emptyset 35 \text{ mm}$

 $6 = \emptyset 40 \text{ mm}$

Different diameters upon request

Torking heigh

0 = Standard

7 Control module

8 Progressive numbering

10 = 1 connector - standard software

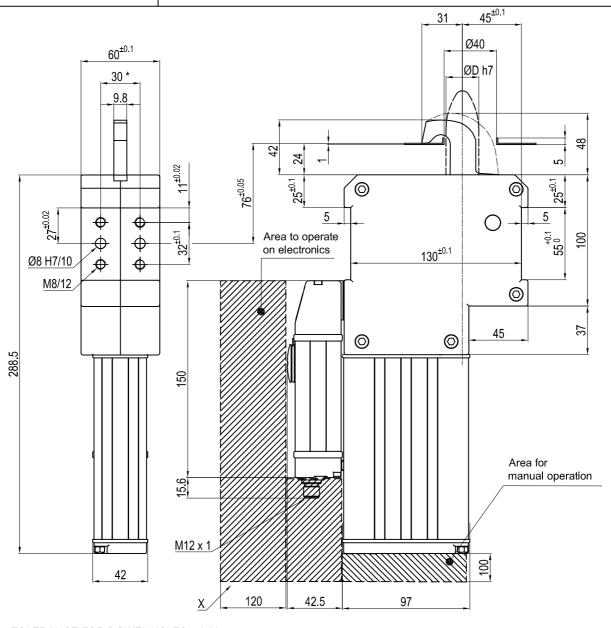
20 = 2 connectors - standard software

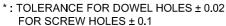
Progressive numbers for special products assigned by

Sales Dept.

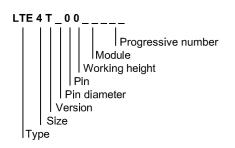


ELECTRIC UNDERBODY CLAMP LTE4T _ 0 0 _ _ _ **SERIES**





Ordering code

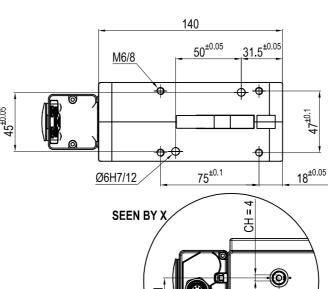


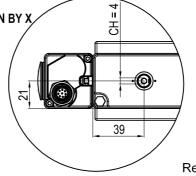
20 25 30 35 40

Temperature range: 5° ÷ 40° C Class protection: IP 65

Size	ze Clamping Force	
4	350daN	4.1 Kg.

Subject to technical modifications without notice





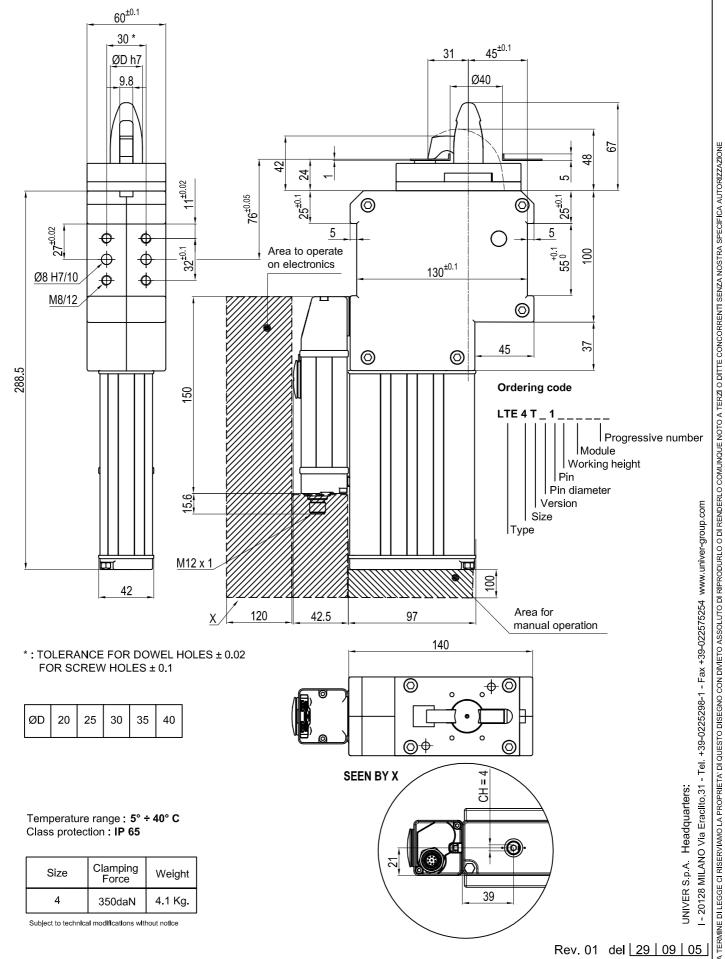
Rev. 01 del 29 09 05

UNIVER S.p.A. Headquarters:

A TERMINE DI LEGGE CI RISERVIAMO LA PROPRIETA' DI QUESTO DISEGNO CON DIVIETO ASSOLUTO DI RIPRODURLO O DI RENDERLO COMUNQUE NOTO A TERZI O DITTE CONCORRENTI SENZA NOSTRA SPECIFICA AUTORIZZAZIONE



ELECTRIC UNDERBODY CLAMP **SERIES** LTE4T _ 1 _ _ _ _

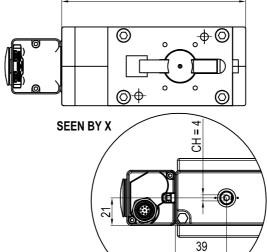


ØD 25 35 20 30 40

Temperature range: 5° ÷ 40° C Class protection: IP 65

Size	Clamping Force	Weight	
4	350daN	4.1 Kg.	

Subject to technical modifications without notice



UNIVER S.p.A. Headquarters:

Rev. 01 del 29 09 05