UV POINT SOURCE





bluepoint LED

with Process FLOW Control

Highlights

- Extremely long service life
- LED power output separately adjustable
- Entry of complete program sequences
- Low temperature load
- Intelligent power control

Advantages

- Reduction of maintenance costs
- Clean room capable
- Processing of temperaturesensitive materials

bluepoint LED has been developed for all applications requiring a **most intensive UV irradiation**. Thanks to its high intensity and the possibility to program complete process sequences, e.g. exposure series with different intensities and holding times, it is possible to realise **shortest cycle and machine throughput times** especially in fully automated production lines.

The typical **service life of a LED is longer than 10,000 hours***. The LEDs can be switched on and off as often as necessary. They do not require a heating or cooling phase. The emitted wavelengths are 365/385/400 nm +/- 10 nm. It is thus possible to adapt the intensity to any application in question.

Up to four LED heads can be connected to the operating unit whereby the diodes can emit **different wavelengths**. Each LED can be **activated separately**. bluepoint recognises autonomously the type of LED and automatically adapts the parameters.





Applications

bluepoint spot sources are appropriate for various applications like:

- Bonding, fixing or encapsulating of components in the electronic, optical or medical sector
- Fluorescence stimulation for materials testing and picture processing
- High-intensive UV irradiation in the chemical, biological and pharmaceutical sector
- UV-irradiation for different applications in a clean room

Lamp activation

The irradiation time can be adjusted for each LED head separately in range between 0.1 and 999.9 seconds. The alternative is a continuous operation. With a very long non-stop irradiation, an additional passive cooling of the heads may be necessary.

The electric lamp power output can also be adjusted between 15% and 100% in 1%-steps (depending on the LED head). The unit registers the LED operating hours as well as the unit's operating hours.

Due to the application bluepoint LED offers different modes of power control. In the standard power-mode a value between 10% and 100% is forced, according to which the LED capacity gets adjusted. The ConstPower mode allows an almost constant optical output. In this mode the intensity of irradiation is kept constant over a broad temperature range. For a short time irradiation with longer pauses between separate irradiation cycles the optical output can be maximised in the PeakPower mode.

Interfaces

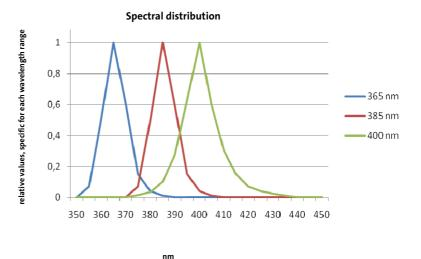
bluepoint LED has the following interfaces:

- PLC inputs: 4x LED on, start "Process FLOW Control" (PFC), inquiry input for PFC, start calibration through PLC
- PLC outputs: 4x status LED (LED on, LED off, LED error, LED warning), 1x status unit (unit on, unit error, PFC is running, ...)
- Dry contact with selectable function (cf. PLC outputs)
- RS 232 interface for programming the operating parameters, for operating the unit with PLC or PC, for transferring program sequences or for downloading the update of the operating software
- Foot switch
- Release safety circuit
- Signal "Radiation on"
- Safety code in order to protect the unit against unauthorised use

Process Flow Control

With bluepoint LED, **complete process sequences can be programmed**. They can be entered through the control system or by transferring a text file compiled on PC. The following sequences can be programmed:

- Exposure series with different intensities
- Activation of external handling components
- Holding times
- Conditional commanding depending on extern control signals



Further features

All parameter settings can be filed in six memory locations and reloaded when needed. The language for the menu texts can be selected between German, English, French or Italian.


Technical data bluepoint LED

Typical LED service	> 10,000 hours*						
life							
Max. UVA intensity	Upto						
	9,500 mW/cm ² **						
Adjustment range	0.1 – 999.9 sec						
oftimer	or continuous op.						
Wavelengths	365, 385, 400 nm						
Power supply	90 V – 264 V,						
	47 Hz – 63 Hz						
Max. input current	1.5 A						
Power input	120 W						
Dimensions	146 x 236 x 151						
(H x W x D)	mm						
Weight	approx. 3 kg						

* depending on operating conditions and ambient

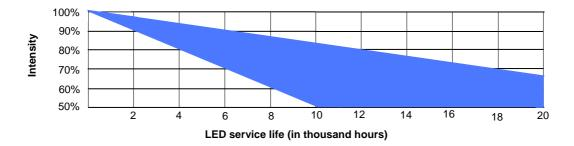
** measured with Hönle UV meter with LED sensor

temperature



Model of a LED head

Typical UV intensity development



Advantages of the LED technology

LEDs **do not emit IR radiation**. Thanks to the inferior temperature load of the substrate, even **temperature-sensitive materials** can be irradiated. The **different spectra** available guarantee a safe and fast curing. As LEDs do not require a heating phase, LED heads can be switched on and off without any problems: **they are immediately ready for operation**. Moreover, the following features characterise bluepoint LED:

- Large and clear display with all relevant information
- Intelligent power control (for each LED head separately)
- Temperature compensation of the LED
- Entry of complete program sequences



Dr. Hönle AG • UV Technology • Lochhamer Schlag 1 • D- 82166 Gräfelfing/München Phone: +49 (0)89/8 56 08-0 • Fax: +49 (0)89/8 56 08-148 • E-Mail: uv@hoenle.de Internet: www.hoenle.de

Operating parameters depend on production characteristics and may differ from the foregoing information. We reserve the right to modify technical data.



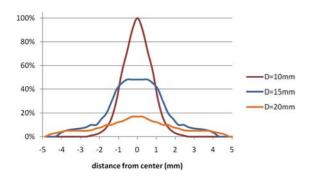
Certified ISO 9001

honle group

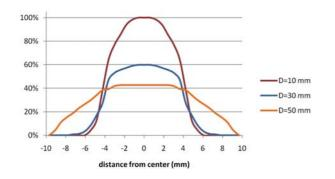


UV-LED lens types

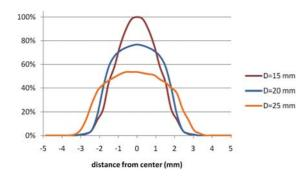
Hönle LED head H365/385 "Peak Optik"



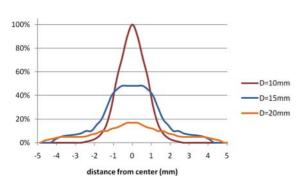
Hönle LED lens Type 5



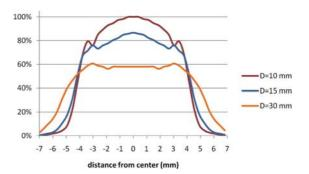
Hönle LED lens Type 3



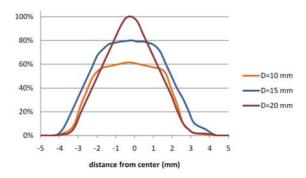
Hönle LED lens Type 1



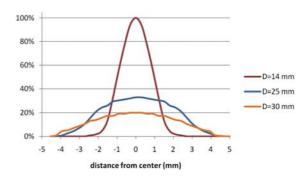
Hönle LED head H 365/385 "Flat Optik"



Hönle LED lens Type 4



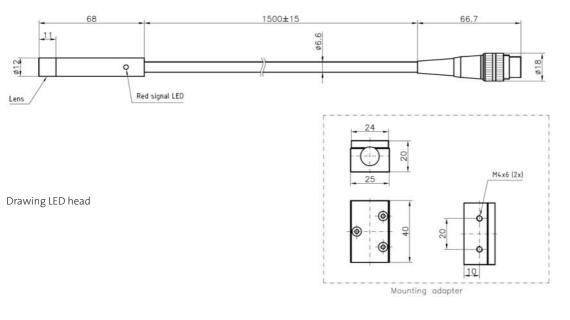
Hönle LED lens Type 2





honle group





	LED Head LED Head H 365/385 H 365/385 "Peak Optik" "Flat Optik"		LED Hea	ED Head		LED		LED		LED		LED		LED	
			H 365/385		Lens Type 5		Lens Type 4		Lens Type 3		Lens Type 2		Lens Type 1		
Wavelength [nm]	365	385	365	385	365	385	365	385	365	385	365	385	365	385	
Peak intensity * [mW/cm2]	9000	9500	600	650	480	520	2000	2150	3300	3500	4500	4800	6100	6600	
Fokus-distance [mm]	1	.0	15		30		15		15		14		10		
Fokus-Diameter [mm]	1	1	10		9		4		3		2		2		

* measured at focus-distance with a Hönle UV meter and LED sensor

More Hönle LED-Units







Dr. Hönle AG UV Technology, Lochhamer Schlag 1, 82166 Gräfelfing/München, Germany Phone: +49 89 85608-0, Fax: +49 89 85608-148. **www.hoenle.de**

Operating parameters depend on production characteristics and may differ from the foregoing information. We reserve the right to modify technical data. © Copyright Dr. Hönle AG. Updated 10/09.